Education, Youth and Leisure Services

London Borough of Hillingdon

Section 52 Budget Statement

School Budgets 2006/07 and 2007/08



London Borough of Hillingdon

Section 52 Budget Statement

2006/07 & 2007/08

Contents

Section	Title	Page
2006/07		
SBST	School Budget Summary Table	2
Table 1	LEA-level information - Local Schools Budget	3
Table 1 (CEL)	Central Expenditure Limit Annex	7
Table 1 (YS)	Youth Service Annex	8
Table 2	School level information funding by type of factor	9
Table 3a	More detailed school level funding (nursery	23
T-11-0	primary and secondary)	40
Table 3b	More detailed school level funding (special)	43
Table 4	Analysis of factors in the formulae	47
2007/08		
Table 1	LEA-level information - Local Schools Budget	56
Table 1 (CEL)	Central Expenditure Limit Annex	58
Table 2	School level information funding by type of factor	59
Table 3a	More detailed school level funding (nursery	71
	primary and secondary)	
Table 3b	More detailed school level funding (special)	91
Table 4	Analysis of factors in the formulae	95

Any enquiries about this document should be addressed to:

David Tully, Assistant Director: Education, Youth and Leisure, 4E.01 Civic Centre, Uxbridge, Middlesex, UB8 1UW

Tel: 01895 250 076 Fax: 01895 250 831

Email: <u>Dtully@hillingdon.gov.uk</u>

Schools Budget Summary Table

Year	2006-07	Local Authority Name	Hillingdon	LEA No.	312	Email Address	bsoo@hillingdon.gov.uk
Contact	Bradley Soo	TEL.	01895 277 725	Version No.	2	Completion Date	03/04/06

This table provides an account of the main sources of funding available to LEAs to support for their Schools Budget, including any additional funding provided by the authority.

	2005-06 DSG Baseline (Actuals)	2006-07	2007-08
	(a)	(b)	(c)
1 Dedicated Schools Grant - LEA's estimate of pupil numbers (from 2006-07)	38,031	37,971	38,157
2 Dedicated Schools Grant - Guaranteed Funding of Per Pupil (from 2006-07)	3,674	3,919	4,179
3 Estimated Dedicated Schools Grant (from 2006-07)	139,719,711	148,797,277	159,465,734
4 School Standards Grant		4,886,703	5,258,902
5 School Development Grant		8,858,743	9,563,769
6 Other Standards Fund Grants		3,040,251	1,936,088
7 LSC funding		18,019,445	18,208,839
8 LEA additional contribution		0	0
9 Total funding supporting the Schools Budget (lines 3 to 8)		183,602,419	194,433,332

Table 1 - LEA level information

Year		Local Authority Name	Hillingdon	LEA No.	312	Email Address	ALekshmanan@hillingdon.gov.uk
Contact	Ajith Lekshmanan / Bradley Soo	TEL.	01895 277 725	Version No.	2	Completion Date	28/04/2006

	Nursery	Primary	Secondary	Special	Gross	Income	Net
1 Schools Budget	(a)	(b)	(c)	(d)	(e)	(f)	(g)
Schools Budget							
1.0.1 Individual Schools Budget	294,600	73,206,043	73,453,093	7,646,395	154,600,131		154,600,131
1.0.2 School Standards Grant - Maintained Schools	15,633	2,678,865	1,972,492	205,761	4,872,751	4,872,751	0
1.0.3 School Standards Grant - Pupil Referral Units	0	1,163	12,789	0	13,952	13,952	0
1.0.4 <u>School Development Grant</u>	3,262	3,322,135	5,067,733	189,268	8,582,398	8,582,398	0
1.0.5 Other Standards Fund Allocation - Devolved	3,274	626,296	430,819	15,512	1,075,901	1,075,901	0
1.0.6 <u>Devolved School Meals Grant</u>	1,084	80,879	33,711	6,650	122,324	122,324	0
1.0.7 <u>Targeted School Meals Grant - Devolved</u>	0	0	0	0	0	0	0
1.0.8 Threshold and Performance Pay (Devolved)	0	0	0	0	0	0	0
1.1.1 Support for schools in financial difficulty	0	0	0	0	0	0	0
1.1.2 School-specific contingencies 1.1.3 14 - 16 More Practical Learning Options	0	0	0	0	0	0	0
1.1.3 14 - 16 More Practical Learning Options			0	0	0	0	0
1.2.1 Provision for pupils with SEN, with and without statements	1,518	288,301	391,846	416,427	1,098,092	0	1,098,092
1.2.2 Provision for pupils with SEN, with and without statements, not included in line	1,010						
1.2.1	0	364,384	183,046	4,443	551,873	0	551,873
1.2.3 Support for inclusion	0	0	0	0	0	0	0
1.2.4 Fees for pupils at independent special schools & abroad	0	0	0	4,554,389	4,554,389	0	4,554,389
1.2.5 Fees to independent schools for pupils without statements of SEN	0	0	0	0	0	0	0
1.2.6 SEN transport	0	0	0	0	0	0	0
1.2.7 Contribution to combined budgets	0	0	0	0	0	0	0
1.2.8 Inter-authority recoupment	0	238,540	159,030	885,250	1,282,820	522,240	760,580
4048 484 1113							1
1.3.1 Pupil Referral Units	0	231,511	175,771	4,693	411,975	12,360	399,615
1.3.2 <u>Behaviour Support Services</u> 1.3.3 <u>Education out of school</u>	0	208,133	158,022	4,219	370,374	84,000	286,374
1.3.4 Private/voluntary/independent fees for education of children under 5	0	307,809	233,699	6,240	547,748	247,460	300,288
1.5.4 Private/voluntary/independent lees for education of children under 5	4,393,585			ļ.	4,393,585	835,480	3,558,105
1.4.1 School Meals - nursery, primary and special schools	0	0		0	0	o	0
1.4.2 Free School Meals - eliqibility	0	0	0	0	0	0	0
1.4.3 Milk	0	0	-	0	0	0	0
1.4.4 School Kitchens - repair and maintenance	0	0		0	0	0	0
1.5.1 Insurance	0	0	0	0	0	0	0
1.5.2 Museum Services	0	0	0	0	0	0	0

3

SECTION 52 EDUCATION BUDGET STATEMENT Table 1 - LEA level information Local Lekshmanan@hillingdon.gov.uk 2006-07 Hillingdon LEA No. 312 Email Address Year Authority Name 28/04/2006 Contact Ajith Lekshmanan / Bradley Soo TEL. 01895 277 725 Version No. Completion Date Nursery Primary Secondary Special Gross Income Net (a) (b) (c) (d) (e) (a) 1.5.3 Library Services - nursery, primary and special schools 156,455 4,150 160,605 160,605 1.5.4 School admissions 255 102,117 77,724 2,075 182,171 182,171 1.5.5 Licences/subscriptions 70 28,028 21,332 50,000 570 50,000 1.5.6 Miscellaneous (not more than 0.1% total net SB) 399 160.198 121.931 3.256 285.784 140.000 145.784 1.5.7 Servicing of schools forums 2,803 2,133 57 5,000 5,000 1.5.8 Staff costs - supply cover (not sickness) 3,651 448 179,641 136,730 320.470 320.470 1.5.9 Supply cover - long term sickness 874 350,439 266,729 7,122 625,164 571,240 53,924 1.5.10 Termination of Employment Costs 0 0 1.6.1 School Development Grant - Non-Devolved 153,317 119,912 3,116 276,345 276,345 1.6.2 Other Standards Fund Allocation - Non-Devolved 928,330 746,662 7,734 1,682,726 1,682,726 1.6.3 Non-Standards Fund specific grant 3,756,797 413,187 314,497 8,386 4,492,867 4.492.867 1.6.4 Targeted School Meals Grant - Non-Devolved 0 88,380 69,123 1,797 159,300 159,300 1.6.5 Performance Reward Grant 1.7.1 Capital Expenditure from Revenue (CERA) (Schools) 37,651 2,526,243 1,858,377 199,931 4,622,202 4,462,402 159,800 1.7.2 Prudential borrowing costs 1.8.1 TOTAL SCHOOLS BUDGET 8,509,457 86,643,197 86,007,201 14,181,092 195,340,947 28,524,216 166,816,731 2 LEA BUDGET STRATEGIC MANAGEMENT 2.0.1 Statutory / regulatory duties 2,079,325 2,079,325 2.0.2 Premature retirement costs / redundancy costs 1,105,120 1,105,120 2.0.3 Existing early retirement costs (commitments entered into by 31/3/99) 0 2.0.4 Residual pension liability (eg FE, Careers Service, etc.) 0 2.0.5 Joint use arrangements 2.0.6 Insurance 0 2.0.7 Monitoring National Curriculum Assessment 2.0.8 Total Strategic Management 3.184.445 3.184.445 SPECIFIC GRANTS AND SPECIFIC FORMULA GRANTS 2.1.1 School Development Grant - non-devolved 385.366 385.366

2.1.2 Other Standards Fund - non-devolved

2.1.3 Non-Standards Fund specific grant

4 Table 1

1,058,700

3,921,580

1,372,475

3,956,150

313,775

34,570

Year	2006-07	Local Authority Name	Hillingdon		LEA No.	312	Email Address	i	ALekshmanan@hillingdon.gov.uk		
Contact	Ajith Lekshmanan / Bradley Soo	TEL.	01895 277 725		Version No.	2	Completion Da	ite	28/04/2006		
	2.1.4 Total Specific Grants			Nursery (a)	Primary (b)	Secondary (c)	Special (d)	Gross (e) 5,713,991	Income (f) 5,365,646	Net (g) 348,345	
	SPECIAL EDUCATION						L	-,,,,,,,,,	2,222,212	5 15,5 15	
	2.2.1 Educational Psychology Service						Г	903,336	111,580	791,756	
	2.2.2 SEN administration, assessment and c	o-ordination					F	856,287	117,880	731,730	
	2.2.3 LEA functions in relation to child protect						-	37,392	0	37,392	
	2.2.4 Therapies and other Health Related Se	ervices						33,000	0	33,000	
	2.2.5 Parent partnership, guidance and inform	mation_						232,350	124,490	107,860	
	2.2.6 Monitoring of SEN provision							0	0	0	
	2.2.7 Total Special Education							2,062,365	353,950	1,708,415	
	SCHOOL IMPROVEMENT						-				
	2.3.1 School improvement						Г	2,357,983	899,560	1,458,423	
	2.6.1 <u>Geneal Improvement</u>						L	2,337,963	699,300	1,436,423	
	ACCESS										
	2.4.1 Asset management							505,656	0	505,656	
	2.4.2 Supply of school places							66,950	0	66,950	
	2.4.3 Excluded pupils							135,970	31,050	104,920	
	2.4.4 Behaviour support Plans							0	0	0	
	2.4.5 Pupil support			120	47,854	36,422	974	85,370	0	85,370	
	2.4.6 Home to school transport: SEN transport			0		0	3,734,012	3,734,012	0	3,734,012	
	2.4.7 Home to school transport: other home to		ort expenditure	0	129,327	98,433	0	227,760	0	227,760	
	2.4.8 Home to college transport: SEN transport							78,000	0	78,000	
	2.4.9 Home to college transport: other home	to college trans	port expenditure					83,500	83,500	0	
	2.4.10 Education Welfare Service	aported)					-	501,329	30,810	470,519	
	2.4.11 <u>Music Service (not Standards Fund sup</u>2.4.12 Visual and Performing Arts (other than						-	798,920	383,390	415,530	
	2.4.13 Outdoor Education including Environme		Studios (not enorts)				-	0	0	0	
	2.4.14 Total Access	erital and riela c	otadies (not sports)				r	6,217,467	528,750	5,688,717	
	2.4.14 Total Access						L	0,217,407	526,750	5,000,717	
	2.5.1 Capital Expenditure from Revenue (CE	RA) (LEA Centr	al Functions)					0	0	0	
	2.6.1 Total LEA Central Functions						[19,536,251	7,147,906	12,388,345	
	YOUTH AND COMMUNITY										
	2.7.1 Youth Service							8,129,603	5,002,150	3,127,453	

5

SECTION 52 EDUCATION BUDGET STATEMENT

Table 1

Table 1 - LEA level information

SECTION 52 EDUCATION BUDGET STATEMENT Table 1 - LEA level information Local 2006-07 Hillingdon LEA No. 312 **Email Address** ALekshmanan@hillingdon.gov.uk Authority Year Name Contact Ajith Lekshmanan / Bradley Soo 28/04/2006 TEL. 01895 277 725 Version No. Completion Date Nursery Primary Secondary Special Gross Income Net (a) (b) (c) (d) (e) (a) 2.7.2 Adult and Community learning 2,676,959 2,546,530 130,429 2.7.3 Mandatory Awards 2.7.4 Student Support under new arrangements 244,457 87,930 156,527 2.7.5 Discretionary Awards 2.7.6 Capital Expenditure from Revenue (CERA) (Youth & Community) 2.7.7 Total Youth and Community 11,051,019 7,636,610 3,414,409 2.8.1 TOTAL LEA BUDGET 30.587.270 14.784.516 15.802.754 **3 TOTAL EDUCATION REVENUE EXPENDITURE** 225.928.217 43.308.732 182,619,485 4 CAPITAL EXPENDITURE (excl. CERA) 0 0 MEMORANDUM ITEMS 5 Expenditure covered by LSC Grant - Include below the part of the expenditure recorded in individual lines of section 52 budget that is supported by the Learning and Skills Council. 5a.1 SIXTH FORM - Allocation from LSC for 16+ funding for secondary schools 16,085,654 16,085,654 16,085,654 (included in expenditure 1.0.1 column (c)) 5a.2 SIXTH FORM - Allocation from LSC for 16+ funding for special schools 532,725 532,725 532,725 (included in expenditure 1.0.1 column (d)) Sixth form element included at 1.2.1 above for pupils with and without Sixth form element included at 1.2.2 above for pupils with and without 5b.3 Sixth form element included at 1.2.4 above for pupils at independent special 1,061,677 schools and abroad 1,061,677 1,061,677 Sixth form element included at 1.2.5 above for pupils at independent schools (pupils without statements) 5c.1 LSC Threshold and Performance Pay Costs (included in expenditure at 1.0.1 339,389 339,389 339,389 columns c and d) 5c.2 LSC Threshold and Performance Pay Costs (included in expenditure at 1.0.8 columns c and d)

6

SECTION 52 EDUCATION BUDGET STATEMENT Annex to Table 1: Central Expenditure Limit Local Authority Hillingdon bsoo@hillingdon.gov.uk 2006-07 E-Mail Address: YEAR LEA No. 312 Name CONTACT Bradley Soo 01895 277 725 Completion Date: 28/04/06 TEL. Version No. **CENTRAL EXPENDITURE LIMIT** All LSC grant-funded expenditure to be excluded Calculation of adjustment to Central Expenditure 1.0 2005-06 adjusted Central Expenditure (or legal limit if lower) (A) 10,045,954 Increase in adjusted ISB 2005-06 to 2006-07 2.1 Adjusted ISB 2006-07 (B) 137,642,363 2.2 Adjusted ISB 2005-06 (C) 129,142,104 **Calculation of Central Expenditure Limit** 3.1 Value of $A \times (B/C)$ 10,707,188 3.2 Approved addition to limit 3.3 Approved higher limit (if applicable) 10,707,188 4.1 2006-07 Central Expenditure to which limit applies 10,704,642 5.1 Is the Limit breached? No

7 Table 1 (CEL)

Annex to Table 1: Youth Service

YEAR	2006-07	Local Authority Name	Hillingdon	LEA No.	312	E-Mail Address:	ntaylor@hillingdon.gov.uk
CONTACT	Nick Taylor	TEL.	01895 250 641	Version No.	2	Completion Date:	18/05/2006

YOUTH SERVICE (NET)	LEA Direct Spend	Contracted with Voluntary Organisations	Contracted with Other Organisations	Voluntary Organisations Grant Aid	TOTAL
Management					
Full Time	581,640	0	0		581,640
Part Time	0	0	0		0
Youth Workers					
Full Time	692,570	41,900	0		734,470
Part Time	340,460	0	0		340,460
Support Staff					
Full Time	419,096	0	0		419,096
Part Time	299,830	0	0		299,830
Staff Training	45,890	0	0		45,890
Non-Staff Costs	643,197	12,870	0		656,067
Total Running Costs (Table 1, Line 2.7.1, Net)	3,022,683	54,770	0	50,000	3,127,453
Capital (Table 1, Line 2.7.6, Net, Youth Service element)	0	0	0	0	0
YOUTH SERVICE TOTAL	3,022,683	54,770	0	50,000	3,127,453

8 Table 1 (YS)

Table 2 - School level information

Year	2006-07	Local Authority Name	Hillingdon	LEA No.	312	Email Address	bsoo@hillingdon.gov.uk
Contact	Bradley Soo	TEL.	01895277725	Version No.	2	Completion Date	31/03/2006

	Nursery / Primary / Secondar	ry schools	(3) Total age- weighted funding	(4) Total Additional Pupil Led Funding	(5) Total LSC Funding	(6) Total Special Educational Needs (pupil	(7) Social Deprivation	(8) Total Special non statemented (non pupii-led) Educational Needs	(9) Total Site- specific factors	(10) Total School- specific factors	(11) Total budget adjustments	(12) Minimum funding guarantee	(13) TO	TAL BUDGET S	HARE
	(1) School name	(2) DfES number	£	£	£	£	£	£	£	£	£	£	£	(13a) January 2006 Pupil Count (FTE registered pupils)	(14) £ per pupil
	Nursery Schools														
	McMillan Nursery School	1000	0	175,471		13,730	0	0	0	105,399	0	0	294,600	66	4,464
	,						-			,			, , , , , , , , , ,		, -
	(25) Total/average Nursery Sch	<u>nools</u>	0	175,471		13,730	0	0	0	105,399	0	0	294,600	66	4,464
			·	***								<u> </u>			
	Primary Schools														
	Belmore Primary School	2000	1,129,058	119,859		130,333	74,189	0	0	198,675	0	0	1,652,114	530	3,117
	Bourne Primary School	2003	455,956	39,880		37,618	0	0	0	169,707	0	0	703,161	215	3,271
<u> </u>	Breakspear Junior School	2004	788,624	0		54,647	0	0	0	154,343	0	0	997,614	350	2,850
	Colham Manor Primary School	2010	1,032,015	118,699		125,264	58,880	0	0	182,606	0	0	1,517,464	493	3,078
	Coteford Junior School	2011	597,101	0		265,483	29,067	0	0	204,641	0	0	1,096,292	265	4,137
	Coteford Infant School	2012	365,999	97,129		196,232	12,044	0	0	192,975	0	0	864,380	193	4,479
	Deanesfield Primary School	2016	1,067,947	136,068		313,642	589	0	0	226,576	0	5,147	1,749,969	514	3,405
	Field End Junior School	2018	838,194	0		44,873	12,365	0	0	169,365	0	0	1,064,797	372	2,862
	Field End Infant School	2019	589,671	173,972		38,976	10,598	0	0	177,191	0	0	990,407	314	3,154
	Glebe Primary School	2020	572,758	73,803		186,292	5,143	0	0	174,415	0	0	1,012,410	271	3,736
	Harefield Junior School	2023	497,959	0		77,129	24,730	0	0	147,031	0	21,550	768,399	221	3,477
	Harefield Infant School	2024	381,022	103,306		39,221	15,898	0	0	167,329	0	0	706,776	199	3,552
	Harlyn Primary School	2025	813,866	87,096		65,725	0	0	0	170,523	0	0	1,137,210	382	2,977
	Harmondsworth Primary School	2026	440,890	53,173		40,507	7,066	0	7,857	171,729	0	11,316	732,539	213	3,439
	Heathrow Primary School	2029	645,836	86,156		46,768	0	0	0	165,000	0	0	943,760	303	3,115
	Lady Bankes Junior School	2032	673,710	0		48,493	5,888	0	0	161,626	0	0	889,716	299	2,976
ļ	Lady Bankes Infant School	2033	507,607	148,421		36,733	4,122	0	0	190,574	0	0	887,457	263	3,374
	Longmead Primary School	2034	373,636	39,880		59,452	57,978	0	0	208,785	0	0	739,731	179	4,133
	Minet Junior School	2036	941,842	0		74,330	91,436	0	0	192,326	0	5,208	1,305,142	418	3,122

Table 2 - School level information

Year	2006-07	Local Authority Name	Hillingdon	LEA No.	312	Email Address	bsoo@hillingdon.gov.uk
Contact	Bradley Soo	TEL.	01895277725	Version No.	2	Completion Date	31/03/2006

Nursery / Primary / Secondary schools		(3) Total age- weighted funding	(4) Total Additional Pupil Led Funding	(5) Total LSC Funding	(6) Total Special Educational Needs (pupil	(7) Social Deprivation	(8) Total Special non statemented (non pupil-led) Educational Needs	(9) Total Site- specific factors	(10) Total School- specific factors	(11) Total budget adjustments	(12) Minimum funding guarantee	(13) TC	ITAL BUDGET S	HARE
(1) School name	(2) DfES number	£	£	£	£	£	£	£	£	£	£	£	(13a) January 2006 Pupil Count (FTE registered pupils)	(14) £ per pupil
Minet Nursery and Infant School	2037	761,907	165,696		70,445	101,668	0	0	209,286	0	0	1,309,002	388	3,374
Newnham Junior School	2038	642,165	0		55.886	0	0	0	· ·	0	0	900.431	285	3,159
Newnham Infant and Nursery	2000	042,100	Ü		00,000	0			202,000		Ŭ	000,401	200	0,100
School	2039	612,565	97,129		21,781	3,428	0	0	161,473	0	15,823	912,199	299	3,051
Ryefield Primary School	2048	899,987	103,306		89,884	34,739	0	0	196,917	0	0	1,324,833	430	3,081
West Drayton Primary School	2051	886,740	83,835		133,137	56,637	0	0	182,260	0	72,289	1,414,899	419	3,377
Whitehall Junior School	2052	743,559	0		65,133	31,371	0	0	161,341	0	0	1,001,405	330	3,035
Whiteheath Junior School	2054	734,547	0		68,318	4,122	0	0	159,118	0	10,648	976,753	326	2,996
William Byrd School	2055	924,727	93,053		89,304	30,618	0	25,498	187,349	0	0	1,350,549	440	3,069
Yeading Junior School	2059	1,052,249	0		84,820	68,092	0	0	192,524	0	0	1,397,686	467	2,993
Yeading Infant and Nursery School	2060	833,277	163,595		55,578	41,805	0	0	192,753	0	0	1,287,008	419	3,072
Hermitage Primary School	2061	479,308	39,880		40,072	0	0	0	168,693	0	0	727,952	225	3,235
Brookside Primary School	2062	780,501	109,482		110,312	67,928	0	0	203,006	0	0	1,271,231	377	3,372
Highfield Primary School	2063	465,310	53,173		56,193	23,231	0	0	159,097	0	0	757,004	224	3,379
Rabbsfarm Primary School	2064	653,304	99,449		115,593	32,011	0	0	153,543	0	21,605	1,075,504	312	3,447
Warrender Primary School	2065	474,779	53,173		23,726	0	0	0	159,019	0	0	710,696	228	3,117
Breakspear Infant and Nursery School	2068	605,054	110,422		31,727	0	0	0	158,656	0	0	905,859	301	3,009
Whitehall Infant School	2069	540,922	140,269		52,592	18,842	0	0	177,485	0	7,415	937,524	278	3,372
Whiteheath Infant and Nursery School	2074	598,774	123,715		54,137	0	0	0	178,087	0	13,725	968,439	303	3,196
Frithwood Primary School	2076	733,890	87,096		64,654	18,856	0	0	161,962	0	13,912	1,080,369	347	3,113
Cranford Park Primary School	2078	1,439,949	173,972		125,971	120,384	0	0	284,715	0	0	2,144,990	691	3,104
Ruislip Gardens Primary School	2080	716,798	113,683		37,217	33,621	0	0	184,352	0	28,107	1,113,777	349	3,191
Hillingdon Primary School	2081	946,758	70,542		129,077	22,911	0	0	193,166	0	7,507	1,369,962	440	3,114

Table 2 - School level information

Year	2006-07	Local Authority Name	Hillingdon	LEA No.	312	Email Address	bsoo@hillingdon.gov.uk
Contact	Bradley Soo	TEL.	01895277725	Version No.	2	Completion Date	31/03/2006

Nursery / Primary / Secondar	ry schools	(3) Total age- weighted funding	(4) Total Additional Pupil Led Funding	(5) Total LSC Funding	(6) Total Special Educational Needs (pupil	(7) Social Deprivation	(8) Total Special non statemented (non pupil-led) Educational Needs	(9) Total Site- specific factors	(10) Total School- specific factors	(11) Total budget adjustments	(12) Minimum funding guarantee	(13) TO	TAL BUDGET S	HARE
(1) School name	(2) DfES number	£	£	£	£	£	£	£	£	£	£	£	(13a) January 2006 Pupil Count (FTE registered pupils)	(14) £ per pupil
Wood End Park Community	0000	4 070 050	0.077		470 700	044.007	0		004.000	0	74.400	0.074.507	705	0.004
School Pinkwell Primary School	2082	1,679,259	8,277		176,796	211,207	0	0	,	0	74,100	2,374,597	735	3,231
Cherry Lane Primary School	2083 2084	1,508,251 819,803	131,992 101,330		314,240 99,775	111,037 84,318	0	0		0	1,145 9,265	2,320,614 1,316,711	705 395	3,292 3,333
Bishop Winnington-Ingram CofE	2004	619,603	101,330		99,775	04,310	0	0	202,220	U	9,205	1,310,711	395	3,333
Primary School	3300	836,033	80,919		56,901	0	0	0	158,323	0	0	1,132,176	392	2,888
Holy Trinity CofE Primary School	3302	467,882	53,173		44,019	0	0	0	146,697	0	0	711,771	225	3,163
St Matthew's CofE Primary School	3306	876,543	66,466		72,440	52,999	0	0	169,175	0	33,659	1,271,282	409	3,108
Dr Triplett's CofE Primary School	3307	942,683	83,835		95,275	0	0	0	183,119	0	5,790	1,310,704	443	2,959
St Swithun Wells RC Primary School	3400	478,989	53,173		14,273	0	0	0	157,544	0	0	703,979	230	3,061
Botwell House RC Primary School	3401	1,230,836	134,092		146,513	0	0	0	197,379	0	18,977	1,727,797	584	2,959
St Bernadette RC Primary School	3402	933,649	72,643		34,910	2,571	0	0	171,105	0	0	1,214,878	434	2,799
St Catherine RC Primary School	3403	438,523	53,173		33,140	0	0	0	165,325	0	0	690,160	212	3,255
St Mary's RC Primary School	3404	368,562	53,173		39,566	15,428	0	0	166,605	0	45,964	689,299	181	3,808
Sacred Heart RC Primary School	3405	954,109	106,346		39,044	0	0	0	227,026	0	0	1,326,525	458	2,896
Guru Nanak Sikh Primary School	3409	483,814	46,526		38,164	0	0	0	171,730	0	0	740,234	230	3,225
Cowley St Laurence CE Primary	0440	000 004	440.050		05 500	E 4 750	_	_	200 500	2	40.004	4 004 000	0.40	0.700
School	3410	696,064	119,859		85,508	54,759	0	0		0	19,931	1,264,690	340	3,720
Oak Farm Infant School	5200	609,879			90,983		0	0	,		0	1,007,456	313	3,219
Oak Farm Junior School	5201	806,649			107,348	5,299	0	0	,	0	52,000	1,076,566	358	3,007
Grange Park Junior School	5202	698,495	0		77,427	52,947	0	0	153,089	0	53,936	1,035,894	310	3,342

Table 2 - School level information

Year	2006-07	Local Authority Name	Hillingdon	LEA No.	312	Email Address	bsoo@hillingdon.gov.uk
Contact	Bradley Soo	TEL.	01895277725	Version No.	2	Completion Date	31/03/2006

Nursery / Primary / Seconda	ry schools	(3) Total age- weighted funding	(4) Total Additional Pupil Led Eunding	(5) Total LSC Funding	(6) Total Special Educational Needs (pupil	(7) Social Deprivation	(8) Total Special non statemented (non pupil-led) Educational Needs	(9) Total Site- specific factors	(10) Total School- specific factors	(11) Total budget, adjustments	(12) Minimum funding. guarantee	(13) TO	TAL BUDGET S	HARE
(1) School name	(2) DfES number	£	£	£	£	£	£	£	£	£	£	£	(13a) January 2006 Pupil Count (FTE registered pupils)	(14) £ per pupil
Grange Park Infant School	5203	557,673	116,599		137,929	46,038	0	0	146,948	9,112	11,682	1,025,981	280	3,664
Hillside Infant School	5204	387,849	106,346		28,977	3,749	0	0	154,192	0	0	681,114	207	3,290
Hillside Junior School	5205	522,745	0		30,681	2,944	0	0	144,008	0	12,762	713,140	232	3,074
Charville Primary School	5206	952,702	118,699		139,666	51,606	0	0	180,611	0	0	1,443,283	458	3,151
St Andrew's CofE Primary School	5208	467,951	39,880		50,925	1,714	0	0	156,880	0	0	717,351	220	3,261
Hayes Park School	5211	1,440,176	129,892		226,529	1,178	0	0	214,655	0	0	2,012,430	676	2,977
Middle Deemed Primary School		0	0		0			0	0	0		0	0	0
(26) Total/average Primary Sc	nools	48,399,880	4,972,313		5,638,304	1,818,051	0	33,355	11,813,564	9,112	521,463	73,206,043	22,899	3,197
Secondary Schools														
Ruislip Community High School														
Ruisiip Community High School	4023	0	0	0	14,913	979	0	0	1,129,057	0	0	1,144,950	0	0
Bishop Ramsey CofE Voluntary Aided Secondary School	4023 4600	2,844,433	0	1,388,630	14,913 60,076	979 5,883	0	0 169,776	1,129,057 340,125	0	182,305	1,144,950 4,991,228	1,227	4,068
Bishop Ramsey CofE Voluntary		2,844,433 1,100,762	0	0 1,388,630 364,518	·		, ,	0 169,776 0	, ,	J	0 182,305			Ü
Bishop Ramsey CofE Voluntary Aided Secondary School Guru Nanak Sikh Voluntary Aided	4600		0 0		60,076	5,883	, ,	,	340,125	0	0 182,305 0 146,042	4,991,228	1,227	4,068
Bishop Ramsey CofE Voluntary Aided Secondary School Guru Nanak Sikh Voluntary Aided Secondary School	4600 4654	1,100,762	0 0 0	364,518	60,076 32,864	5,883 1,376	0	0	340,125 378,443	0	0	4,991,228 1,877,962	1,227	4,068 4,378
Bishop Ramsey CofE Voluntary Aided Secondary School Guru Nanak Sikh Voluntary Aided Secondary School Bishopshalt School	4600 4654 5400	1,100,762 2,850,205	0 0 0 0 0	364,518 1,449,561	60,076 32,864 379,476	5,883 1,376 12,451	0	0	340,125 378,443 332,070	0	0 146,042	4,991,228 1,877,962 5,169,805	1,227 429 1,204	4,068 4,378 4,294
Bishop Ramsey CofE Voluntary Aided Secondary School Guru Nanak Sikh Voluntary Aided Secondary School Bishopshalt School Haydon School	4600 4654 5400 5401	1,100,762 2,850,205 4,291,152	0 0 0 0 0	364,518 1,449,561 2,857,634	60,076 32,864 379,476 188,533	5,883 1,376 12,451 6,090	0 0	0 0 0	340,125 378,443 332,070 442,321	0 0 0	0 146,042 514,678	4,991,228 1,877,962 5,169,805 8,300,408	1,227 429 1,204 1,923	4,068 4,378 4,294 4,316
Bishop Ramsey CofE Voluntary Aided Secondary School Guru Nanak Sikh Voluntary Aided Secondary School Bishopshalt School Haydon School Vyners School	4600 4654 5400 5401 5402	1,100,762 2,850,205 4,291,152 2,804,951	0 0 0	364,518 1,449,561 2,857,634 1,024,363	60,076 32,864 379,476 188,533 317,506	5,883 1,376 12,451 6,090 10,699	0 0 0 0	0 0 0	340,125 378,443 332,070 442,321 298,684	0 0 0	0 146,042 514,678 168,517	4,991,228 1,877,962 5,169,805 8,300,408 4,624,720	1,227 429 1,204 1,923 1,118	4,068 4,378 4,294 4,316 4,137
Bishop Ramsey CofE Voluntary Aided Secondary School Guru Nanak Sikh Voluntary Aided Secondary School Bishopshalt School Haydon School Vyners School Queensmead School Uxbridge High School Northwood School	4600 4654 5400 5401 5402 5403	1,100,762 2,850,205 4,291,152 2,804,951 3,099,247	0 0 0 0 0	364,518 1,449,561 2,857,634 1,024,363 936,310	60,076 32,864 379,476 188,533 317,506 173,144	5,883 1,376 12,451 6,090 10,699 14,601	0 0 0 0 0	0 0 0	340,125 378,443 332,070 442,321 298,684 345,936	0 0 0 0 0	0 146,042 514,678 168,517 130,074	4,991,228 1,877,962 5,169,805 8,300,408 4,624,720 4,699,312	1,227 429 1,204 1,923 1,118 1,186 1,116	4,068 4,378 4,294 4,316 4,137 3,962 4,021 4,176
Bishop Ramsey CofE Voluntary Aided Secondary School Guru Nanak Sikh Voluntary Aided Secondary School Bishopshalt School Haydon School Vyners School Queensmead School Uxbridge High School	4600 4654 5400 5401 5402 5403 5404	1,100,762 2,850,205 4,291,152 2,804,951 3,099,247 2,940,338	0 0 0	364,518 1,449,561 2,857,634 1,024,363 936,310 818,334	60,076 32,864 379,476 188,533 317,506 173,144 197,689	5,883 1,376 12,451 6,090 10,699 14,601 103,497	0 0 0 0 0	0 0 0 0 0	340,125 378,443 332,070 442,321 298,684 345,936 354,108	0 0 0 0 0	0 146,042 514,678 168,517 130,074 73,321	4,991,228 1,877,962 5,169,805 8,300,408 4,624,720 4,699,312 4,487,286	1,227 429 1,204 1,923 1,118 1,186 1,116	4,068 4,378 4,294 4,316 4,137 3,962 4,021

Table 2 - School level information

Year	2006-07	Local Authority Name	Hillingdon	LEA No.	312	Email Address	bsoo@hillingdon.gov.uk
Contact	Bradley Soo	TEL.	01895277725	Version No.	2	Completion Date	31/03/2006

Nursery / Primary / Seconda	ry schools	(3) Total age- weighted funding	(4) Total Additional Pupil Led Funding	(5) Total LSC Funding	(6) Total Special Educational Needs (pupil	(7) Social Deprivation	(8) Total Special non statemented (non pupii-led) Educational Needs	(<u>9)</u> Total Site- specific factors	(10) Total School- specific factors	(11) Total budget adjustments	(12) Minimum funding guarantee	(13) TO	TAL BUDGET S	HARE
(1) School name	(2) DfES number	£	£	£	£	£	£	£	£	£	£	£	(13a) January 2006 Pupil Count (FTE registered pupils)	(14) £ per pupil
The Douay Martyrs Roman Catholic School	5408	3,571,357	0	1,260,379	163,446	16,884	0	84,888	363,102	0	308,645	5,768,700	1,393	4,141
Abbotsfield School	5409	1,747,048	0	, ,	90,940	25,744	0	04,000	230,524	0	0	2,368,729	611	3,877
Swakeleys School	5410	2,694,615	0	·	144,732	19,224	0	0	328,803	0	202,697	4,066,490	1,016	4,002
Harlington Community School	5411	3,414,180	0	762,769	416,797	108,896	0	0	356,245	0	203,876	5,262,762	1,283	4,102
Barnhill Community High School	5412	3,707,985	0	949,764	272,808	165,120	0	0	732,069	0	445,953	6,273,699	1,365	4,596
Middle Deemed Secondary Sc	hools	0	0	0	0			0	0	0		0	0	0
(07) Tetal/avanana Casandana														
(27) Total/average Secondary	<u>Schools</u>	43,217,480	0	16,085,654	3,675,816	721,427	0	254,663	6,653,695	0	2,619,652	73,228,389	17,096	4,283
Special schools	Schools	43,217,480 (3a) Total place-led funding	(4a) Total Pupil- led Funding	16,085,654	3,675,816	721,427 (7) Social Deprivation	0	254,663 (9) Total Site- specific factors	(10) Total School- specific factors	(11) Total budget adjustments	2,619,652 (12) Minimum funding guarantee		17,096	
	Schools (2) DfES. number	(3a) Total place-led	(4a) Total Pupil-	16,085,654	3,675,816	(7) <u>Social</u>	0	(9) Total Site-	(10) Total School- specific	(11) Total budget	(12) Minimum funding		'	

Table 2	2 -	School	level	information
---------	-----	--------	-------	-------------

Year	2006-07	Local Authority Name	Hillingdon	LEA No.	312	Email Address	bsoo@hillingdon.gov.uk
Contact	Bradley Soo	TEL.	01895277725	Version No.	2	Completion Date	31/03/2006

Nursery / Primary / Seconda	ry schools	(3) Total age- weighted funding	(4) Total Additional Pupil Led Funding	(5) Total LSC Funding	(6) Total Special Educational Needs (pupil	(7) Social Deprivation	(8) Total Special non statemented (non pupil-led) Educational Needs	(9) Total Site- specific factors	(10) Total School- specific factors	(11) Total budget adjustments	(12) Minimum funding guarantee	(13) TOTAL BUDGET SHAR		HARE
(1) School name	(2) DfES number	£	£	£	£	£	£	£	£	£	£	£	(13a) January 2006 Pupil Count (FTE registered pupils)	(14) £ per pupil
The Willows School	7002	518,362	8,067	•		0		0	147,432	0	0	673,861	38	17,733
Meadow High School	7004	1,611,628	45,618			0		0	202,409	0	0	1,859,655	182	10,218
Hedgewood School	7009	957,522	22,253			0		0	181,503	0	0	1,161,278	82	14,162
Moorcroft School	7010	1,134,271	33,449			0		12,752	191,076	0	0	1,371,548	68	20,170
Grangewood School	7012	1,351,117	34,735			0		0	267,339	0	0	1,653,191	81	20,410
(28) Total/average Special Sch	nools	6,293,538	159,420		[0		12,752	1,180,685	0	0	7,646,395	511	14,964
(29) Total All Schools		97,910,898	5,307,205	16,085,654	9,327,850	2,539,478	0	300,770	19,753,343	9,112	3,141,116	154,375,426	40,572	3,805

Memorandum items

(30) Academy Funding for SEN pupils that would normally be delegated

224,704

- (31) Academy Other Standards Fund
- (32) Academy Schools Development Grant
- (33) Unallocated Other Standards Fund
- (34) Unallocated Schools Development Grant

Table 2 - School level information

Year	2006-07	Local Authority Name	Hillingdon	LEA No.	312	Email Address	bsoo@hillingdon.gov.uk
Contact	Bradley Soo	TEL.	01895277725	Version No.	2	Completion Date	31/03/2006

Nursery / Primary / Seconda	Primary / Secondary schools (3) Total age- weighted funding		(4) Total Additional Pupil Led Funding	(5) Total LSC Funding	(6) Total Special Educational Needs (pupil	(7) Social Deprivation	(8) Total Special non statemented (non pupil-led) Educational Needs	(9) Total Site- specific factors	(10) Total School- specific factors	(11) Total budget adjustments	(12) Minimum funding guarantee	(13) TC	OTAL BUDGET SH	HARE
(1) School name	(2) DfES		£	£	£	£	£	£	£	£	£	£	(13a) January 2006 Pupil Count (FTE registered pupils)	(14) £ per pupil

(35) Unallocated Targeted School Meals

Grant

(36) Total Targeted School Meals Grant

(37) Total ISB

154,600,130

(38) Total Devolved Standards Fund

(39) Total Schools Development Grant

Year	2006-07	Local Authority Name
Contact	Bradley Soo	TEL.

							randum Items							
						Gra	nts					Other		
						(16b)			(19)	(20)				
	Nursery / Primary / Secondar		MFG VARIATION	(15) SCHOOL STANDARDS	(16a) SCHOOL DEVELOPMENT	OTHER STANDARDS FUND	(17) DEVOLVED SCHOOL	(18) TARGETED SCHOOL MEALS	THRESHOLD AND PERFORMANCE	SUPPORT FOR SCHOOLS IN FINANCIAL	(21) NOTIONAL	(22) LSC Pupils	(23) SCHOOL OPENING /	(24) DATE OPENING /
		1	APPLIED?	<u>GRANT</u>	GRANT	ALLOCATION	MEALS GRANT	GRANT	PAY	DIFFICULTY	SEN BUDGET	(Jan 2006)	CLOSING	CLOSING
	(1) School name	(2) DfES number		£	£	£	£	£	£	£	£	£	C OR O	dd mmm yy
<u> </u>	Nursery Schools	ı <u>i</u>		T.					T				Ī-	Ī
Place-Led	McMillan Nursery School	1000 No	o Variation Applied	15,633	3,262	3,274	1,084	0	0	0	13,730			
	(25) Total/average Nursery Sci	hools	[15,633	3,262	3,274	1,084	0	0	0	13,730]	
	Primary Schools													
	Belmore Primary School	2000 No	o Variation Applied	54,296	92,780	18,532	1,334	0	0	0	130,333			
	Bourne Primary School	2003 No	o Variation Applied	33,867	19,645	2,729		0	0	0	37,618			
	Breakspear Junior School		o Variation Applied	39,700	28,494	1,819		0	0	0	54,647			
	Colham Manor Primary School		o Variation Applied	50,893	84,638	10,103		0	0	0	125,264			
	Coteford Junior School	2011 No	o Variation Applied	33,552	55,904	4,109	1,203	0	0	0	306,310			
	Coteford Infant School		o Variation Applied	29,415	17,328	2,809		0	0	0	207,683			
	Deanesfield Primary School	2016 No	o Variation Applied	52,451	37,823	8,291	1,323	0	0	0	313,642			
	Field End Junior School		o Variation Applied	41,504	32,119	3,351	1,256	0	0	0	44,873			
	Field End Infant School	1	o Variation Applied	36,215	18,050	6,046		0	0	0	38,976			<u> </u>
	Glebe Primary School	2020 No	o Variation Applied	32,935	27,528	3,098		0	0	0	186,292			
	Harefield Junior School		o Variation Applied	31,625	58,523	1,585		0	0	0	77,129			
	Harefield Infant School		o Variation Applied	29,196	13,603	1,768		0	0	0	39,221			
	Harlyn Primary School	2025 No	o Variation Applied	41,299	27,366	6,627	1,255	0	0	0	65,725			
	Harmondsworth Primary School		o Variation Applied	34,031	22,194	2,072	1,176	0	0	0	40,507			
	Heathrow Primary School		o Variation Applied	35,641	23,705	3,789		0	Ů	- u	46,768			
	Lady Bankes Junior School		o Variation Applied	35,518	31,716	2,875		0	0		48,493			
	Lady Bankes Infant School		o Variation Applied	32,074	17,709	3,542		0	0		36,733			
	Longmead Primary School		o Variation Applied	25,473	100,120	6,919		0	0	0	59,452			
	Minet Junior School	2036 No	o Variation Applied	48,858	116,035	18,742	1,279	0	0	0	74,330			1

Year	2006-07	Local Authority Name
Contact	Bradley Soo	TEL.

							Memo	randum Items					
					Gra	nts	Wichio	idildaii itoliio			Other		
Nursery / Primary / Seconda	Nursery / Primary / Secondary schools MFG VARIATI APPLIED?		(15) SCHOOL STANDARDS GRANT	(16a) SCHOOL DEVELOPMENT GRANT	(16b) OTHER STANDARDS FUND ALLOCATION	(17) DEVOLVED SCHOOL MEALS GRANT	(18) TARGETED SCHOOL MEALS GRANT	(19) THRESHOLD AND PERFORMANCE PAY	(20) SUPPORT FOR SCHOOLS IN FINANCIAL DIFFICULTY	(21) NOTIONAL SEN BUDGET	(22) LSC Pupils (Jan 2006)	(23) SCHOOL OPENING / CLOSING	(24) DATE OPENING / CLOSING
(1) School name	(2) DfES number		£	£	£	£	£	£	£	£	£	C OR O	dd mmm yy
Minet Nursery and Infant School	2037	No Variation Applied	41,668	111,929	31,511	1,257	0	0	0	70,445			
Newnham Junior School	2038	No Variation Applied	37,645	27,907	2,888	1,213	0	0	0	55,886			
Newnham Infant and Nursery		''	,	·	·	•				,			
School	2039	No Variation Applied	40,519	16,188	6,157	1,220	0	0	0	21,781			
Ryefield Primary School	2048	No Variation Applied	47,372	38,678	7,120	1,279	0	0	0	89,884			
West Drayton Primary School	2051	No Variation Applied	49,499	197,779	16,129	1,280	0	0	0	133,137			
Whitehall Junior School	2052	No Variation Applied	38,060	37,687	10,082	1,235	0	0	0	65,133			
Whiteheath Junior School	2054	No Variation Applied	37,732	28,240	1,684	1,233	0	0	0	68,318			
William Byrd School	2055	No Variation Applied	47,344	75,388	16,786	1,285	0	0	0	89,304			
Yeading Junior School	2059	No Variation Applied	50,444	94,904	22,707	1,304	0	0	0	84,820			
Yeading Infant and Nursery School	2060	No Variation Applied	50,126	31,294	27,599	1,280	0	0	0	55,578			
Hermitage Primary School	2061	No Variation Applied	32,822	18,566	3,324	1,183	0	0	0	40,072			
Brookside Primary School	2062	No Variation Applied	41,053	72,336	17,586	1,253	0	0	0	110,312			
Highfield Primary School	2063	No Variation Applied	32,602	27,695	1,988	1,182	0	0	0	56,193			
Rabbsfarm Primary School	2064	No Variation Applied	36,502	64,991	8,043	1,226	0	0	0	115,593			
Warrender Primary School	2065	No Variation Applied	32,682	17,659	2,884	1,183	0	0	0	23,726			
Breakspear Infant and Nursery School	2068	No Variation Applied	35,436	15,786	4,032	1,219	0	0	0	31,727			
Whitehall Infant School	2069	No Variation Applied	33,140	18,186	10,296	1,205	0	0	0	52,592			
Whiteheath Infant and Nursery													
School		No Variation Applied	35,559	16,645	2,275	1,220	0		0	54,137			
Frithwood Primary School		No Variation Applied	39,044	28,228	9,720	1,241	0	0	0	64,654			
Cranford Park Primary School	2078	No Variation Applied	67,416	109,906	43,147	1,414	0	0	0	125,971			
Ruislip Gardens Primary School		No Variation Applied	38,839	28,128	6,923	1,240	0	0	0	37,217			
Hillingdon Primary School	2081	No Variation Applied	47,646	50,634	11,243	1,289	0	0	0	129,077			

Year	2006-07	Local Authority Name
Contact	Bradley Soo	TEL.

							Memoi	randum Items					
					Gra	nts					Other		
Nursery / Primary / Secondar	Nursery / Primary / Secondary schools MFG VARIATION APPLIED?		(15) SCHOOL STANDARDS GRANT	(16a) SCHOOL DEVELOPMENT GRANT	(16b) OTHER STANDARDS FUND ALLOCATION	(17) <u>DEVOLVED</u> <u>SCHOOL</u> <u>MEALS GRANT</u>	(18) TARGETED SCHOOL MEALS GRANT	(19) THRESHOLD AND PERFORMANCE PAY	(20) SUPPORT FOR SCHOOLS IN FINANCIAL DIFFICULTY	(21) NOTIONAL SEN BUDGET	(22) LSC Pupils (Jan 2006)	(23) SCHOOL OPENING / CLOSING	(24) DATE OPENING / CLOSING
(1) School name	(2) DfES number		£	£	£	£	£	£	£	£	£	C OR O	dd mmm yy
Wood End Park Community													
School		No Variation Applied	76,823	260,603	46,727	1,438	0		0	176,796			
Pinkwell Primary School		No Variation Applied	69,319	148,967	34,742	,	0		0	314,240			
Cherry Lane Primary School	2084	No Variation Applied	46,551	103,619	10,770	1,266	0	0	0	99,775			
Bishop Winnington-Ingram CofE Primary School	3300	No Variation Applied	45,562	25,631	4,284	1,263	0	0	0	56,901			
Holy Trinity CofE Primary School	3302	No Variation Applied	29,283	18,633	2,859	1,180	0	0	0	44,019			
St Matthew's CofE Primary School	3306	No Variation Applied	44,456	114,033	8,883	1,274	0	0	0	72,440			
Dr Triplett's CofE Primary School	3307	No Variation Applied	48,582	34,118	12,045	1,288	0	0	0	95,275			
St Swithun Wells RC Primary School	3400	No Variation Applied	32,487	17,058	1,330	1,185	0	0	0	14,273			
Botwell House RC Primary School	3401	No Variation Applied	58,437	40,230	12,322	1,359	0	0	0	146,513			
St Bernadette RC Primary School	3402	No Variation Applied	50,412	30,792	5,841	1,288	0	0	0	34,910			
St Catherine RC Primary School		No Variation Applied	33,632	16,858	6,493	1,174	0	0	0	33,140			
St Mary's RC Primary School	3404	No Variation Applied	25,842	20,164	3,344	1,161	0	0	0	39,566			
Sacred Heart RC Primary School	3405	No Variation Applied	48,187	32,868	3,588	1,297	0	0	0	39,044			
Guru Nanak Sikh Primary School	3409	No Variation Applied	33,526	20,057	6,036	1,176	0	0	0	38,164			
Cowley St Laurence CE Primary School	3410	No Variation Applied	39,405	96,574	4,982	1,237	0	0	0	85,508			
Oak Farm Infant School		No Variation Applied	35,436	16,872	5,336	1,219	0	0	0	90,983			
Oak Farm Junior School		No Variation Applied	40,356	34,000	3,989	1,249	0	0	0	107,348			
Grange Park Junior School		No Variation Applied	36,420	78,377	16,680	1,225	0	0	0	77,427			

Year	2006-07	Local Authority Name
Contact	Bradley Soo	TEL.

					Grai	nts					Other		
Nursery / Primary / Seconda	ry schools	MFG VARIATION APPLIED?	(15) SCHOOL STANDARDS GRANT	(16a) SCHOOL DEVELOPMENT GRANT	(16b) OTHER STANDARDS FUND ALLOCATION	(17) DEVOLVED SCHOOL MEALS GRANT	(18) TARGETED SCHOOL MEALS GRANT	(19) THRESHOLD AND PERFORMANCE PAY	(20) SUPPORT FOR SCHOOLS IN FINANCIAL DIFFICULTY	(21) NOTIONAL SEN BUDGET	(22) LSC Pupils (Jan 2006)	(23) SCHOOL OPENING / CLOSING	(24) DATE OPENING / CLOSING
(1) School name	(2) DfES number		£	£	£	£	£	£	£	£	£	C OR O	dd mmm yy
Grange Park Infant School	5203	No Variation Applied	36,058	49,112	20,209	1,210	0	0	0	137,929			
Hillside Infant School	5204	No Variation Applied	31,790	11,968	7,724	1,169	0	0	0	28,977			
Hillside Junior School	5205	No Variation Applied	33,122	23,400	6,096	1,186	0	0	0	30,681			
Charville Primary School	5206	No Variation Applied	48,351	75,960	14,171	1,298	0	0	0	139,666			
St Andrew's CofE Primary School	5208	No Variation Applied	33,400	20,119	1,209	1,180	0	0	0	50,925			
Hayes Park School	5211	No Variation Applied	69,735	78,091	13,706	1,408	0	0	0	226,529			
Middle Deemed Primary School	ols												
Middle Deemed Primary School		No Variation Applied											
Middle Deemed Primary School (26) Total/average Primary School		No Variation Applied	2,678,865	3,322,135	626,296	80,879	0	0	0	5,690,581]	
		No Variation Applied	2,678,865	3,322,135	626,296	80,879	0	0	0	5,690,581]	
(26) Total/average Primary Sci	nools	No Variation Applied No Variation Applied	2,678,865	3,322,135	626,296 2,593	,	0		0	5,690,581	0	0	01/09/2006
(26) Total/average Primary Schools	nools 4023			12,677	, ,	,			0	, ,	0 304	0	01/09/2006
(26) Total/average Primary Sci Secondary Schools Ruislip Community High School Bishop Ramsey CofE Voluntary Aided Secondary School Guru Nanak Sikh Voluntary Aided Secondary School	4023 4600	No Variation Applied	25,700	12,677	2,593	1,575	0		0 0	14,913	304	0	01/09/2006
(26) Total/average Primary Sci Secondary Schools Ruislip Community High School Bishop Ramsey CofE Voluntary Aided Secondary School Guru Nanak Sikh Voluntary Aided Secondary School Bishopshalt School	4023 4600 4654	No Variation Applied No Variation Applied	25,700 131,246	12,677	2,593 15,132 1,198 14,876	1,575 2,114 1,715 2,102	0	0	0 0	14,913 60,076	304 68 279	0	01/09/2006
(26) Total/average Primary Sci Secondary Schools Ruislip Community High School Bishop Ramsey CofE Voluntary Aided Secondary School Guru Nanak Sikh Voluntary Aided Secondary School Bishopshalt School Haydon School	4023 4600 4654 5400 5401	No Variation Applied	25,700 131,246 106,461 128,992 199,454	12,677 233,817 94,812 248,589 343,011	2,593 15,132 1,198 14,876 10,256	1,575 2,114 1,715 2,102 2,462	0	0	0 0 0 0	14,913 60,076 32,864 379,476 188,533	304 68 279 521	0	01/09/2006
(26) Total/average Primary Sci Secondary Schools Ruislip Community High School Bishop Ramsey CofE Voluntary Aided Secondary School Guru Nanak Sikh Voluntary Aided Secondary School Bishopshalt School Haydon School Vyners School	4023 4600 4654 5400 5401	No Variation Applied No Variation Applied No Variation Applied No Variation Applied	25,700 131,246 106,461 128,992	12,677 233,817 94,812 248,589	2,593 15,132 1,198 14,876	1,575 2,114 1,715 2,102	0 0	0 0 0 0 0	0 0 0 0 0 0	14,913 60,076 32,864 379,476	304 68 279 521 208	0	01/09/2006
(26) Total/average Primary Sci Secondary Schools Ruislip Community High School Bishop Ramsey CofE Voluntary Aided Secondary School Guru Nanak Sikh Voluntary Aided Secondary School Bishopshalt School Haydon School Vyners School Queensmead School	4023 4600 4654 5400 5401 5402 5403	No Variation Applied	25,700 131,246 106,461 128,992 199,454	12,677 233,817 94,812 248,589 343,011 213,409 224,010	2,593 15,132 1,198 14,876 10,256 8,680 17,399	1,575 2,114 1,715 2,102 2,462 2,059 2,093	0 0 0 0	0 0 0 0 0 0 0	0 0 0 0 0 0	14,913 60,076 32,864 379,476 188,533 317,506 173,144	304 68 279 521 208 181	0	01/09/2006
(26) Total/average Primary Sci Secondary Schools Ruislip Community High School Bishop Ramsey CofE Voluntary Aided Secondary School Guru Nanak Sikh Voluntary Aided Secondary School Bishopshalt School Haydon School Vyners School Queensmead School Uxbridge High School	4023 4600 4654 5400 5401 5402 5403	No Variation Applied	25,700 131,246 106,461 128,992 199,454 120,564 127,228 120,368	12,677 233,817 94,812 248,589 343,011 213,409 224,010 490,664	2,593 15,132 1,198 14,876 10,256 8,680 17,399 35,734	1,575 2,114 1,715 2,102 2,462 2,059 2,093 2,058	0 0 0 0 0	0 0 0 0 0	0 0 0 0 0 0 0	14,913 60,076 32,864 379,476 188,533 317,506 173,144 197,689	304 68 279 521 208 181 163	0	01/09/2006
(26) Total/average Primary Sci Secondary Schools Ruislip Community High School Bishop Ramsey CofE Voluntary Aided Secondary School Guru Nanak Sikh Voluntary Aided Secondary School Bishopshalt School Haydon School Vyners School Queensmead School Uxbridge High School Northwood School	4023 4600 4654 5400 5401 5402 5403 5404 5405	No Variation Applied No Variation Applied	25,700 131,246 106,461 128,992 199,454 120,564 127,228 120,368 128,698	12,677 233,817 94,812 248,589 343,011 213,409 224,010 490,664 212,767	2,593 15,132 1,198 14,876 10,256 8,680 17,399 35,734 19,471	1,575 2,114 1,715 2,102 2,462 2,059 2,093 2,058 2,101	0 0 0 0 0 0	0 0 0 0 0 0 0	0 0 0 0 0 0 0 0	14,913 60,076 32,864 379,476 188,533 317,506 173,144	304 68 279 521 208 181 163 263	0	01/09/2006
(26) Total/average Primary Sci Secondary Schools Ruislip Community High School Bishop Ramsey CofE Voluntary Aided Secondary School Guru Nanak Sikh Voluntary Aided Secondary School Bishopshalt School Haydon School Vyners School Queensmead School Uxbridge High School	4023 4600 4654 5400 5401 5402 5403 5404 5405 5406	No Variation Applied	25,700 131,246 106,461 128,992 199,454 120,564 127,228 120,368	12,677 233,817 94,812 248,589 343,011 213,409 224,010 490,664	2,593 15,132 1,198 14,876 10,256 8,680 17,399 35,734	1,575 2,114 1,715 2,102 2,462 2,059 2,093 2,058 2,101	0 0 0 0 0 0	0 0 0 0 0 0 0	0 0 0 0 0 0 0 0	14,913 60,076 32,864 379,476 188,533 317,506 173,144 197,689	304 68 279 521 208 181 163	0	01/09/2006

Table 2

Memorandum Items

Year	2006-07	Local Authority Name
Contact	Bradley Soo	TEL.

							Memo	randum Items					
					Gra	nts					Other		
Nursery / Primary / Seconda	ry schools	MFG VARIATION APPLIED?	(15) SCHOOL STANDARDS GRANT	(16a) SCHOOL DEVELOPMENT GRANT	(16b) OTHER STANDARDS FUND ALLOCATION	(17) DEVOLVED SCHOOL MEALS GRANT	(18) TARGETED SCHOOL MEALS GRANT	(19) THRESHOLD AND PERFORMANCE PAY	(20) SUPPORT FOR SCHOOLS IN FINANCIAL DIFFICULTY	(21) NOTIONAL SEN BUDGET	(22) LSC Pupils (Jan 2006)	(23) SCHOOL OPENING / CLOSING	(24) DATE OPENING CLOSING
(1) School name	(2) DfES number		£	£	£	£	£	£	£	£	£	C OR O	dd mmm yy
The Douay Martyrs Roman Catholic School	5408	No Variation Applied	147,514	321,889	37,331	2,197	0	0	0	163,446	237		
Abbotsfield School	5409	No Variation Applied	95,007	187,361	10,710	1,806	0	0	0	90,940	48		
Swakeleys School	5410	No Variation Applied	110,568	202,271	20,978	2,008	0	0	0	144,732	141		
Harlington Community School	5411	No Variation Applied	136,734	244,952	48,754	2,142	0	0	0	416,797	175		
Barnhill Community High School	5412	No Variation Applied	157,923	219,654	65,292	2,183	0	0	0	272,808	162		
Middle Deemed Secondary Sc	hools								<u> </u>				
		No Variation Applied											

(27) Total/average Secondary Schools

Special schools	
(1) School name	(2) DfES number
Chantry School	5950

1,972,492 4,874,801 419,775 32,623 0 0 0 0 3,675,818 3,081	4 070 400							
	1,972,492	4,874,801	419,775	32,623	0	0		3,081

	Memorandum Items												
		Gra	nts				Other						
(15) SCHOOL STANDARDS GRANT	(16a) SCHOOL DEVELOPMENT GRANT	(16b) OTHER STANDARDS FUND ALLOCATION	(17) <u>DEVOLVED</u> <u>SCHOOL</u> <u>MEALS GRANT</u>	(18) TARGETED SCHOOL MEALS GRANT	(19) THRESHOLD AND PERFORMANCE PAY	(20) SUPPORT FOR SCHOOLS IN FINANCIAL DIFFICULTY		(23) SCHOOL OPENING / CLOSING	(24) DATE OPENING / CLOSING				
£	£	£	£	£	£	£		C OR O	dd mm yy				
32,510	41,508	901	1,098	0	0	0							

Year	2006-07	Local Authority Name
Contact	Bradley Soo	TEL.

							Memo	randum Items					
					Gra	nts					Other		
Nursery / Primary / Seconda	ry schools	MFG VARIATION APPLIED?	(15) SCHOOL STANDARDS GRANT	(16a) SCHOOL DEVELOPMENT GRANT	(16b) OTHER STANDARDS FUND ALLOCATION	(17) <u>DEVOLVED</u> <u>SCHOOL</u> <u>MEALS GRANT</u>	(18) TARGETED SCHOOL MEALS GRANT	(19) THRESHOLD AND PERFORMANCE PAY	(20) SUPPORT FOR SCHOOLS IN FINANCIAL DIFFICULTY	(21) NOTIONAL SEN BUDGET	(22) LSC Pupils (Jan 2006)	(23) SCHOOL OPENING / CLOSING	(24) DATE OPENING / CLOSING
(1) School name (2) DfES number			£	£	£	£	£	£	£	£	£	C OR O	dd mmm yy
The Willows School	7002		30,378	20,462	851	1,085	0	0	0				
Meadow High School	7004		41,448	48,602	5,309	1,152	0	0	0				
Hedgewood School	7009		34,560	26,680	1,484	1,110	0	0	0				
Moorcroft School	7010		33,330	26,017	3,823	1,103	0	0	0				
Grangewood School	7012		33,535	25,998	3,144	1,104	0	0	0				
(28) Total/average Special Sch	nools		205,761	189,268	15,512	6,650	0	0	0	_			
(29) Total All Schools	9) Total All Schools		4,872,751	8,389,466	1,064,857	121,237	0	0	0	9,380,128	3,081]	

Memorandum items

(30) Academy Funding for SEN pupils that would normally be delegated

(31) Academy Other Standards Fund

(32) Academy Schools Development
Grant

(33) Unallocated Other Standards Fund

(34) Unallocated Schools Development
Grant

0

Year	2006-07	Local Authority Name
Contact	Bradley Soo	TEL.

							Memor	andum Items					
					Gra	nts					Other		
Nursery / Primary / Secondary schools		MFG VARIATION APPLIED?	(15) SCHOOL STANDARDS GRANT	(16a) SCHOOL DEVELOPMENT GRANT	(16b) OTHER STANDARDS FUND ALLOCATION	(17) DEVOLVED SCHOOL MEALS GRANT	(18) TARGETED SCHOOL MEALS GRANT	(19) THRESHOLD AND PERFORMANCE PAY	(20) SUPPORT FOR SCHOOLS IN FINANCIAL DIFFICULTY	(21) NOTIONAL SEN BUDGET	(22) LSC Pupils (Jan 2006)	(23) SCHOOL OPENING / CLOSING	(24) DATE OPENING / CLOSING
(1) School name	APPLIED?		£	£	£	£	£	£	£	£	£	C OR O	dd mmm yy
(35) Unallocated Targeted Sci Grant	hool Meals		!				0			!			
(36) Total Targeted School Me	eals Grant						0						

(37) Total ISB

(38) Total Devolved Standards Fund

1,075,901

(39) Total Schools Development Grant

8,582,398

SECTION !	52 EDUCA	TION BUDGET STATEME	NT							Tak	ole 3a - Sch	ool level in	formation			
Year		2006-07	Local Authority Name	Hillingdon			LEA No.	312	Email Addro	ess	bsoo@hillin	ngdon.gov.u	<u>k</u>			
Contact	Bradley So	0	TEL.	0189527772	25		Version No.	2	Completion	Date	31/03/2006					
														_		
		Table 3a		Pupils funde	ed by year/age	groups - ag	e-weighted fun	<u>iding</u>						,		
							Year 1	Year 2	Year 3	Year 4	Year 5	Year 6	Year 7	Year 8	Year 9	Year 10
		Nursery / Primary / Secondary schools Unit value Nursery (£ Unit value Primary (£		nursery 3 yr olds	nursery 4 yr olds	Reception	Key Sta	age 1		Key S	tage 2			Key Stage 3		Key
		Unit valu	ie Nursery (£)													
		Unit valu	ue Primary (£)			2412.59	2275.74	2275.74	2253.21	2253.21	2253.21	2253.21				
Place-Led or	Sorting	Unit value S	Secondary (£)										2886.11	2886.11	2886.11	3376.7
Pupil-Led Funding	column for Authorities own use	(1) School name	(2) DfES number	<u>Pupils</u>	<u>Pupils</u>	<u>Pupils</u>	<u>Pupils</u>	<u>Pupils</u>	<u>Pupils</u>	<u>Pupils</u>	<u>Pupils</u>	<u>Pupils</u>	<u>Pupils</u>	<u>Pupils</u>	<u>Pupils</u>	<u>Pupils</u>
	I	Nursery	1		1 .1											
Place-Led		McMillan Nursery School	1000	66	0											
		Nursery Total		66	0											
		Primary														
I		Belmore Primary School														
l.		Delinore i filitary School	2000	35		66	64	78	87	70	73	57				
i		Bourne Primary School	2000 2003	35 15		66 25	64	78 30		70 25	73 32	57 27				
		•					29		32							
		Bourne Primary School	2003	15		25	29	30	32 90	25	32	27				
		Bourne Primary School Breakspear Junior School	2003 2004	15 0		25 0	29 0	30 0	32 90	25 90	32 88	27 82				
		Bourne Primary School Breakspear Junior School Colham Manor Primary School	2003 2004 2010	15 0 40		25 0 54	29 0 55	30 0 65 0	32 90 76 59	25 90 65	32 88 78	27 82 60				
		Bourne Primary School Breakspear Junior School Colham Manor Primary School Coteford Junior School	2003 2004 2010 2011	15 0 40 0		25 0 54 0	29 0 55 0	30 0 65 0	32 90 76 59	25 90 65 75	32 88 78 74	27 82 60 57				
		Bourne Primary School Breakspear Junior School Colham Manor Primary School Coteford Junior School Coteford Infant School	2003 2004 2010 2011 2012	15 0 40 0 35		25 0 54 0 47	29 0 55 0 55	30 0 65 0 56	32 90 76 59	25 90 65 75 0	32 88 78 74 0	27 82 60 57				
		Bourne Primary School Breakspear Junior School Colham Manor Primary School Coteford Junior School Coteford Infant School Deanesfield Primary School	2003 2004 2010 2011 2012 2016	15 0 40 0 35 45		25 0 54 0 47 50	29 0 55 0 55 70	30 0 65 0 56 73	32 90 76 59 0 64 94	25 90 65 75 0	32 88 78 74 0	27 82 60 57 0				
		Bourne Primary School Breakspear Junior School Colham Manor Primary School Coteford Junior School Coteford Infant School Deanesfield Primary School Field End Junior School	2003 2004 2010 2011 2012 2016 2018	15 0 40 0 35 45		25 0 54 0 47 50	29 0 55 0 55 70	30 0 65 0 56 73	32 90 76 59 0 64 94	25 90 65 75 0 63 93	32 88 78 74 0 81	27 82 60 57 0 68				
		Bourne Primary School Breakspear Junior School Colham Manor Primary School Coteford Junior School Coteford Infant School Deanesfield Primary School Field End Junior School Field End Infant School	2003 2004 2010 2011 2012 2016 2018 2019	15 0 40 0 35 45 0		25 0 54 0 47 50 0	29 0 55 0 55 70 0	30 0 65 0 56 73 0	32 90 76 59 0 64 94	25 90 65 75 0 63 93	32 88 78 74 0 81 96	27 82 60 57 0 68 89				
		Bourne Primary School Breakspear Junior School Colham Manor Primary School Coteford Junior School Coteford Infant School Deanesfield Primary School Field End Junior School Field End Infant School Glebe Primary School	2003 2004 2010 2011 2012 2016 2018 2019 2020	15 0 40 0 35 45 0 60		25 0 54 0 47 50 0 85	29 0 55 0 55 70 0 95	30 0 65 0 56 73 0 74	32 90 76 59 0 64 94 0 48	25 90 65 75 0 63 93 0	32 88 78 74 0 81 96 0	27 82 60 57 0 68 89 0				
		Bourne Primary School Breakspear Junior School Colham Manor Primary School Coteford Junior School Coteford Infant School Deanesfield Primary School Field End Junior School Field End Infant School Glebe Primary School Harefield Junior School	2003 2004 2010 2011 2012 2016 2018 2019 2020 2023 2024 2025	15 0 40 0 35 45 0 60 20 0 35		25 0 54 0 47 50 0 85 36	29 0 55 0 55 70 0 95 27	30 0 65 0 56 73 0 74 38 0	32 90 76 59 0 64 94 0 48 59	25 90 65 75 0 63 93 0	32 88 78 74 0 81 96 0 33	27 82 60 57 0 68 89 0 33				
		Bourne Primary School Breakspear Junior School Colham Manor Primary School Coteford Junior School Coteford Infant School Deanesfield Primary School Field End Junior School Field End Infant School Glebe Primary School Harefield Junior School	2003 2004 2010 2011 2012 2016 2018 2019 2020 2023 2024	15 0 40 0 35 45 0 60 20 0 35 25 25		25 0 54 0 47 50 0 85 36 0	29 0 55 0 55 70 0 95 27 0	30 0 65 0 56 73 0 74 38 0	32 90 76 59 0 64 94 0 48 59 0	25 90 65 75 0 63 93 0 36 51	32 88 78 74 0 81 96 0 33 56	27 82 60 57 0 68 89 0 33 55				
		Bourne Primary School Breakspear Junior School Colham Manor Primary School Coteford Junior School Coteford Infant School Deanesfield Primary School Field End Junior School Field End Infant School Glebe Primary School Harefield Junior School Harefield Junior School Harlyn Primary School	2003 2004 2010 2011 2012 2016 2018 2019 2020 2023 2024 2025	15 0 40 0 35 45 0 60 20 0 35		25 0 54 0 47 50 0 85 36 0 57	29 0 55 0 55 70 0 95 27 0 48	30 0 65 0 56 73 0 74 38 0 59	32 90 76 59 0 64 94 0 48 59 0	25 90 65 75 0 63 93 0 36 51	32 88 78 74 0 81 96 0 33 56	27 82 60 57 0 68 89 0 33 55 0				

Lady Bankes Infant School

Longmead Primary School

Newnham Junior School

Minet Nursery and Infant School

Minet Junior School

23 Table 3a

		Table 3a		Pupils funde	ed by year/age	e groups - ag	e-weighted fund	dina								
							Year 1	Year 2	Year 3	Year 4	Year 5	Year 6	Year 7	Year 8	Year 9	Year 10
		Nursery / Primary / Secondary	schools	nursery 3 yr olds	nursery 4 yr olds	Reception	Key Sta	ge 1		Key St	age 2			Key Stage 3		Key St
		Unit value	e Nursery (£)													
		Unit valu	e Primary (£)			2412.59	2275.74	2275.74	2253.21	2253.21	2253.21	2253.21				
Place-Led or	Sorting	Unit value S											2886.11	2886.11	2886.11	3376.75
Pupil-Led	column for	Sim value s	occircuity (2)						1				2000.11	2000.11	2000.11	3370.73
Funding	Authorities own use	(1) School name	(2) DfES number	<u>Pupils</u>	<u>Pupils</u>	<u>Pupils</u>	<u>Pupils</u>	<u>Pupils</u>	<u>Pupils</u>	<u>Pupils</u>	<u>Pupils</u>	<u>Pupils</u>	<u>Pupils</u>	<u>Pupils</u>	<u>Pupils</u>	<u>Pupils</u>
		Newnham Infant and Nursery School	2039	35		86	88	90	0	0	0	0				<u> </u>
		Ryefield Primary School	2048	35		47	60	50	70	56	55	57				
		West Drayton Primary School	2051	30		48	57	58	57	60	59	50				
		Whitehall Junior School	2052	0		0	0	0	80	94	82	74				
		Whiteheath Junior School	2054	0		0	0	0	87	81	80	78				
		William Byrd School	2055	35		60	60	56	57	52	60	60				
		Yeading Junior School	2059	0		0	0	0	126	123	105	113				
		Yeading Infant and Nursery School	2060	60		119	120	120	0	0	0	0				
		Hermitage Primary School	2061	15		30	30	30	30	30	30	30				
		Brookside Primary School	2062	35		48	47	53	55	41	52	46				
		Highfield Primary School	2063	20		27	30	30	30	28	30	29				
		Rabbsfarm Primary School	2064	25		32	37	31	50	51	37	49				
		Warrender Primary School	2065	20		30	29	30	29	30	27	33				
		Breakspear Infant and Nursery Sc	2068	40		81	90	90	0	0	0	0				
		Whitehall Infant School	2069	45		78	88	67	0	0	0	0				
		Whiteheath Infant and Nursery Scl	2074	45		85	83	90	0	0	0	0				
		Frithwood Primary School	2076	25		39	40	55	52	53	56	27				
		Cranford Park Primary School	2078	60		89	91	86	88	96	95	86				
		Ruislip Gardens Primary School	2080	35		45	55	39	37	50	40	48				
		Hillingdon Primary School	2081	25		57	59	56	63	60	62	58				
		Wood End Park Community School	2082	0		114	106	115	89	93	111	107				
		Pinkwell Primary School	2083	45		107	82	99	95	83	93	101				
		Cherry Lane Primary School	2084	35		38	60	55	52	57	48	50				
		Bishop Winnington-Ingram CofE P	3300	25		42	52	55	49	59	53	57				
		Holy Trinity CofE Primary School	3302	20		29	30	30	32	28	30	26				
		St Matthew's CofE Primary School	3306	25		54	60	60	59	55	43	53				
		Dr Triplett's CofE Primary School	3307	30		59	60	60	60	59	58	57				
		St Swithun Wells RC Primary Scho	3400	20		28	30	30	27	32	32	31				
		Botwell House RC Primary School	3401	45		80	90	70	82	77	77	63				<u> </u>
		St Bernadette RC Primary School	3402	25		60	53	59	61	59	58	59				<u> </u>
		St Catherine RC Primary School	3403	20		29	30	27	26	28	27	25				
		St Mary's RC Primary School	3404	20		30	24	21	22	25	22	17				<u> </u>
		Sacred Heart RC Primary School	3405	40		60	60	60	57	64	61	56				ļ
		Guru Nanak Sikh Primary School	3409	18		30	30	30	29	30	33	30				<u> </u>
		Cowley St Laurence CE Primary S	3410	35		42	45	50	49	36	38	45				
		Oak Farm Infant School	5200	50		83	90	90	0	0	0	0				

		Table 3a		Pupils funde	ed by year/age	e groups - ag	e-weighted fund	ding								
							Year 1	Year 2	Year 3	Year 4	Year 5	Year 6	Year 7	Year 8	Year 9	Year 10
		Nursery / Primary / Secondary	schools	nursery 3 yr olds	nursery 4 yr olds	Reception	Key Sta	ge 1		Key St	age 2			Key Stage 3		Key St
		Unit value	e Nursery (£)													
		Unit value	e Primary (£)			2412.59	2275.74	2275.74	2253.21	2253.21	2253.21	2253.21				
Place-Led or	Sorting column for	Unit value S	econdary (£)										2886.11	2886.11	2886.11	3376.75
Funding A	Authorities own use	(1) School name	(2) DfES number	<u>Pupils</u>	<u>Pupils</u>	<u>Pupils</u>	<u>Pupils</u>	<u>Pupils</u>	<u>Pupils</u>	<u>Pupils</u>	<u>Pupils</u>	<u>Pupils</u>	<u>Pupils</u>	<u>Pupils</u>	<u>Pupils</u>	<u>Pupils</u>
		Oak Farm Junior School	5201	0		0	0	0	90	90	95	83				
		Grange Park Junior School	5202	0		0	0	0	89	70	64	87				
L		Grange Park Infant School	5203	40		84	81	75	0	0	0	0				
<u> </u>		Hillside Infant School	5204	40		57	55	55	0	0	0	0				
<u> </u>		Hillside Junior School	5205	0		0	0	0	59	59	55	59				
		Charville Primary School	5206	40		54	40	60	68	57	59	80				
 		St Andrew's CofE Primary School Hayes Park School	5208 5211	15 45		30 90	29 88	27 92	29 93	30 90	30 90	30 88				
⊢		riayes Faik School	3211	40		90	00	92	93	90	90	00				
		Middle Deemed Primary														
		Primary Total		1,688	0	2,952	3,018	3,042	3,138	3,058	3,056	2,947	0	0	0	0
		Funding for SEN primary pupils in receipt of individually assign resources in Academies														
		Secondary														
		Ruislip Community High School	4023													
		Bishop Ramsey CofE Voluntary Ai	4600										186	185	184	184
		Guru Nanak Sikh Voluntary Aided	4654										61	61	119	61
		Bishopshalt School	5400								_		186		186	184
		Haydon School	5401										303			250
L		Vyners School	5402										181	184	181	185
L		Queensmead School	5403										180	180		235
_		Uxbridge High School	5404										199			202
L		Northwood School	5405										181	191	185	190
 		The Hayes Manor School Mellow Lane School	5406 5407										80 214	92 223	117 211	178 227
<u> </u>																
<u> </u>		The Douay Martyrs Roman Cathol Abbotsfield School	5408 5409										247 77	197 115	233 122	240 122
<u> </u>		Swakeleys School											176			178
I			54311													
<u> </u>		Harlington Community School	5410 5411										221	223	223	218

		Table 3a	Pupils	funded b	oy year/age	e groups - ag	e-weighted fun	ding								
							Year 1	Year 2	Year 3	Year 4	Year 5	Year 6	Year 7	Year 8	Year 9	Year 10
		Nursery / Primary / Secondary scl	hools nursery		ursery 4 yr olds	Reception	Key Sta	ge 1		Key S	tage 2			Key Stage 3		Key S
		Unit value N	ursery (£)													
		Unit value P	rimary (£)			2412.59	2275.74	2275.74	2253.21	2253.21	2253.21	2253.21				
Place-Led or	Sorting column for	Unit value Seco	ondary (£)										2886.11	2886.11	2886.11	3376.75
Pupil-Led Funding	Authorities own use	(1) School name	2) DfES Pup	i <u>ls</u>	<u>Pupils</u>	<u>Pupils</u>	<u>Pupils</u>	<u>Pupils</u>	<u>Pupils</u>	<u>Pupils</u>	<u>Pupils</u>	<u>Pupils</u>	<u>Pupils</u>	<u>Pupils</u>	<u>Pupils</u>	<u>Pupils</u>
		Middle Deemed Secondary	L												I	
		0 1 7.1											0.704	0.704	0.007	2.00
		Secondary Total							0	0	0	0	2,734	2,731	2,907	2,897
		Funding for SEN secondary pupils SEN in receipt of individually assignesources in Academies														

Year	2006-07	Local Authority Name
Contact	Bradley Soo	TEL.

		Table 3a							Additional Pupil	Led Funding					
				Year 11	Retakes	(22)			Pre-School Place Led Funding	KS1 Alternat		Difference in Funding Pupils	LEA "Top-	Other Place led Funding	
		Nursery / Primary / Secondary		tage 4	(Year 12+)	LSC Pupils (Jan 2006)	(13a)		Treated as Pupil- Led (Nursery Classes)	Class -Based	Ghost- Funding	educated additionally at FE colleges	up" for Sixth Form Pupils	(treated as Pupil Led)	(4)
		Unit valu	e Nursery (£)				Total	(3)							Total
		Unit valu	e Primary (£)				January 2006 Pupil	Total age-	2,658.65						Additional Pupil Led
Place-Led or	Sorting	Unit value S	Secondary (£)	3376.75			Count	weighted funding							Funding
Pupil-Led	column for Authorities		, ,				(FTE	ranang							1 dilaing
Funding	own use	(1) School name	(2) DfES number	<u>Pupils</u>	<u>Pupils</u>	<u>Pupils</u>	registered pupils)	£	£	£	£	£	£	£	£
		Nursery													
Place-Led		McMillan Nursery School	1000				66	0	175,471						175,471
				,,,,,,,,,,,,,,,,,,,,,,,,,,,,,,,,,,,,,,,			I .		<u> </u>	1		11	1		
		Nursery Total					66	0	175,471	0	0	0	0	0	175,471
		Primary	0000				500	4 400 050		00.000			1	ı	440.050
		Belmore Primary School Bourne Primary School	2000 2003				530 215	1,129,058 455,956							119,859
		Breakspear Junior School	2003				350	788,624	,						39,880
		Colham Manor Primary School	2004				493	1,032,015							118,699
		Coteford Junior School	2010				265	597,101							110,039
		Coteford Infant School	2012				193	365,999		Ŭ					97,129
		Deanesfield Primary School	2016				514	1,067,947		,					136,068
		Field End Junior School	2018				372	838,194							0
		Field End Infant School	2019				314	589,671	159,519	14,453					173,972
		Glebe Primary School	2020				271	572,758							73,803
		Harefield Junior School	2023				221	497,959							0
		Harefield Infant School	2024				199	381,022	93,053	10,253					103,306
		Harlyn Primary School	2025				382	813,866	66,466	20,630					87,096
		Harmondsworth Primary School	2026				213	440,890	53,173	0					53,173
		Heathrow Primary School	2029				303	645,836	53,173	32,983					86,156
		Lady Bankes Junior School	2032				299	673,710	0	0					0
		Lady Bankes Infant School	2033				263	507,607	119,639	28,782					148,421
		Longmead Primary School	2034				179	373,636	39,880	0					39,880
		Minet Junior School	2036				418	941,842	. 0	0					0
		Minet Nursery and Infant School	2037				388	761,907	159,519	6,177					165,696
		Newnham Junior School	2038				285	642,165	0	0					0

		Table 3a							Additional Pupil	Led Funding					
				Year 11	Retakes	(22)			Pre-School Place Led Funding	KS1 Alternat Rou		Difference in Funding Pupils	LEA "Top-	Other Place	
		Nursery / Primary / Secondary	schools	tage 4	(Year 12+)	LSC Pupils (Jan 2006)	(13a)		Treated as Pupil- Led (Nursery Classes)	Class -Based	Ghost- Funding	educated additionally at FE colleges	up" for Sixth Form Pupils	(treated as Pupil Led)	(4)
		Unit valu	e Nursery (£)				Total	(3)							Total
			e Primary (£)				January	Total age-	2,658.65	1					Additional
Place-Led or	Sorting		econdary (£)	1			2006 Pupil	weighted	2,030.03						Pupil Led
Pupil-Led	column for	Offic value 3	econdary (L)	3370.73			Count	funding							Funding
Funding	Authorities own use	(1) School name	(2) DfES number	<u>Pupils</u>	<u>Pupils</u>	<u>Pupils</u>	(FTE registered pupils)	£	£	£	£	£	£	£	£
		Newnham Infant and Nursery Scho	2039)			299	612,565	93,053	4,076					97,129
		Ryefield Primary School	2048				430	899,987	93,053	10,253					103,306
		West Drayton Primary School	2051				419	886,740	79,759	4,076					83,835
		Whitehall Junior School	2052				330	743,559	0	Ŭ					0
		Whiteheath Junior School	2054				326	734,547	0	0					0
		William Byrd School	2055	;			440	924,727	93,053	0					93,053
		Yeading Junior School	2059				467	1,052,249		0					0
		Yeading Infant and Nursery School	2060				419	833,277	159,519	4,076					163,595
		Hermitage Primary School Brookside Primary School	2061				225	479,308	39,880	0					39,880
			2062	!			377	780,501	93,053	16,429					109,482
		Highfield Primary School	2063	1			224	465,310	53,173	0					53,173
		Rabbsfarm Primary School	2064	ı			312	653,304	66,466	32,983					99,449
		Warrender Primary School	2065				228	474,779	53,173	0					53,173
		Breakspear Infant and Nursery Sc	2068				301	605,054	106,346	4,076					110,422
		Whitehall Infant School	2069				278	540,922	119,639	20,630					140,269
		Whiteheath Infant and Nursery Scl	2074				303	598,774	119,639	4,076					123,715
		Frithwood Primary School	2076	;			347	733,890	66,466	20,630					87,096
		Cranford Park Primary School	2078	1			691	1,439,949	159,519	14,453					173,972
		Ruislip Gardens Primary School	2080				349	716,798	93,053						113,683
		Hillingdon Primary School	2081				440	946,758	66,466	4,076					70,542
		Wood End Park Community School	2082				735	1,679,259	0	8,277					8,277
		Pinkwell Primary School	2083	1			705	1,508,251	119,639	12,353					131,992
		Cherry Lane Primary School	2084	ı			395	819,803	93,053	8,277					101,330
		Bishop Winnington-Ingram CofE P	3300				392	836,033	66,466	14,453					80,919
		Holy Trinity CofE Primary School	3302				225	467,882	53,173	0					53,173
		St Matthew's CofE Primary School	3306				409	876,543	66,466	0					66,466
		Dr Triplett's CofE Primary School	3307				443	942,683	79,759	4,076					83,835
		St Swithun Wells RC Primary Scho	3400				230	478,989	53,173	0					53,173
		Botwell House RC Primary School	3401				584	1,230,836	119,639	14,453					134,092
		St Bernadette RC Primary School	3402	:			434	933,649	66,466	6,177					72,643
		St Catherine RC Primary School	3403	1			212	438,523	53,173	0					53,173
		St Mary's RC Primary School	3404				181	368,562	53,173	0					53,173
		Sacred Heart RC Primary School	3405				458	954,109	106,346	0					106,346
		Guru Nanak Sikh Primary School	3409				230	483,814	46,526	0					46,526
		Cowley St Laurence CE Primary S	3410				340	696,064	93,053	26,806					119,859
	_	Oak Farm Infant School	5200	· ·			313	609,879	132,932	4,076					137,008

		Table 3a						Additional Pupil	Led Funding						
				Year 11	Retakes	(22)			Pre-School Place Led Funding	KS1 Alternat		Difference in Funding Pupils	LEA "Top-	Other Place led Funding	
		Nursery / Primary / Secondary	schools	tage 4	(Year 12+)	LSC Pupils (Jan 2006)	(13a)		Treated as Pupil- Led (Nursery Classes)	Class -Based	Ghost- Funding	educated additionally at FE colleges	up" for Sixth Form Pupils	(treated as Pupil Led)	(4)
		Unit valu	e Nursery (£)				Total	(3)							Total
		Unit valu	e Primary (£)				January 2006 Pupil	Total age- weighted	2,658.65						Additional Pupil Led
Place-Led or	Sorting	Unit value S	Secondary (£)	3376.75			Count	funding							Funding
Pupil-Led Funding	column for Authorities own use	(1) School name	(2) DfES number	<u>Pupils</u>	<u>Pupils</u>	<u>Pupils</u>	(FTE registered pupils)	£	£	£	£	£	£	£	£
		Oak Farm Junior School	5201				358	806,649	0	0					0
		Grange Park Junior School	5202				310	698,495	0	0					0
		Grange Park Infant School	5203				280	557,673	106,346	10,253					116,599
		Hillside Infant School	5204				207	387,849	106,346						106,346
		Hillside Junior School	5205				232	522,745	0						0
		Charville Primary School	5206				458	952,702	106,346						118,699
		St Andrew's CofE Primary School	5208				220	467,951	39,880						39,880
		Hayes Park School	5211				676	1,440,176	119,639	10,253					129,892
		Middle Deemed Primary													
		Wildele Beering Tilliary					0	0							0
									•			•	•		
		Primary Total		0			22,899	48,399,880	4,486,470	485,843	0	0	0	0	4,972,313
		Funding for SEN primary pupil in receipt of individually assign resources in Academies													
		Secondary													
		Ruislip Community High School	4023			0	0	0							0
		Bishop Ramsey CofE Voluntary Ai	4600	184		304	1,227	2,844,433							0
		Guru Nanak Sikh Voluntary Aided	4654	59		68	429	1,100,762							0
		Bishopshalt School	5400	184		279	1,204	2,850,205							0
		Haydon School	5401	249		521	1,923	4,291,152							0
		Vyners School	5402	179		208	1,118	2,804,951							0
		Queensmead School	5403	170		181	1,186	3,099,247							0
		Uxbridge High School	5404	185		163	1,116	2,940,338							0
		Northwood School	5405	191		263	1,201	2,894,103							0
		The Hayes Manor School	5406	144		126	737	1,921,398							0
	<u> </u>	Mellow Lane School	5407	207		205	1,287	3,335,706					1		0
		The Douay Martyrs Roman Cathol	5408	239		237	1,393	3,571,357							0
		Abbotsfield School	5409	127		48	611	1,747,048					ļ		0
		Swakeleys School Harlington Community School	5410 5411	167 223		141 175	1,016 1,283	2,694,615 3,414,180							0
		Barnhill Community High School	5411	223		1/5		3,414,180							0
		Darriniii Community High School	5412	238		162	1,365	3,707,985	1	1			1		0

		Table 3a							Additional Pupil Led Funding							
				Year 11		(22)	(22)		Pre-School Place Led Funding	KS1 Alternative Funding Routes		Difference in Funding Pupils educated additionally at FE colleges	LEA "Top-			
		Nursery / Primary / Secondary schools		tage 4	Retakes (Year 12+)	LSC Pupils (Jan 2006)	(13a)		Treated as Pupil- Led (Nursery Classes)	Class -Based	Ghost- Funding		up" for Sixth		(4)	
		Unit value Nursery (£)					Total January	(3) Total age-							Total Additional	
	0 11	Unit valu	e Primary (£)				2006 Pupil	weighted funding	2,658.65						Pupil Led	
Place-Led or	d Column for	Unit value S	econdary (£)	3376.75	3376.75		Count (FTE registered pupils)								Funding	
Pupil-Led Funding		(1) School name	(2) DfES number	<u>Pupils</u>	<u>Pupils</u>	<u>Pupils</u>			£	£	£	£	£	£	£	
		Middle Deemed Secondary				•			•				•	•		
							0	0							0	
		Secondary Total		2,746	0	3,081	17,096	43,217,480	0	0	0	0	0	0	0	
		Funding for SEN secondary pu SEN in receipt of individually a resources in Academies														

Year	2006-07	Local Authority Name
Contact	Bradley Soo	TEL.

		Table 3a		LSC Funding	g	Special educ	cational need	ls (pupil led)					Site-specific factors				
				LSC Grant Allocation		Pupils with statements		Pupils with statements treated as	(place-led								
		Nursery / Primary / Secondary	y schools	Funding Sixth Form Pupils		Named pupil individually assigned resources	Other	Named pupil individually assigned resources	Other	(6)		(8) Total Special non- statemented	Air conditioning	Split site			
		Unit valu	ue Nursery (£)		(5)					Total Special	(7)	(non pupil-					
		Unit value Primary (£)			(5) Total LSC				Educational Needs (pupil	<u>(7)</u> Social	<u>led)</u> Educational	7.48					
Place-Led or	Sorting	Unit value S	Secondary (£)		Funding				led)	Deprivation	Needs		84887.80				
Pupil-Led Funding	column for Authorities own use	(1) School name	(2) DfES number	£	£	£	£	£	£	£	£	£	£	£	£	£	
	·	Nursery	•											1			
Place-Led		McMillan Nursery School 1000				13,730				13,730	0	0					
	ı					,				,							
		Nursery Total		0		13,730	0	0	0	13,730	0	0	0	0	0		
		•			***************************************	,				.,		<u>, </u>		<u>, </u>			
		Primary															
		1 Illiary															
		Belmore Primary School	2000			27,024	103,309			130,333	74,189	0					
		,	2000			27,024 17,454	103,309 20,164			130,333 37,618	74,189 0	0	1				
		Belmore Primary School															
		Belmore Primary School Bourne Primary School	2003			17,454	20,164			37,618	0	0					
		Belmore Primary School Bourne Primary School Breakspear Junior School	2003 2004			17,454 25,517	20,164 29,130	175,078		37,618 54,647	0	0					
		Belmore Primary School Bourne Primary School Breakspear Junior School Colham Manor Primary School	2003 2004 2010			17,454 25,517 38,343	20,164 29,130 86,921	175,078 138,979		37,618 54,647 125,264	0 0 58,880	0 0					
		Belmore Primary School Bourne Primary School Breakspear Junior School Colham Manor Primary School Coteford Junior School	2003 2004 2010 2011			17,454 25,517 38,343 59,681	20,164 29,130 86,921 30,724			37,618 54,647 125,264 265,483	0 0 58,880 29,067	0 0 0					
		Belmore Primary School Bourne Primary School Breakspear Junior School Colham Manor Primary School Coteford Junior School Coteford Infant School	2003 2004 2010 2011 2012			17,454 25,517 38,343 59,681 26,759	20,164 29,130 86,921 30,724 30,494	138,979		37,618 54,647 125,264 265,483 196,232	0 0 58,880 29,067 12,044	0 0 0 0					
		Belmore Primary School Bourne Primary School Breakspear Junior School Colham Manor Primary School Coteford Junior School Coteford Infant School Deanesfield Primary School	2003 2004 2010 2011 2012 2016 2018 2019			17,454 25,517 38,343 59,681 26,759 56,461	20,164 29,130 86,921 30,724 30,494 56,068 28,090 26,550	138,979		37,618 54,647 125,264 265,483 196,232 313,642	0 0 58,880 29,067 12,044 589	0 0 0 0 0					
		Belmore Primary School Bourne Primary School Breakspear Junior School Colham Manor Primary School Coteford Junior School Coteford Infant School Deanesfield Primary School Field End Junior School	2003 2004 2010 2011 2012 2016 2018 2019 2020			17,454 25,517 38,343 59,681 26,759 56,461 16,783	20,164 29,130 86,921 30,724 30,494 56,068 28,090	138,979		37,618 54,647 125,264 265,483 196,232 313,642 44,873	0 0 58,880 29,067 12,044 589 12,365 10,598 5,143	0 0 0 0 0 0					
		Belmore Primary School Bourne Primary School Breakspear Junior School Colham Manor Primary School Coteford Junior School Coteford Infant School Deanesfield Primary School Field End Junior School	2003 2004 2010 2011 2012 2016 2018 2019			17,454 25,517 38,343 59,681 26,759 56,461 16,783 12,426	20,164 29,130 86,921 30,724 30,494 56,068 28,090 26,550	138,979 201,113		37,618 54,647 125,264 265,483 196,232 313,642 44,873 38,976	0 0 58,880 29,067 12,044 589 12,365 10,598	0 0 0 0 0 0 0					
		Belmore Primary School Bourne Primary School Breakspear Junior School Colham Manor Primary School Coteford Junior School Coteford Infant School Deanesfield Primary School Field End Junior School Glebe Primary School	2003 2004 2010 2011 2012 2016 2018 2019 2020			17,454 25,517 38,343 59,681 26,759 56,461 16,783 12,426 41,474	20,164 29,130 86,921 30,724 30,494 56,068 28,090 26,550 38,908	138,979 201,113		37,618 54,647 125,264 265,483 196,232 313,642 44,873 38,976 186,292	0 0 58,880 29,067 12,044 589 12,365 10,598 5,143	0 0 0 0 0 0 0 0					
		Belmore Primary School Bourne Primary School Breakspear Junior School Colham Manor Primary School Coteford Junior School Coteford Infant School Deanesfield Primary School Field End Junior School Glebe Primary School Harefield Junior School	2003 2004 2010 2011 2012 2016 2018 2019 2020 2023			17,454 25,517 38,343 59,681 26,759 56,461 16,783 12,426 41,474 49,768	20,164 29,130 86,921 30,724 30,494 56,068 28,090 26,550 38,908 27,361	138,979 201,113		37,618 54,647 125,264 265,483 196,232 313,642 44,873 38,976 186,292 77,129	0 58,880 29,067 12,044 589 12,365 10,598 5,143 24,730	0 0 0 0 0 0 0 0 0 0					
		Belmore Primary School Bourne Primary School Breakspear Junior School Colham Manor Primary School Coteford Junior School Coteford Infant School Deanesfield Primary School Field End Junior School Field End Infant School Glebe Primary School Harefield Junior School	2003 2004 2010 2011 2012 2016 2018 2019 2020 2023 2024			17,454 25,517 38,343 59,681 26,759 56,461 16,783 12,426 41,474 49,768 7,483	20,164 29,130 86,921 30,724 30,494 56,068 28,090 26,550 38,908 27,361 31,738	138,979 201,113		37,618 54,647 125,264 265,483 196,232 313,642 44,873 38,976 186,292 77,129 39,221	0 58,880 29,067 12,044 589 12,365 10,598 5,143 24,730 15,898	0 0 0 0 0 0 0 0 0 0 0 0					
		Belmore Primary School Bourne Primary School Breakspear Junior School Colham Manor Primary School Coteford Junior School Coteford Infant School Deanesfield Primary School Field End Junior School Field End Infant School Glebe Primary School Harefield Junior School Harefield Infant School	2003 2004 2010 2011 2012 2016 2018 2019 2020 2023 2024 2025			17,454 25,517 38,343 59,681 26,759 56,461 16,783 12,426 41,474 49,768 7,483 31,685	20,164 29,130 86,921 30,724 30,494 56,068 28,090 26,550 38,908 27,361 31,738 34,039	138,979 201,113		37,618 54,647 125,264 265,483 196,232 313,642 44,873 38,976 186,292 77,129 39,221 65,725	0 58,880 29,067 12,044 589 12,365 10,598 5,143 24,730 15,898	0 0 0 0 0 0 0 0 0 0 0 0 0 0	7,857				
		Belmore Primary School Bourne Primary School Breakspear Junior School Colham Manor Primary School Coteford Junior School Coteford Infant School Deanesfield Primary School Field End Junior School Field End Junior School Glebe Primary School Harefield Junior School Harefield Junior School Harlyn Primary School Harmondsworth Primary School	2003 2004 2010 2011 2012 2016 2018 2019 2020 2023 2024 2025 2026			17,454 25,517 38,343 59,681 26,759 56,461 16,783 12,426 41,474 49,768 7,483 31,685 19,337	20,164 29,130 86,921 30,724 30,494 56,068 28,090 26,550 38,908 27,361 31,738 34,039 21,170	138,979 201,113		37,618 54,647 125,264 265,483 196,232 313,642 44,873 38,976 186,292 77,129 39,221 65,725 40,507	0 58,880 29,067 12,044 589 12,365 10,598 5,143 24,730 15,898	0 0 0 0 0 0 0 0 0 0 0 0 0 0 0 0 0 0 0	7,857				
		Belmore Primary School Bourne Primary School Breakspear Junior School Colham Manor Primary School Coteford Junior School Coteford Infant School Deanesfield Primary School Field End Junior School Field End Junior School Glebe Primary School Harefield Junior School Harefield Junior School Harlyn Primary School Harlyn Primary School Heathrow Primary School	2003 2004 2010 2011 2012 2016 2018 2019 2020 2023 2024 2025 2026 2029			17,454 25,517 38,343 59,681 26,759 56,461 16,783 12,426 41,474 49,768 7,483 31,685 19,337 27,391	20,164 29,130 86,921 30,724 30,494 56,068 28,090 26,550 38,908 27,361 31,738 34,039 21,170 19,377	138,979 201,113		37,618 54,647 125,264 265,483 196,232 313,642 44,873 38,976 186,292 77,129 39,221 65,725 40,507 46,768	0 0 58,880 29,067 12,044 589 12,365 10,598 5,143 24,730 15,898 0 7,066	0 0 0 0 0 0 0 0 0 0 0 0 0 0 0 0 0 0 0	7,857				
		Belmore Primary School Bourne Primary School Breakspear Junior School Colham Manor Primary School Coteford Junior School Coteford Infant School Deanesfield Primary School Field End Junior School Field End Infant School Glebe Primary School Harefield Junior School Harefield Junior School Harlyn Primary School Harlyn Primary School Heathrow Primary School Lady Bankes Junior School	2003 2004 2010 2011 2012 2016 2018 2019 2020 2023 2024 2025 2026 2029 2032			17,454 25,517 38,343 59,681 26,759 56,461 16,783 12,426 41,474 49,768 7,483 31,685 19,337 27,391 22,478	20,164 29,130 86,921 30,724 30,494 56,068 28,090 26,550 38,908 27,361 31,738 34,039 21,170 19,377 26,015	138,979 201,113		37,618 54,647 125,264 265,483 196,232 313,642 44,873 38,976 186,292 77,129 39,221 65,725 40,507 46,768 48,493	0 58,880 29,067 12,044 589 12,365 10,598 5,143 24,730 15,898 0 7,066 0 5,888	0 0 0 0 0 0 0 0 0 0 0 0 0 0 0 0 0 0 0	7,857				
		Belmore Primary School Bourne Primary School Breakspear Junior School Colham Manor Primary School Coteford Junior School Coteford Infant School Deanesfield Primary School Field End Junior School Field End Infant School Glebe Primary School Harefield Junior School Harefield Junior School Harlyn Primary School Harlyn Primary School Heathrow Primary School Lady Bankes Junior School Lady Bankes Infant School	2003 2004 2010 2011 2012 2016 2018 2019 2020 2023 2024 2025 2026 2029 2032 2032 2032			17,454 25,517 38,343 59,681 26,759 56,461 16,783 12,426 41,474 49,768 7,483 31,685 19,337 27,391 22,478 10,612	20,164 29,130 86,921 30,724 30,494 56,068 28,090 26,550 38,908 27,361 31,738 34,039 21,170 19,377 26,015	138,979 201,113		37,618 54,647 125,264 265,483 196,232 313,642 44,873 38,976 186,292 77,129 39,221 65,725 40,507 46,768 48,493 36,733	0 0 58,880 29,067 12,044 589 12,365 10,598 5,143 24,730 15,898 0 7,066 0 5,888 4,122	0 0 0 0 0 0 0 0 0 0 0 0 0 0 0 0 0 0 0	7,857				
		Belmore Primary School Bourne Primary School Breakspear Junior School Colham Manor Primary School Coteford Junior School Coteford Infant School Deanesfield Primary School Field End Junior School Field End Infant School Glebe Primary School Harefield Junior School Harefield Junior School Harlyn Primary School Harlyn Primary School Harlyn Primary School Lady Bankes Junior School Lady Bankes Infant School Longmead Primary School	2003 2004 2010 2011 2012 2016 2018 2019 2020 2023 2024 2025 2026 2029 2032 2033 2033 2034			17,454 25,517 38,343 59,681 26,759 56,461 16,783 12,426 41,474 49,768 7,483 31,685 19,337 27,391 22,478 10,612 15,987	20,164 29,130 86,921 30,724 30,494 56,068 28,090 26,550 38,908 27,361 31,738 34,039 21,170 19,377 26,015 26,121 43,465	138,979 201,113		37,618 54,647 125,264 265,483 196,232 313,642 44,873 38,976 186,292 77,129 39,221 65,725 40,507 46,768 48,493 36,733 59,452	0 0 58,880 29,067 12,044 589 12,365 10,598 5,143 24,730 15,898 0 7,066 0 5,888 4,122 57,978	0 0 0 0 0 0 0 0 0 0 0 0 0 0 0 0 0 0 0	7,857				

		Table 3a		LSC Funding	a	Special educ	cational need	ds (pupil led)					Site-specific	factors		
		Table 64		LSC Grant Allocation	9	Pupils with	n or without s (pupil-led)	Pupils with statements treated as	(place-led					1401010		
		Nursery / Primary / Secondary	schools	Funding Sixth Form Pupils		Named pupil individually assigned resources	Other	Named pupil individually assigned resources	Other	(6)		(8) Total Special non- statemented	Air conditioning	Split site	l	
		Unit value	e Nursery (£)							Total Special		(non pupil-				†
			e Primary (£)		(5)					Educational	<u>(7)</u>	led)	7.48			1
D	Sorting	Unit value S			Total LSC					Needs (pupil	<u>Social</u>	Educational	7.40			
Place-Led or Pupil-Led	column for	Offit value 3	econdary (£)		Funding					led)	<u>Deprivation</u>	<u>Needs</u>		84887.80		
Funding	Authorities own use	(1) School name	(2) DfES number	£	£	£	£	£	£	£	£	£	£	£	£	£
		Newnham Infant and Nursery Scho	2039			0	21,781			21,781	3,428	0				
		Ryefield Primary School	2048			32,244	57,640			89,884	34,739	0				
		West Drayton Primary School	2051			70,747	62,390			133,137	56,637	0				
		Whitehall Junior School	2052			24,263	40,871			65,133	31,371	0				
		Whiteheath Junior School	2054			44,092	24,226			68,318	4,122	0				
		William Byrd School	2055			11,301	78,003			89,304	30,618	0				
		Yeading Junior School	2059			44,601	40,219			84,820	68,092	0				
		Yeading Infant and Nursery School	2060			11,542	44,036			55,578	41,805	0				
		Hermitage Primary School	2061			22,947	17,124			40,072	0					
		Brookside Primary School	2062			43,312	67,000			110,312	67,928	0				
		Highfield Primary School	2063			15,464	40,729			56,193	23,231	0				
		Rabbsfarm Primary School	2064			58,174	57,420			115,593	32,011	0				
		Warrender Primary School	2065			6,168	17,558			23,726	0	0				
		Breakspear Infant and Nursery Sc	2068			0	31,727			31,727	0	0				
		Whitehall Infant School	2069			10,612	41,980			52,592	18,842	0				
		Whiteheath Infant and Nursery Sci	2074			25,721	28,416			54,137	0	0				
		Frithwood Primary School	2076			31,825	32,829			64,654	18,856	0				
		Cranford Park Primary School	2078			22,947	103,023			125,971	120,384	0				
		Ruislip Gardens Primary School	2080			8,738	28,479			37,217	33,621	0				
		Hillingdon Primary School	2081			41,131	87,946			129,077	22,911	0				
		Wood End Park Community School	2082			27,391	149,405			176,796	211,207	0				
		Pinkwell Primary School	2083			53,906	84,772	175,562		314,240	111,037	0				<u> </u>
		Cherry Lane Primary School	2084			29,008	70,767			99,775	84,318	0				
		Bishop Winnington-Ingram CofE P	3300			17,703	39,198			56,901	0	0				
		Holy Trinity CofE Primary School	3302			18,095	25,924			44,019	0	0				
		St Matthew's CofE Primary School	3306			24,079	48,361			72,440	52,999	0				
		Dr Triplett's CofE Primary School	3307			56,645	38,631			95,275	0	0				
		St Swithun Wells RC Primary Scho	3400			4,422	9,852			14,273	0	0				
		Botwell House RC Primary School	3401			59,907	86,605			146,513	0	0				
		St Bernadette RC Primary School	3402			3,118	31,792			34,910	2,571	0				
		St Catherine RC Primary School	3403			16,009	17,130			33,140	0	0				
		St Mary's RC Primary School	3404			15,033	24,533			39,566	15,428	0				
		Sacred Heart RC Primary School	3405			7 492	/ -			39,044	0	0				
		Guru Nanak Sikh Primary School	3409			7,483	30,680			38,164		0				
		Cowley St Laurence CE Primary S	3410			38,003	47,505			85,508	54,759	•				
		Oak Farm Infant School	5200			58,225	32,758			90,983	0	0				

		Table 3a		LSC Funding	1	Special educ	cational need	ls (nunil led)					Site-specific	factors		
		Table da		LSC Grant Allocation	3	Pupils with statements	or without	Pupils with statements treated as	(place-led					Idotors		
		Nursery / Primary / Secondary	schools	Funding Sixth Form Pupils		Named pupil individually assigned resources	Other	Named pupil individually assigned resources	Other	(6)		(8) Total Special non- statemented	Air conditioning	Split site		
		Unit value	e Nursery (£)		(5)					Total Special	(7)	(non pupil-				
		Unit value	e Primary (£)		(5) Total LSC					Educational Needs (pupil	<u>(7)</u> Social	<u>led)</u> Educational	7.48			
Place-Led or	Sorting	Unit value S	econdary (£)		Funding					led)	Deprivation	Needs		84887.80		
Pupil-Led Funding	column for Authorities own use	(1) School name	(2) DfES number	£	£	£	£	£	£	£	£	£	£	£	£	£
		Oak Farm Junior School	5201			77,321	30,027			107,348	5,299	0				
		Grange Park Junior School	5202			41,885	35,542			77,427	52,947	0				
		Grange Park Infant School	5203			5,073	37,793	95,064		137,929	46,038	0				
		Hillside Infant School	5204			5,398	23,579			28,977	3,749	0				
		Hillside Junior School	5205			7,937	22,743			30,681	2,944	0				
		Charville Primary School	5206			73,948	65,718			139,666	51,606	0				
		St Andrew's CofE Primary School	5208			27,118	23,807			50,925	1,714	0				
		Hayes Park School	5211			11,328	73,006	142,195		226,529	1,178	0				
		Middle Deemed Primary								0						
		Primary Total		0		1,757,653	2,846,750	1,033,901	0	5,638,304	1,818,051	0	33,355	0	0	0
		Funding for SEN primary pupils in receipt of individually assign resources in Academies	19							0						
ı	,	Secondary														
		Ruislip Community High School	4023	0	0		6,950			14,913	979	0		0		
		Bishop Ramsey CofE Voluntary Ai	4600	1,388,630	1,388,630	22,091	37,985			60,076	5,883	0		169,776		
		Guru Nanak Sikh Voluntary Aided	4654	364,518	364,518	10,041	22,822			32,864	1,376	0		0		
		Bishopshalt School Haydon School	5400 5401	1,449,561 2,857,634	1,449,561 2,857,634	273,933 103,689	105,543 84,844			379,476 188,533	12,451 6,090	0		0		
		Vyners School	5401	1,024,363	1,024,363	94,637	64,362	158,507		317,506	10,699	0		0		
		Queensmead School	5402	936,310	936,310	89,220	83,924	136,307		173,144	14,601	0		0		
		Uxbridge High School	5404	818,334	818,334	76,460	121,229			197,689	103,497	0		0		
		Northwood School	5405	1,283,703	1,283,703	56,119	109,971	143,106		309,196	16,736	0		0		
		The Hayes Manor School	5406	797,095	797,095	24,386	173,095	1 10,100		197,481	140,295	0		0		
		Mellow Lane School	5407	1,241,704	1,241,704	152,871	186,313	377,032		716,216	72,952	0		0		
		The Douay Martyrs Roman Cathol	5408	1,260,379	1,260,379	41,428	122,018	,		163,446	16,884	0		84,888		
		Abbotsfield School	5409	274,472	274,472	16,222	74,718			90,940	25,744	0		0		
		Swakeleys School	5410	676,418	676,418	87,487	57,245			144,732	19,224	0		0		
		Harlington Community School	5411	762,769	762,769	117,965	216,669	82,163		416,797	108,896	0		0		

		Table 3a		LSC Funding	9	Special educ	cational need	ls (pupil led)					Site-specific	factors		
				LSC Grant Allocation		Pupils with statements		Pupils with statements treated as	(place-led							
		Unit value Nursery (£)		Funding Sixth Form Pupils		Named pupil individually assigned resources	Other	Named pupil individually assigned resources	Other	(6) Total Special Educational	<u>(7)</u>	(8) Total Special non- statemented (non pupil- led)	Air conditioning	Split site		
				(5)												
	0 "	Unit value	e Primary (£)		(5) Total LSC					Needs (pupil		Educational	7.48			
Place-Led or	Sorting column for Authorities own use	Unit value Se	econdary (£)	Funding					led)	Deprivation	Needs		84887.80			
Pupil-Led Funding		(1) School name	(2) DfES number	£	£	£	£	£	£	£	£	£	£	£	£	£
	I	Middle Deemed Secondary														
					0					0						
			,							1			11			
		Secondary Total Funding for SEN secondary pupils with SEN in receipt of individually assigned resources in Academies		16,085,654	16,085,654	1,272,626	1,642,383	760,808	0	3,675,816	721,427	0	0	254,663	0	0
						89,036		135,668		224,704						

Year	2006-07	Local Authority Name
Contact	Bradley Soo	TEL.

		Table 3a			School-spec	ific factors										
		Nursery / Primary / Secondary schools Unit value Nursery (£)			Nursery factor	Foundation / VA factor	Ex-GM School Library Service	Fixed Factor	NQTs	Free School Meals	Small School	Rent and rates	Expanding Schools factor	Teachers Pay Grant	Teachers Pay Grant (post 16)	Opening School factor
		Unit value	e Nursery (£)	(9)												
		Unit value Primary (£)		Total Site-		7.32	7.97	108403.91	3656.00	1.76	497.40		2253.21			
Place-Led or	Sorting	Unit value S		specific factors		6.54	7.51	123283.20	3657.08	276.41	350.806462		2886.11			507500
Pupil-Led	column for	O'iii valae e	(L)	laciois		0.54		123263.20	3037.00	270.41	330.800402		2000.11			307300
Funding	Authorities own use	(1) School name	(2) DfES number	£	£	£	£	£	£	£	£	£	£	£	£	£
		Nursery														
Place-Led		McMillan Nursery School	1000	0	25,072									7,072		
			T							1					1	úr.
		Nursery Total	<u> </u>	0	25,072	0	0	0	0	0	0	0	0	7,072	0	0
	F	Primary											•			•
		Belmore Primary School	2000	0	18,511	0	0	,	7,312	14,458	0	32,813	0	, ,		
		Bourne Primary School	2003	0	31,985	0	0	108,404	10,968	(3,087)	0	10,855	0	.0,002		
		Breakspear Junior School	2004	0	0	0	0	108,404	7,312	(894)	0	14,977	0	2 1,0 1 1		
		Colham Manor Primary School	2010	0	10,463	0	0	108,404	7,312	8,756	0	27,712	0	10,000		
		Coteford Junior School	2011	0	0	0	0	108,404	3,656	5,257	0	23,224	0	20,2: :		
		Coteford Infant School	2012	0	18,511	0	0	108,404	0	5,965	20,891	13,653	0	11,100		
		Deanesfield Primary School	2016	0	30,495	0	0	108,404	10,968	7,302	0	26,774	0	42,633		
		Field End Junior School	2018	0	0	0	0	108,404	10,968	14,228	0	18,956	0	.0,000		
		Field End Infant School	2019	0	25,072	0	0	108,404	0	7,556	0	18,956	0	,===		
		Glebe Primary School	2020	0	23,936	0	0	108,404	3,656	(1,162)	0	14,073	0			
		Harefield Junior School	2023	0	0	0	0	108,404	3,656	(12,957)	0	27,307	0	20,021		
		Harefield Infant School	2024	0	18,511	0	0	108,404	0	(3,092)	17,906	11,829	0	10,111		
		Harlyn Primary School	2025	0	15,885	0	0	108,404	3,656	(11,392)	0	16,839	0	0.,.0.		
		Harmondsworth Primary School	2026	7,857	23,936	0	0	108,404	3,656	4,676	3,482	15,706	0	11,869		
		Heathrow Primary School	2029	0	23,936	0	0	108,404	3,656	(1,169)	0	11,248	0	.0,020		
		Lady Bankes Junior School	2032	0	0	0	0	108,404	10,968	12,570	0	14,979	0	14,705		
		Lady Bankes Infant School	2033	0	30,495	0	0	108,404	14,624	10,493	0	14,979	0	,		
		Longmead Primary School	2034	0	31,985	0	0	108,404	3,656	25,411	17,906	12,614	0	0,000		
		Minet Junior School	2036	0	0	0	0	108,404	3,656	31,761	0	18,452	0	00,000		
		Minet Nursery and Infant School	2037	0	25,072	0	0	108,404	14,624	31,638	0	18,452	0	11,000		
		Newnham Junior School	2038	0	0	0	0	108,404	10,968	2,130	0	19,749	34,181	26,948		

		Table 3a			School-spec	rific factors										
		Table 3a			<u>ocnoor-spec</u>	IIIC IACIOIS		<u> </u>								
		Nursery / Primary / Secondary	schools		Nursery factor	Foundation / VA factor	Ex-GM School Library Service	Fixed Factor	NQTs	Free School Meals	Small School	Rent and rates	Expanding Schools factor	Teachers Pay Grant	Teachers Pay Grant (post 16)	Opening School factor
		Unit value	Nursery (£)	(9)												
			e Primary (£)	Total Site-		7.32	7.97	108403.91	3656.00	1.76	497.40		2253.21			
Place-Led or	Sorting	Unit value Se		specific		6.54	1.31	+								507500
Pupil-Led	column for	Offic value of	ccondary (2)	factors		6.54		123283.20	3657.08	276.41	350.806462		2886.11			507500
Funding	Authorities own use	(1) School name	(2) DfES number	£	£	£	£	£	£	£	£	£	£	£	£	£
		Newnham Infant and Nursery Sch	2039	0	18,511	0	0	108,404	7,312	(1,294)	0	19,749	0	8,791		
		Ryefield Primary School	2048	0	18,511	0	0	108,404	0	18,962	0	22,578	0	28,462		
		West Drayton Primary School	2051	0	7,836	0	0	108,404	3,656	20,412	0	23,881	0	18,071		
		Whitehall Junior School	2052	0	0	0	0	108,404	7,312	21,741	0	14,328	0	9,556		
		Whiteheath Junior School	2054	0	0	0	0	108,404	3,656	13,020	0	16,034	0	18,004		
		William Byrd School	2055	25,498	18,511	0	0	108,404	7,312	10,706	0	21,056	0	21,360		
		Yeading Junior School	2059	0	0	0	0	108,404	14,624	32,951	0	21,538	0	15,007		
		Yeading Infant and Nursery School	2060	0	25,072	0	0	108,404	10,968	16,880	0	21,538	0	9,891		
		Hermitage Primary School	2061	0	31,985	0	0	108,404	3,656	(1,612)	0	10,825	0	15,435		
		Brookside Primary School	2062	0	18,511	0	0	108,404	3,656	36,390	0	19,100	0	16,945		
		Highfield Primary School	2063	0	23,936	0	0	108,404	0	2,087	0	12,372	0	12,298		
		Rabbsfarm Primary School	2064	0	15,885	0	0	108,404	3,656	3,217	0	11,475	0	10,906		
		Warrender Primary School	2065	0	23,936	0	0	108,404	0	389	0	10,392	0	15,898		
		Breakspear Infant and Nursery Sc	2068	0	10,463	0	0	108,404	7,312	333	0	14,977	0	17,167		
		Whitehall Infant School	2069	0	30,495	0	0	108,404	9,506	590	0	14,328	0	14,162		
		Whiteheath Infant and Nursery Scl	2074	0	30,495	0	0	108,404	0	51	0	16,034	0	23,103		
		Frithwood Primary School	2076	0	15,885	0	0	108,404	3,656	1,283	0	19,495	0	13,239		
		Cranford Park Primary School	2078	0	25,072	0	0	108,404	7,312	69,927	0	34,728	0	39,272		
		Ruislip Gardens Primary School	2080	0	18,511	0	0	108,404	7,312	2,239	0	21,650	0	26,236		
		Hillingdon Primary School	2081	0	15,885	0	0	108,404	18,280	2,135	0	20,190	0	28,272		
		Wood End Park Community School	2082	0	0	0	0		7,312	42,983	0	32,259	0	34,002		
		Pinkwell Primary School	2083	0	30,495	0	0	108,404	23,398	27,521	0	33,856	0	,		
		Cherry Lane Primary School	2084	0	18,511	0	0	108,404	7,312	21,648	0	22,083	0			
		Bishop Winnington-Ingram CofE P	3300	0	15,885	2,869	0	108,404	10,968	549	0	3,161	0	16,487		
		Holy Trinity CofE Primary School	3302	0	23,936	1,647	0	108,404	0	(841)	0	7,101	0	6,450		
		St Matthew's CofE Primary School	3306	0	15,885	2,994	0	108,404	18,280	5,310	0	3,594	0	14,708		
		Dr Triplett's CofE Primary School	3307	0	7,836	3,243	0	108,404	10,968	5,676	0	3,377	0	43,615		
		St Swithun Wells RC Primary School	3400	0	23,936	1,684	0	108,404	3,656	120	0	2,252	0	17,492		
		Botwell House RC Primary School	3401	0	30,495	4,275	0	108,404	10,968	(375)	0	12,254	0	31,358		
		St Bernadette RC Primary School	3402	0	15,885	3,177	0	108,404	7,312	4,472	0	8,850	0	23,005		
		St Catherine RC Primary School	3403	0	23,936	1,552	0	108,404	10,968	1,184	3,979	2,171	0	13,131		1
		St Mary's RC Primary School	3404	0	23,936	1,325	0	, -	3,656	1,434	19,398	1,823	0 105	6,629		
		Sacred Heart RC Primary School	3405	0	47,871	3,353	0	108,404	3,656	308	0	5,109	28,165	30,160		
		Guru Nanak Sikh Primary School	3409	0	4,571	1,680	0	108,404	7,312	3,295	0	11,298	28,165	7,005		
		Cowley St Laurence CE Primary S	3410	0	18,511	2,489	0.075	216,808	14,624	15,528	0	10,457	0	10,152		
		Oak Farm Infant School	5200	0	31,771	2,291	2,375	108,404	0	(838)	0	3,495	0	22,088	l	1

		Table 3a			School-spec	cific factors										
		Nursery / Primary / Secondary	schools		Nursery factor	Foundation / VA factor	Ex-GM School Library Service	Fixed Factor	NQTs	Free School Meals	Small School	Rent and rates	Expanding Schools factor	Teachers Pay Grant	Teachers Pay Grant (post 16)	Opening School factor
		Unit value	e Nursery (£)	(9)												
			e Primary (£)	Total Site-		7.32	7.97	108403.91	3656.00	1.76	497.40		2253.21			
Place-Led or	Sorting	Unit value S	• • •	specific factors		6.54	7.01	123283.20	3657.08	276.41	350.806462		2886.11			507500
Pupil-Led Funding	column for Authorities own use	(1) School name	(2) DfES number	£	£	£	£	£	£	£	£	£	£	£	£	£
•		Oak Farm Junior School	5201	0	0	2,621	2,853	108,404	3,656	10,998	0	3,495	0	25,243		
		Grange Park Junior School	5202	0	0	2,269	2,471	108,404	7,312	6,764	0	3,517	0	22,352		
		Grange Park Infant School	5203	0	10,463	2,050	2,236	108,404	7,312	1,771	0	3,517	0	11,195		
		Hillside Infant School	5204	0	10,463	1,515	1,582	108,404	0	1,010	16,414	2,013	0	12,791		
		Hillside Junior School	5205	0	0	1,698	1,849	108,404	3,656	917	0	2,013	0	25,471		
		Charville Primary School	5206	0	10,463	3,353	3,630	108,404	10,968	17,563	0	6,928	0	19,302		
		St Andrew's CofE Primary School	5208	0	31,985	1,610	1,753	108,404	3,656	(554)	0	2,067	0	7,959		
		Hayes Park School	5211	0	30,495	4,948	5,384	108,404	3,656	16,287	0	7,340	0	38,141		
		Middle Deemed Primary		0												
		Primary Total		33,355	1,105,622	52,643	24,133	7,154,664	435,064	581,585	99,976	944,446	90,511	1,272,643	C	
		Funding for SEN primary pupils in receipt of individually assign resources in Academies														
		Secondary														
		Ruislip Community High School	4023	0		0		71,915	0	2,490	210,484	25,000	0	2,856	0	507,500
		Bishop Ramsey CofE Voluntary Ai	4600	169,776		6,032		123,283	43,885	11,333	0	0	0	115,660	39,932	
		Guru Nanak Sikh Voluntary Aided	4654	0		2,359		123,283	10,971	8,845	83,843	0		39,740		
		Bishopshalt School	5400	0		6,045		123,283	21,943	34,827	0	0	0	110,836	<u> </u>	
		Haydon School	5401	0		9,162		123,283	40,228	40,908	0	0	,	99,747	44,805	
		Vyners School	5402	0		5,947		123,283	20,297	6,357	0	0		114,125		
		Queensmead School	5403	0		6,568		123,283	65,828	42,014	0	0	0	90,734	17,510	
		Uxbridge High School	5404	0		6,228		123,283	43,885	81,816	0	0		,		
		Northwood School	5405	0		6,130 3,993		123,283 123,283	23,405 27,428	38,420	0	0	0	109,895	32,100	
		The Hayes Manor School Mellow Lane School	5406 5407	0		7,071		123,283	25,600	67,996 75,735	0	0	0	44,750 146,270	11,135 32,430	
		The Douay Martyrs Roman Cathol	5407	84,888		7,071		123,283	54,125	41,184	0	0	0	109,802	27,153	
		Abbotsfield School	5409	04,000		3,679		123,283	7,314	35,103	12,980	0	0	43,797	4,367	
		Swakeleys School	5410	0		5,718		123,283	25,600	45,330	12,900	0	0	110,361	18,511	
		Harlington Community School	5411	0		7,241		123,283	32,914	97,571	0	0	0	82,036	13,200	
		Barnhill Community High School	5412	0		7,862		123,283	62,170	114,155	0	0	0	76,114	11,484	
	L		JZ	<u> </u>		.,552	<u> </u>	5,_50	32,0	, . 30				,	,	1

		Table 3a			School-spec	cific factors										
		Nursery / Primary / Secondary	y schools		Nursery factor	Foundation / VA factor	Ex-GM School Library Service	Fixed Factor	NQTs	Free School Meals	Small School	Rent and rates	Expanding Schools factor	Teachers Pay Grant	Teachers Pay Grant (post 16)	Opening School factor
		Unit valu	ie Nursery (£)	(9) Total Site-												
	0 "	Unit valu	ue Primary (£)	specific		7.32	7.97	108403.91	3656.00	1.76	497.40		2253.21			
Place-Led or		Unit value S	Secondary (£)			6.54		123283.20	3657.08	276.41	350.806462		2886.11			507500
Pupil-Led Funding	pil-Led Authorities own use	(1) School name	(2) DfES number		£	£	£	£	£	£	£	£	£	£	£	£
		Middle Deemed Secondary														
				0												
		Secondary Total		254,663	0	91,589	0	1,921,163	505,592	744,085	307,306	25,000	185,202	1,381,054	339,391	507,500
		Funding for SEN secondary pupils with SEN in receipt of individually assigned resources in Academies														

Year	2006-07	Local Authority Name
Contact	Bradley Soo	TEL.

		Table 3a									Budget adjus	stments				
		Nursery / Primary / Secondary	/ schools	Brand new school factor (a)	Brand new school factor (b)	PFI Factor	SRP - Physical Disabilities Primary	SRP - Hydrotherap y pool	Nursery School factor	(10)	Prior year adjustments	Transitional provision	Abatement of Secondary Funding		(40)	40
		Unit valu	e Nursery (£)							Total School-				(11)	(12) Minimum	<u>(13)</u> TOTAL
		Unit valu	e Primary (£)				11451	29375		specific				Total budget	Funding	BUDGET
Place-Led or	Sorting	Unit value S	Secondary (£)	87000	2535	337000				factors				adjustments	Guarantee	SHARE
Pupil-Led Funding	column for Authorities own use	(1) School name	(2) DfES number	£	£	£	£	£	£	£	£	£	£	£	£	£
Place-Led		Nursery McMillan Nursery School	1000						73,255	105,399			T	0	0	294,600
Flace-Leu		WCWIIIan Nursery School	1000						73,233	100,399				U	U	294,000
		Nursery Total	•	0	0	0	0	0	73,255	105,399	0	0	0	0	0	294,600
	1	Primary	0000				T	T		400.075		T	T		0	1.050.111
		Belmore Primary School	2000 2003							198,675 169,707				0	0	1,652,114 703,161
		Bourne Primary School Breakspear Junior School	2003											0	0	997,614
		Colham Manor Primary School	2004							154,343				U	0	
		Coteford Junior School	2010											0		
		Coteford Infant School					11 151	20 275		182,606				0	0	1,517,464
			2012				11,451	29,375		204,641				0	0	1,517,464 1,096,292
		Dognocfield Primary School	2012				11,451 11,451	29,375		204,641 192,975				0	0	1,517,464 1,096,292 864,380
		Deanesfield Primary School	2016				, ,	29,375		204,641 192,975 226,576				0	0 5,147	1,517,464 1,096,292 864,380 1,749,969
		Field End Junior School	2016 2018				, ,	29,375		204,641 192,975 226,576 169,365				0 0	0 5,147 0	1,517,464 1,096,292 864,380 1,749,969 1,064,797
		Field End Junior School Field End Infant School	2016 2018 2019				, ,	29,375		204,641 192,975 226,576 169,365 177,191				0 0 0 0	0 5,147 0 0	1,517,464 1,096,292 864,380 1,749,969 1,064,797 990,407
		Field End Junior School Field End Infant School Glebe Primary School	2016 2018 2019 2020				, ,	29,375		204,641 192,975 226,576 169,365 177,191 174,415				0 0 0 0 0	0 5,147 0 0	1,517,464 1,096,292 864,380 1,749,969 1,064,797 990,407 1,012,410
		Field End Junior School Field End Infant School Glebe Primary School Harefield Junior School	2016 2018 2019 2020 2023				, ,	29,375		204,641 192,975 226,576 169,365 177,191 174,415 147,031				0 0 0 0 0	0 5,147 0 0 0 0 21,550	1,517,464 1,096,292 864,380 1,749,969 1,064,797 990,407 1,012,410 768,399
		Field End Junior School Field End Infant School Glebe Primary School Harefield Junior School Harefield Infant School	2016 2018 2019 2020 2023 2024				, ,	29,375		204,641 192,975 226,576 169,365 177,191 174,415 147,031 167,329				0 0 0 0 0 0	0 5,147 0 0 0 21,550	1,517,464 1,096,292 864,380 1,749,969 1,064,797 990,407 1,012,410 768,399 706,776
		Field End Junior School Field End Infant School Glebe Primary School Harefield Junior School Harefield Infant School Harlyn Primary School	2016 2018 2019 2020 2023 2024 2025				, ,	29,375		204,641 192,975 226,576 169,365 177,191 174,415 147,031 167,329 170,523				0 0 0 0 0 0 0	0 5,147 0 0 0 21,550 0	1,517,464 1,096,292 864,380 1,749,969 1,064,797 990,407 1,012,410 768,399 706,776 1,137,210
		Field End Junior School Field End Infant School Glebe Primary School Harefield Junior School Harefield Infant School Harlyn Primary School Harmondsworth Primary School	2016 2018 2019 2020 2023 2024 2025 2026				, ,	29,375		204,641 192,975 226,576 169,365 177,191 174,415 147,031 167,329 170,523 171,729				0 0 0 0 0 0	0 5,147 0 0 0 21,550 0	1,517,464 1,096,292 864,380 1,749,969 1,064,797 990,407 1,012,410 768,399 706,776 1,137,210 732,539
		Field End Junior School Field End Infant School Glebe Primary School Harefield Junior School Harefield Infant School Harlyn Primary School Harmondsworth Primary School Heathrow Primary School	2016 2018 2019 2020 2023 2024 2025 2026 2029				, ,	29,375		204,641 192,975 226,576 169,365 177,191 174,415 147,031 167,329 170,523 171,729				0 0 0 0 0 0 0 0	0 5,147 0 0 0 21,550 0 0 11,316	1,517,464 1,096,292 864,380 1,749,969 1,064,797 990,407 1,012,410 768,399 706,776 1,137,210 732,539 943,760
		Field End Junior School Field End Infant School Glebe Primary School Harefield Junior School Harlyn Primary School Harmondsworth Primary School Heathrow Primary School Lady Bankes Junior School	2016 2018 2019 2020 2023 2024 2025 2026				, ,	29,375		204,641 192,975 226,576 169,365 177,191 174,415 147,031 167,329 170,523 171,729				0 0 0 0 0 0 0 0	0 5,147 0 0 0 0 21,550 0 0 11,316	1,517,464 1,096,292 864,380 1,749,969 1,064,797 990,407 1,012,410 768,399 706,776 1,137,210 732,539 943,760 889,716
		Field End Junior School Field End Infant School Glebe Primary School Harefield Junior School Harlyn Primary School Harmondsworth Primary School Heathrow Primary School Lady Bankes Junior School Lady Bankes Infant School	2016 2018 2019 2020 2023 2024 2025 2026 2029 2032				, ,	29,375		204,641 192,975 226,576 169,365 177,191 174,415 147,031 167,329 170,523 171,729 165,000 161,626				0 0 0 0 0 0 0 0 0 0 0	0 5,147 0 0 0 0 21,550 0 0 11,316	1,517,464 1,096,292 864,380 1,749,969 1,064,797 990,407 1,012,410 768,399 706,776 1,137,210 732,539 943,760
		Field End Junior School Field End Infant School Glebe Primary School Harefield Junior School Harlyn Primary School Harmondsworth Primary School Heathrow Primary School Lady Bankes Junior School	2016 2018 2019 2020 2023 2024 2025 2026 2029 2032 2033				, ,	29,375		204,641 192,975 226,576 169,365 177,191 174,415 147,031 167,329 170,523 171,729 165,000 161,626				0 0 0 0 0 0 0 0 0 0 0 0	0 5,147 0 0 0 0 21,550 0 0 11,316 0 0	1,517,464 1,096,292 864,380 1,749,969 1,064,797 990,407 1,012,410 768,399 706,776 1,137,210 732,539 943,760 889,716
		Field End Junior School Field End Infant School Glebe Primary School Harefield Junior School Harlyn Primary School Harmondsworth Primary School Heathrow Primary School Lady Bankes Junior School Longmead Primary School	2016 2018 2019 2020 2023 2024 2025 2026 2029 2032 2033 2034				, ,	29,375		204,641 192,975 226,576 169,365 177,191 174,415 147,031 167,329 170,523 171,729 165,000 161,626 190,574 208,785				0 0 0 0 0 0 0 0 0 0 0 0 0 0	0 5,147 0 0 0 21,550 0 11,316 0 0 0 5,208	1,517,464 1,096,292 864,380 1,749,969 1,064,797 990,407 1,012,410 768,399 706,776 1,137,210 732,539 943,760 889,716 887,457

		T. I. I. O.									5					
		Table 3a					1				Budget adjus	stments				
		Nursery / Primary / Secondary	schools	Brand new school factor (a)	Brand new school factor (b)	PFI Factor	SRP - Physical Disabilities Primary	SRP - Hydrotherap y pool	Nursery School factor	(10)	Prior year adjustments	Transitional provision	Abatement of Secondary Funding			
		Unit value	e Nursery (£)							Total					(12)	<u>(13)</u>
			• • •	,						School-				(11)	Minimum	TOTAL
	Sorting		e Primary (£)	1			11451	29375		specific				Total budget	Funding	BUDGET
Place-Led or Pupil-Led	column for	Unit value S	secondary (£)	87000	2535	337000				factors				adjustments	Guarantee	SHARE
Funding	Authorities own use	(1) School name	(2) DfES number	£	£	£	£	£	£	£	£	£	£	£	£	£
		Newnham Infant and Nursery Scho	2039							161,473				0	15,823	912,199
		Ryefield Primary School	2048							196,917				0	0	1,324,833
		West Drayton Primary School	2051							182,260				0	72,289	1,414,899
		Whitehall Junior School	2052							161,341				0	0	1,001,405
		Whiteheath Junior School	2054							159,118				0	10,648	976,753
		William Byrd School	2055							187,349				0	0	1,350,549
		Yeading Junior School	2059							192,524				0	0	1,397,686
		Yeading Infant and Nursery School	2060							192,753				0	0	1,287,008
		Hermitage Primary School	2061							168,693				0	0	727,952
		Brookside Primary School	2062							203,006				0	0	1,271,231
		Highfield Primary School	2063							159,097				0	0	757,004
		Rabbsfarm Primary School	2064							153,543				0	21,605	1,075,504
		Warrender Primary School	2065							159,019				0	0	710,696
		Breakspear Infant and Nursery Sc	2068							158,656				0	0	905,859
		Whitehall Infant School	2069							177,485				0	7,415	937,524
		Whiteheath Infant and Nursery Scl	2074							178,087				0	13,725	968,439
		Frithwood Primary School	2076							161,962				0	13,912	1,080,369
		Cranford Park Primary School	2078							284,715				0	0	2,144,990
		Ruislip Gardens Primary School	2080							184,352				0	28,107	1,113,777
		Hillingdon Primary School	2081							193,166				0	7,507	1,369,962
		Wood End Park Community School	2082							224,960				0	74,100	2,374,597
		Pinkwell Primary School	2083							253,949				0	1,145	2,320,614
		Cherry Lane Primary School	2084							202,220				0	9,265	1,316,711
		Bishop Winnington-Ingram CofE P	3300							158,323				0	0	1,132,176
		Holy Trinity CofE Primary School	3302							146,697				0	0	711,771
		St Matthew's CofE Primary School	3306							169,175				0	33,659	1,271,282
		Dr Triplett's CofE Primary School	3307							183,119				0	5,790	1,310,704
		St Swithun Wells RC Primary Scho	3400							157,544				0	0	703,979
		Botwell House RC Primary School	3401	ļ						197,379				0	18,977	1,727,797
		St Bernadette RC Primary School	3402							171,105				0	0	1,214,878
		St Catherine RC Primary School	3403							165,325				0	0	690,160
		St Mary's RC Primary School	3404							166,605				0	45,964	689,299
		Sacred Heart RC Primary School	3405							227,026				0	0	1,326,525
		Guru Nanak Sikh Primary School	3409							171,730				0	0	740,234
	<u> </u>	Cowley St Laurence CE Primary S	3410							288,569				0	19,931	1,264,690
		Oak Farm Infant School	5200							169,586				0	0	1,007,456

Table 3a Nursery / Primary / Secondary schools Primary / Primary / Secondary schools Unit value Nursery (£) Unit value Primary (£) Place-Led or Pupil-Led Funding Punding Place-Led or Secondary school factor (a) Oak Farm Junior School Grange Park Junior School Grange Park Junior School Grange Park Junior School Secondary school Brand new school factor (b) PFI Factor SRP - Physical Disabilities Primary PFI Factor (10) Total School-specific factors (1) School name (2) DfES number Oak Farm Junior School Grange Park Junior School Grange Park Junior School S203 Brand new school factor (b) PFI Factor SRP - Hydrotherap y pool Total School-specific factors Factors Interview A figure adjustments Prior year adjustments Prior yea	Abatement of Secondary Funding (11) Total budge adjustment		(13) TOTAL BUDGET SHARE
Place-Led or Pupil-Led Funding	Total budgadjustment	Minimum Funding Guarantee	TOTAL BUDGET
Place-Led or Pupil-Led Funding	Total budgadjustment	Funding Guarantee	BUDGET
Place-Led or Pupil-Led Funding	adjustment	Guarantee	
Pupil-Led Funding	•		SHARE
Funding own use Authorities own use (1) School name (2) DfES number £	£		
Grange Park Junior School 5202 153,089		Ĺ	£
		0 0	1,076,566
Grange Park Infant School 5203		0 53,936	1,035,894
	2 9,1	12 11,682	1,025,981
Hillside Infant School 5204 154,192		0 0	681,114
Hillside Junior School 5205 144,008		0 12,762	713,140
Charville Primary School 5206 180,611		0 0	1,110,200
St Andrew's CofE Primary School 5208 156,880		0 0	7 11 ,00 1
Hayes Park School 5211 214,655		0 0	2,012,430
Middle Deemed Primary	1		
		0	0
Primary Total 0 22,902 29,375 0 11,813,564 0 9,11	2 0 9,1	12 521,463	73,206,043
Funding for SEN primary pupils with SEN in receipt of individually assigned resources in Academies			
Secondary		-	T
Ruislip Community High School 4023 87,000 221,813 1,129,057		0 0	, ,
Bishop Ramsey CofE Voluntary Ai 4600 340,125		0 182,305	
Guru Nanak Sikh Voluntary Aided 4654 378,443		0	1,011,002
		0 146,042	5,169,805
Haydon School 5401 442,321 Vyners School 5402 298,684		0 514,678 0 168,517	8,300,408 4,624,720
Vyireis Scrioti		0 130,074	4,699,312
Queensmead School		0 73,321	4,487,286
Northwood School 5405 333,234		0 177,983	5,014,955
The Hayes Manor School 5406 278,585		0 177,903	3,334,853
Mellow Lane School 5407 410,389		0 65,562	
The Douay Martyrs Roman Cathol 5408 363,102		0 308,645	
Abbotsfield School 5409 230,524		0 000,040	
Swakeleys School 5410 328,803		0 202,697	4,066,490
Harlington Community School 5411 356,245		0 203,876	
Barnhill Community High School 5412 337,000 732,069		0 445,953	

		Table 3a									Budget adjus	stments				
		Nursery / Primary / Secondary	/ schools	Brand new school factor (a)	Brand new school factor (b)	PFI Factor	SRP - Physical Disabilities Primary	SRP - Hydrotherap y pool	Nursery School factor	(10)	Prior year adjustments	Transitional provision	Abatement of Secondary Funding			
			e Nursery (£)							Total School-				(11)	(12) Minimum	<u>(13)</u> TOTAL
	Pupil-Led Funding Column for Authorities own use		ie Primary (£)				11451	29375		specific				Total budget	Funding	BUDGET
Place-Led or		or Onit value s	Secondary (£)	87000	2535	337000				factors				adjustments	Guarantee	SHARE
Pupil-Led Funding		(1) School name	(2) DfES number	£	£	£	£	£	£	£	£	££		£	£	£
		Middle Deemed Secondary	l		l			l	1							
										0				0		0
				l-		I .			1		1		1	1	I .	
		Secondary Total	87,000	221,813	337,000	0	0	0	6,653,695	0	0	0	0	2,619,652	73,228,389	
		Funding for SEN secondary pu SEN in receipt of individually a resources in Academies	upils with issigned													

Year	2006-07	Local Authority Name				LEA No.	312	Email Addre	ess	bsoo@hillin	gdon.gov.uk		
Contact	Bradley Soo	TEL.	01895277725			Version No.	2	Completion	Date	31/03/2006			
	Table 3b		Place-led fund	ling									
Sorting	Special schools		BES Secondary	SLD Primary	MLD Primary	MLD Secondary	SLD Secondary	BES Primary				(13a) Total	(3a) Total plac
column for		Unit value (£)	12010.61	16680.46	11677.10	8855.10	16680.46	13641.11					led fundi
Authorities own use	(1) School name	(2) DfES number	Places	Places	Places	Places	Places	Places	Places	Places	Places	·	£
	Chantry School	5950	60		I		I					60	720,6
	The Willows School	7002						38				38	
	Meadow High School	7004				182						182	1,611,6
	Hedgewood School	7009			82							82	957,5
	Moorcroft School	7010					68					68	1,134,2
	Grangewood School	7012		81								81	1,351,1

Year	2006-0	Local Authority
		Name
Contact	Bradley Soo	TEL.

	nit value (£)	BES Secondary	SLD Primary	MLD Primary	MLD Secondary	SLD Secondary	BES Primary	(40)		Hydrotherap y			(9)	Therapists
	nit value (£)	278 16						(4a) Total Pupil-	<u>(7)</u> Social				Total Site- specific	
		270.10	514.6	278.16	278.16	514.6	278.16	led Funding					factors	27097
name	(2) DfES number	£	£	£	£	£	£	£	£	£	£	£	£	£
	5950	15,299						15,299	0				0	
	7002						8,067	8,067	0				0	
	7004				45,618			45,618	0				0	1
	7009			22,253				22,253	0				0	
	7010					33,449		33,449	0	12,752			12,752	27,097
	7012		34,735					34,735	0				0	54,193
		5950 7002 7004 7009 7010	5950 15,299 7002 7004 7009 7010	5950 15,299 7002 7004 7009 7010	5950 15,299 7002 7004 7009 22,253 7010 7012 34,735	5950 15,299 7002 45,618 7009 22,253 7010	5950 15,299 7002 45,618 7009 22,253 7010 34,735	5950 15,299 7002 8,067 7004 45,618 7009 22,253 7010 33,449 7012 34,735	5950 15,299 7002 8,067 7004 45,618 7009 22,253 7010 33,449 7012 34,735	5950 15,299 0 7002 8,067 8,067 0 7004 45,618 45,618 0 7009 22,253 22,253 0 7010 33,449 33,449 0 7012 34,735 34,735 0	5950 15,299 0 7002 8,067 8,067 0 7004 45,618 45,618 0 7009 22,253 22,253 0 7010 33,449 33,449 0 12,752 7012 34,735 34,735 0	5950 15,299 0 7002 8,067 8,067 0 7004 45,618 45,618 0 7009 22,253 22,253 0 7010 33,449 33,449 0 12,752 7012 34,735 34,735 0	5950 15,299 0 7002 8,067 8,067 0 7004 45,618 45,618 0 7009 22,253 22,253 0 7010 33,449 33,449 0 12,752 7012 34,735 34,735 0	5950 15,299 0 0 7002 8,067 8,067 0 0 7004 45,618 45,618 0 0 7009 22,253 22,253 0 0 7010 33,449 33,449 0 12,752 12,752 7012 34,735 34,735 0 0 0

Year	2006-07	Local Authority
		Name
Contact	Bradley Soo	TEL.

	Table 3b		ific factors								Budget adju	<u>stments</u>	,	
orting	Special schools		Fixed	FSM	Work related learning	Outreach	Home Tuition	Ex - GM	Teachers Pay Grant	(10) Total School- specific	Prior year adjustments	Transitional provision	(11) Total budget	(12) Minimum Funding
umn for		Unit value (£)	134381	1.76	372.19	20000	20000	22.01		factors			adjustments	Guarantee
horities vn use	(1) School name	(2) DfES number	£	£	£	£	£		£	£	£	£	£	£
	Chantry School	5950	134,381	9,912	9,677	20,000		1,321	15,635	190,926			0	
	The Willows School	7002	134,381	5,046					8,005	147,432			0	
	Meadow High School	7004	134,381	13,878	20,098				34,052	202,409			0	
	Hedgewood School	7009	134,381	6,473		20,000			20,649	181,503			0	
	Moorcroft School	7010	134,381	2,735	6,327				20,536	191,076			0	
	Grangewood School	7012	134,381	7,934		20,000	20,000		30,830	267,339			0	
														_
	Special Total		806,287	45,978	36,102	60,000	20,000	1,321	129,707	1,180,685	0	0	0	

Year	2006-07	Local Authority Name
Contact	Bradley Soo	TEL.

	Table 3b		
Sorting	Special schools		(13) TOTAL BUDGET
column for		Unit value (£)	
Authorities own use	(1) School name	(2) DfES number	£

Chantry School	5950	926,861
The Willows School	7002	673,861
Meadow High School	7004	1,859,655
Hedgewood School	7009	1,161,278
Moorcroft School	7010	1,371,548
Grangewood School	7012	1,653,191

Special Total


7,646,395

S52 EDUCATION BUDGET STATEMENT Table 4: Funding Factors Local Authority LEA No Year 2006-07 Hillingdon 312 Email Address soo@hillingdon.gov.uk 01895 277 725 Completion Date Version No. Contact Bradley Soo Tel. 31/03/2006 Nursery, Primary and Secondary Schools PUPIL-LED FUNDING (1)

	_	
PUPIL COUNT ARRANGEMENTS (2)		
Supply Method of pupil count, count dates and worked example(s) where appropriate:		
Band, Range or Level (3) PRE-SCHOOL PLACE-LED FUNDING TREATED AS PUPIL-LED (NURSERY CLASSES) (7)	Total allocated through factor (5)	% of Nursery. Primary & Secondary budgets (6)
Nursery 3 year olds 1,753.50 2,658.65 Nursery 4 year olds 2,658.65	4661941	
	Nursery: 175,471	
	Primary: 4,486,470	
Method and worked example(s) where appropriate:		
Based on planned places for the financial year. If there is a change in September, it would be based on 5/12ths planned for April and 7/12ths planned for September.		
KS 1 ALTERNATIVE FUNDING ROUTES FROM 1/9/03 (i.e. not by AWPU) (8)		
Class-based 39.33 12,353.00	Nursery: Primary: 485,843	
Ghost funding Ghost funding	Nursery: Primary:	

Method and wo	orked example(s) where app	ropriate:						
Based on number of points, where an average class size for a yeargroup of less than 27 would attract 0.5 points and less than 23 would attract 1 point. Pupil numbers are taken as September 2005 (1/3rd) for Reception and January 2006 (2/3rds) for Reception plus Years 1 and 2. Example:								
Yeargroup	Pupils	Proportion	Points					
Reception (Sept)	26	0.33	0.17					
Reception (Jan)	60	0.67	0.00					
Year 1 (Jan)	44	1.00	1.00					
Year 2 (Jan)	53	1.00	0.50					
Total			1.67					

AGE-WEIGHTED FUNDING (9)						
Key Stage	School Year	Age group (pupils' ages as at 31st August 2006)				Pupil numbers (10a)
_	Nursery					
-	Reception	4	1.07	2,412.59		2,952.00
1	1	5	1.01	2,275.74		3,018.00
	2	6	1.01	2,275.74		3,042.00
	3	7	1	2,253.21		3,138.00
2	4	8	1	2,253.21		3,058.00
2	5	9	1	2,253.21		3,056.00
	6	10	1	2,253.21		2,947.00
	7	11	1.28	2,886.11		2,734.00
3	8	12	1.28	2,886.11	Primary:	 2,731.00
	9	13	1.28	2,886.11	48,399,879.91	2,907.00
4	10	14	1.5	3,376.75	Secondary:	 2,897.00
7	11	15	1.5	3,376.75	43,217,480.15	2,746.00



preceeding the start of the financial year in accordance with the new school funding arrangements, with no more in year adjustments.

LSC GRANT ALLOCATION FUNDING SIXTH FORM PUPILS (11)

FTE Pupils (LSC Funded)

Method and worked example(s) where appropriate:

Allocations notified by Learning and Skills Council.

FUNDING OF SIXTH FORM PUPILS FROM LEA FUNDS (12)

"Top-up"
Re-takes

Method and worked example(s) where appropriate:

Method and worked example(s) where appropriate:

OTHER PLACE-LED FUNDING TREATED AS PUPIL-LED such as in boarding units and hostels (13)

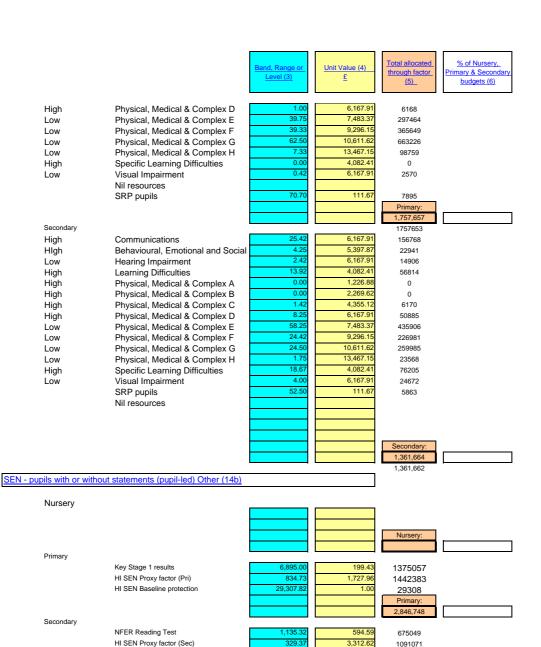


Method and worked example(s) where appropriate:

SEN - pupils with or without statements (pupil-led) (14)

SEN - pupils with or without statements (pupil-led) Named Pupil Individually Assigned Resources (14a)

Nursery High Communications 6.167.9 0 5,397.8 Behavioural, Emotional and Social Hlgh 0 6,167.9 Low Hearing Impairment 0 High Learning Difficulties 0 Physical, Medical & Complex A High 0 Physical, Medical & Complex B 2,269.6 High 0 Physical, Medical & Complex C 4,355.1 High 0 Physical, Medical & Complex D 6.167.9 High Low Physical, Medical & Complex E 7 483 3 3118 9.296.1 Low Physical, Medical & Complex F 0 10.611.62 Low Physical, Medical & Complex G 10612 Low Physical, Medical & Complex H 13,467,1 0 4,082.4 High Specific Learning Difficulties 0 6,167.9 0 Low Visual Impairment Nil resources Primary 13730 High Communications 6,167.91 Hlgh Behavioural, Emotional and Social 5.397.87 52067 6,167.9 Low Hearing Impairment 12336 4,082.4 High Learning Difficulties 14288 1,226.8 0.00 High Physical, Medical & Complex A 0 Physical, Medical & Complex B 2,269.6 High 946 High Physical, Medical & Complex C 12702



Method and worked example(s) where appropriate:

 a) KS1 results based on the number of pupils attaining level 2C or less for reading in the last 4 years. Primary only.

HI SEN Baseline protection

- NFER reading test based on a fixed amount per point: 1 point for scores 78-85,
 2 points for 71-77; and 3 points for 70 or less. Secondary only.
- c) Hi SEN Proxy (Pri): A weighted points score based on whether Hillingdon resident pupils have English as a Foreign Language, are in a low social deprivation category and if they achieved level 1 or lower at Key Stage 1 Maths. Nursery and infant score extrapolated from junior score.
- d) Hi SEN Proxy (Sec): A weighted points score based on whether Hillingdon resident pupils have English as a Foreign Language, are in a low social deprivation category and if they achieved level 2 or lower at Key Stage 2 English.
- Baseline adjustment. If primary allocations are less than a 5% increase or if secondary allocations are less than a 4% increase (or lower than half the value of actual numbers of otherwise unfunded high incidence statements at Jan 06 multiplied by 1.4286.

SEN - Pupils with or without statement (place-led treated as pupil-led) (15)

SEN - pupils with or without statements (place-led treated as pupil-led) Named Pupil Individually Assigned Resources (15a)

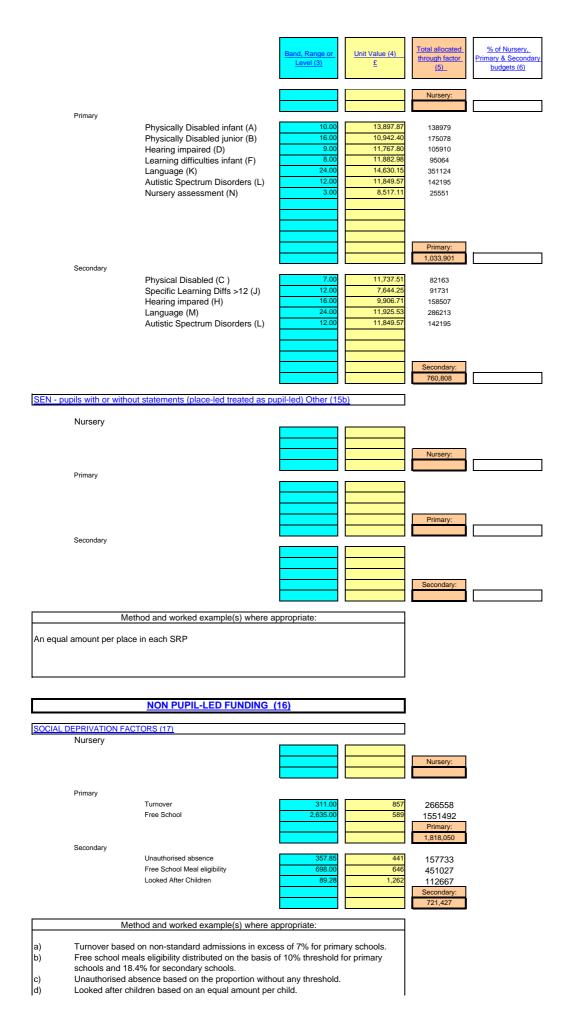
Nursery

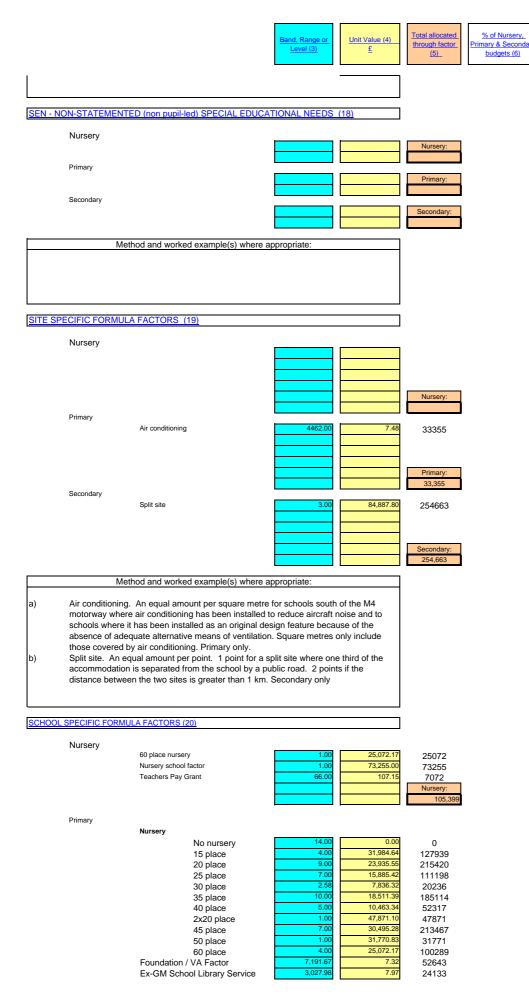


1.0

11931

1.778.05





		Band, Range or Level (3)	Unit Value (4)	Total allocated through factor (5)	% of Nursery, Primary & Secondary budgets (6)
	Fixed factor NQTs Free School Meals Small School Rent and Rates Expanding schools factor Teachers Pay Grant SRP factors PD Primary	66.00 119.00 330,446.00 201.00 944,445.98 40.17 22,658.50	108,404.00 3,656.00 1.76 497.40 1.00 2,253.21 56.17	7154664 435064 581585 99977 944446 90511 1272643	
Secondary	Hydrotherapy pool	1.00	29,375.00	22902 29375 Primary: 11,813,564	
	Rates payable (Community) Fixed factor Small school Opening School Factor Brand new school (a) Brand new school (b) PFI Factor Free School Meals Foundation / VA Factor NQTs Expanding schools factor Teachers Pay Grant Teachers Pay Grant (post-16)	25,000.00 15.58 876.00 1.00 1.00 87.50 1.00 2,692.01 14,015.00 138.25 64.17 14,102.50 3,081.00	1.00 123,283,20 350,81 507,500.00 87,000.00 2,535.00 337,000.00 276.41 6.54 3,657.08 2,886.11 97.93 110.16	25000 1921163 307306 507500 87000 221813 337000 744085 91589 505592 185202 1381054 339391 Secondary: 6,663,695	

	Method and worked example(s) where appropriate:
۵)	A lump our parachael for each primary cabool, dependent on their designated
a)	A lump sum per school for each primary school, dependent on their designated
	size of nursery.
b)	Foundation / VA factor. An equal amount per pupil at such schools.
c)	Ex-GM School Library Service. An equal amount per pupil at such schools (Primary)
d)	Lump sums. An equal amount per primary school and a different equal amount
	per secondary school.
e)	NQTs. An equal amount per full-time equivalent NQT employed by each school on
٠,	PLASC day January 2006.
f)	Free School Meals. For primary schools only, estimated FSM take-up for 2006/07,
	based on actual numbers taken on PLASC day January 2006, adjusted for over or
,	under estimates for 2005. An equal amount per estimated FSM.
3)	An equal amount per place short of the threshold for primary (200 non-nursery places)
	and for secondary (600 places). Different amounts for each sector.
۱)	Rent and rates (primary). Estimated rates payable, adjusted for over or under
	estimates for 2005/06. This will include rents for schoolkeeper houses where the
	property belongs to the Housing Services Group and is used as a service tenancy.
)	Rates payable (community) (secondary). For county and community schools only.
	Based on 80% of the rateable value prevailing on the PLASC day January 2006.
	Any element covered by third party contributions (eg dual use) will not be included.
)	Expanding Schools Factor. To take account of circumstances where schools are obliged
	to expand (where published statutory proposals to expand have been agreed)
	Funding to be based on the KS2 unit value (primary) and KS3 unit value (secondary)
	multiplied by the lowest of:
	The number of extra pupils planned for the admission year, multiplied by the
	proportion of the year.
	2) The new admission number less the number on roll in the January count preceding
	the financial year in last statutory yeargroup for pupils in the school.
	3) In a second or subsequent year of an expansion, the number of pupils admitted
	for the admission year (as at the January count immediately preceding the financial
	year (and September in the case of reception pupils)) compared to the previous
	admission number, multiplied by the proportion of the year.
k)	Opening school factor. This is to recognise the significant additional costs required
•	by new schools in the first year of opening. Based on a 45% increase since
	Barnhill opened in 1999. Applicable for the 1st year of opening.
)	Brand new school factor (a). To recognise the need for a start up grant for books &
,	materials that new schools will have. Based on a 45% increase since Barnhill
	opened in 1999. Applicable for 5 years with effect from 2006/07.
m)	Brand new school factor (b). To recognise the diseconomies of scale for schools
,	that have fewer than 600 pupils. Funding rate to be based on the difference between the
	KS3 unit value and the secondary small schools unit value.
n)	SRP PD Primary: an equal amount per school
0)	Hydrotherapy pool: an amount for each school with a hydrotherapy pool
,	agreed by the LEA as part of the design of the school.
٥)	
0)	Teachers Pay Grant. Transitional factor to mainstream teachers pay grant. Funding based on:
	3
	2006/07 - 1/3rd AWPU + 2/3rd 2005/06 Levels
	2007/08 - 2/3rd AWPU + 1/3rd 2005/06 Levels
\	2008/09 - 100% AWPU.
q)	Teachers Pay Grant (post-16). Transitional factor to mainstream teachers pay grant.
	Funding based on:



Unit Value (4)

Total allocated through factor (5)

% of Nursery, Primary & Secondary budgets (6)

2006/07 - 1/3rd post-16 pupils + 2/3rd 2005/06 Levels 2007/08 - 2/3rd post-16 pupils + 1/3rd 2005/06 Levels

2008/09 - 100% post-16 pupils

PFI Factor. Charges relating to the service element and school fund element of the PFI contract. £337,000 per year until 2024.

BUDGET ADJUSTMENTS (21)

PRIOR YEAR ADJUSTMENTS (22)



Method and worked example(s) where appropriate:

TRANSITIONAL PROVISION (23)



Method and worked example(s) where appropriate:

SRP funding was excluded from the MFG calculations on the proviso that schools were still protected and 4% increases were guaranteed. These allocations reflect that.

ABATEMENT OF Secondary (11-16) FUNDING arising from operation of the LEA's formula (24)

Secondary:

Method and worked example(s) where appropriate:

MINIMUM FUNDING GUARANTEE (25)



Method and worked example(s) where appropriate:

In accordance with DFES requirements.

TOTAL FUNDS AVAILABLE TO MAINSTREAM SCHOOLS (26)

Nursery: 294,600 Primary: 73,206,044 Secondary: 73,453,095

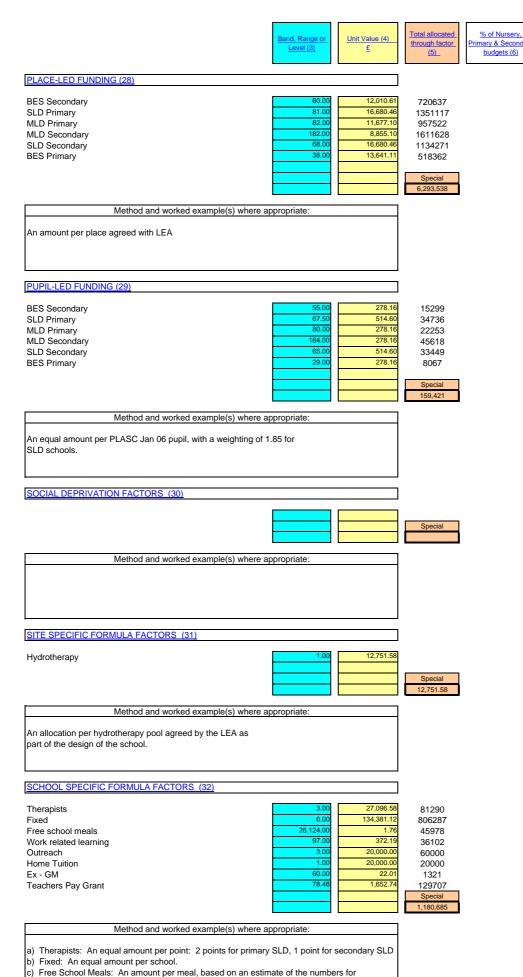
294600

73206037

73453097

Method and worked example(s) where appropriate:

SPECIAL SCHOOLS (27)





2006/07, adjusted for over- or under-estimates from 2005.

Unit Value (4)

Total allocated through factor (5)

% of Nursery,
Primary & Secondary
budgets (6)

d) Work Related Learning: An amount per KS4 pupil. e) Outreach: An allocation dependent on actual agreed provision by the school. Based on a points score: 1 point to each participating school.

f) Home tuition: An allocation dependent on actual agreed provision by the school. Based on a points score: 1 point to each participating school.

g) Foundation: An amount per pupil for Foundation special schools.

h) Teachers Pay Grant. Transitional factor to mainstream teachers pay grant. Funding based on: 2006/07 - 1/3rd Weighted Teacher Banding + 2/3rd 2005/06 Levels 2007/08 - 2/3rd Weighted Teacher Banding + 1/3rd 2005/06 Levels 2008/09 - 100% Weighted Teacher Banding. BUDGET ADJUSTMENTS e.g. prior year adjustments (33) Method and worked example(s) where appropriate: TRANSITIONAL PROVISION (34) Method and worked example(s) where appropriate: MINIMUM FUNDING GUARANTEE (35) Method and worked example(s) where appropriate: TOTAL FUNDS AVAILABLE TO SPECIAL SCHOOLS (36) TOTAL FUNDS AVAILABLE TO ALL SCHOOLS (37)

55 Table 4

154600129

SECTION 52	FDUCATION	RUDGET	STATEMENT

Table 1 - LEA level information

Year	2007-08	Local Authority Name	Hillingdon	LEA No.	312	Email Address	ALekshmanan@hillingdon.gov.uk
Contact	Ajith Lekshmanan / Bradley Soo	TEL.	01895 277 725	Version No.	2	Completion Date	28/04/2006

	Nursery	Primary	Secondary	Special	Gross	Income	Net
	(a)	(b)	(c)	(d)	(e)	(f)	(g)
1 Schools Budget							
1.0.1 Individual Schools Budget	322,746	78,346,448	77,891,558	8,065,340	164,626,092		164,626,092
1.0.2 School Standards Grant - Maintained Schools	17,280	2,888,108	2,119,588	218,757	5,243,734	5,243,734	(0)
1.0.3 School Standards Grant - Pupil Referral Units	0	1,264	13,904	0	15,168	15,168	0
1.0.4 School Development Grant	3,592	3,463,047	5,131,655	202,167	8,800,461	8,800,461	0
1.0.5 Other Standards Fund Allocation - Devolved	3,519	673,216	463,097	16,676	1,156,508	1,156,508	0
1.0.6 Devolved School Meals Grant	1,085	80,968	33,747	6,657	122,457	122,457	0
1.0.7 Targeted School Meals Grant - Devolved	0	0	0	0	0	0	0
1.0.8 Threshold and Performance Pay (Devolved)	0	0	0	0	0	0	0
1.1.1 Support for schools in financial difficulty	0	0	0	0	0	0	0
1.1.2 School-specific contingencies	0	0	0	0	0	0	0
1.1.3 14 - 16 More Practical Learning Options		-	0	0	0	0	0
1.2.1 Provision for pupils with SEN, with and without statements	1,568	300,088	406,370	442,234	1,150,260	0	1,150,260
1.2.2 Provision for pupils with SEN, with and without statements, not included in line 1.2.1	- o	382,097	191,241	4,754	578,092	0	578,092
1.2.3 Support for inclusion	0	0	0	0	0	0	0
1.2.4 Fees for pupils at independent special schools & abroad	0	0	0	4,770,759	4,770,759	0	4,770,759
1.2.5 Fees to independent schools for pupils without statements of SEN	0	0	0	0	0	0	0
1.2.6 SEN transport	0	0	0	0	0	0	0
1.2.7 Contribution to combined budgets	0	0	0	0	0	0	0
1.2.8 Inter-authority recoupment	0	249,873	166,585	927,306	1,343,764	547,051	796,713
1.3.1 Pupil Referral Units	0	37,958	417,541	0	455,499	0	455,499
1.3.2 Behaviour Support Services	0	183,690	138,933	3,799	326,422	0	326,422
1.3.3 Education out of school	0	192,615	145,684	3,983	342,282	0	342,282
1.3.4 Private/voluntary/independent fees for education of children under 5	4,925,392	102,010	1 10,00 1	0,000	4,925,392	860,544	4,064,848
1.4.1 School Meals - nursery, primary and special schools	0	0		0	0	0	0
1.4.2 Free School Meals - eligibility	0	0	0	0	0	0	0
1.4.3 <u>Milk</u>	0	0		0	0	0	0
1.4.4 School Kitchens - repair and maintenance	0	0		0	0	0	0
1.5.1 Insurance	0	0	0	0	0	0	0
1.5.2 Museum Services	0	0	0	0	0	0	0
1.5.3 Library Services - nursery, primary and special schools	0	161,100		4,235	165,335	0	165,335
1.5.4 <u>School admissions</u>	277	105,313	79,863	2,184	187,637	0	187,637
1.5.5 <u>Licences/subscriptions</u>	74	28,063	21,281	582	50,000	50,000	0
1.5.6 Miscellaneous (not more than 0.1% total net SB)	428	162,855	123,499	3,377	290,159	140,000	150,159

SECTIO	N 52 EDUCATION BUDG	ET STATEMENT							Та	ble 1 - LEA le	vel information
Year	2007-08	Loc Aut Nan	hority	Hillingdon		LEA No.	312	Email Addres	s	ALekshmanan@	hillingdon.gov.uk
Contact	Ajith Lekshmanan / Bradley	Soo TEL		01895 277 725		Version No.	2	Completion D	ate	28/04/2006	
	1.5.7 Servicing of schools for 1.5.8 Staff costs - supply cov 1.5.9 Supply cover - long terr 1.5.10 Termination of Employr 1.6.1 School Development G 1.6.2 Other Standards Fund Standards	er (not sickness) m sickness ment Costs rant - Non-Devolved Allocation - Non-Devo pecific grant Grant - Non-Devolve Grant m Revenue (CERA) (5	<u>d</u>		Nursery (a) 7 924 0 0 3,869,501 0 22,505	Primary (b) 2,807 351,788 0 0 195,466 383,820 425,583 88,380 0 2,189,762	Secondary (c) 2,128 266,774 0 0 152,952 297,870 323,932 69,123 0	Special (d) 58 7,294 0 0 0 4,032 7,909 8,637 1,797 0	Gross (e) 5,000 626,780 0 0 352,450 689,599 4,627,653 159,300 0	Income (f) 0 571,240 0 0 352,450 689,599 4,627,653 159,300	Net (g) 5,000 55,540 0 0 0 0 0 0 0 0 0 0
	1.7.2 Prudential borrowing co	<u>osts</u>			0	0	0	0	0	0	0
	1.8.1 TOTAL SCHOOLS BU	<u>DGET</u>			9,168,898	90,894,309	90,068,338	14,902,702	205,034,248	27,359,610	177,674,638
	2 CAPITAL EXPENDITU	RE (excl. CERA)			0	0	0	0	0	0	0
	3 Expenditure covered by	/ LSC Grant - Include			ecorded in individ	lual lines of section	n 52 budget that i	s supported by th	e Learning and	Skills Council.	
	3a.1 <u>SIXTH FORM - Allocati</u> (included in expenditure		unding for	secondary schools			16,199,086		16,199,086	16,199,086	0
	3a.2 <u>SIXTH FORM - Allocati</u> (included in expenditure		unding for	special schools			<u> </u>	545,620	545,620	545,620	0
	3b.1 Sixth form element inclusive statements						0	0	0	0	0
	3b.2 <u>Sixth form element inclustatements</u>	uded at 1.2.2 above fo	or pupils w	ith and without			0	0	0	0	0
	3b.3 <u>Sixth form element incluschools and abroad</u>						0	1,107,775	1,107,775	1,107,775	0
	3b.4 Sixth form element inclu (pupils without stateme		or pupils at	independent schools			0	0	0	0	0
	3c.1 LSC Threshold and Per columns c and d)	formance Pay Costs	(included i	n expenditure at 1.0.1			356,358	0	356,358	356,358	0
	3c.2 <u>LSC Threshold and Percolumns c and d)</u>	formance Pay Costs	(included i	n expenditure at 1.0.8			0	0	0	0	0

Annex to Table 1: Central Expenditure Limit

YEAR	2007-08	Local Authority Name	Hillingdon	LEA No.	312	E-Mail Address:	bsoo@hillingdon.gov.uk
CONTACT	Bradley Soo	TEL.	01895 277 725	Version No.	2	Completion Date:	28/04/06

CENTRAL EXPENDITURE LIMIT

All LSC grant-funded expenditure to be excluded

Calculation of adjustment to Central Expenditure

1.0 2006-07 adjusted Central Expenditure (or legal limit if lower) (F) 10,707,188

Increase in adjusted ISB 2006-07 to 2007-08

2.1 Adjusted ISB 2007-08 (G) 147,525,028

2.2 Adjusted ISB 2006-07 (H) 137,642,363

Calculation of Central Expenditure Limit

3.1 Value of F x (G/H) 11,475,960

3.2 Approved addition to limit

3.3 Approved higher limit (if applicable) 11,475,960

4.1 2007-08 Central Expenditure to which limit applies 11,434,028

5.1 Is the Limit breached?

Year	2007-08	Local Authority Name	Hillingdon			LEA No.	312	Email Address	S	bsoo@hilling	don.gov.uk				
Contact	Bradley Soo	TEL.	01895 277 725			Version No.	2	Completion Da	ate	31/03/2006					
	Nursery / Primary / Seconda	ary schools	<u>(3)</u> Total age- weighted funding	(4) Total Additional Pupil Led Funding	(5) Total LSC Funding	(6) Total Special Educational Needs (pupil	(7) Social Deprivation	(8) Total Special nor statemented (non pupil-led) Educational Needs	(9) Total Site- specific factors	(10) Total School- specific factors	(11) Total budget adjustments	(12) Minimum funding guarantee	(13) TO	TAL BUDGET SH	HARE
	(1) School name	(2) DfES number	£	£	£	£	£	£	£	£	£	£	£	(13a) January 2007 Pupil Count (FTE registered pupils)	(14) £ per pupil
	Nursery Schools	_					T							<u>, </u>	
Place-Led	McMillan Nursery School	1000	0	189,469		13,730	0	0	0	119,547	0	0	322,746	66	4,890
	(25) Total/average Nursery Sc	:hools	0	189,469		13,730	0	0	0	119,547	0	0	322,746	66	4,890
	Primary Schools														
	Belmore Primary School	2000	1,240,732	134,679		138,379	80,107	0	0	217,679	0	0	1,811,575	539	3,361
	Bourne Primary School	2003	500,367	43,061		39,186	0	0	0	181,807	0	0	764,421	218	3,507
	Breakspear Junior School	2004	870,999	0		56,911	0	0	0	162,563	0	0	1,090,473	358	3,046
	Colham Manor Primary School	2010	1,107,292	114,830		131,988	63,577	0	0	197,970	0	0	1,615,657	490	3,297
	Coteford Junior School	2011	642,301	0		274,405	31,386	0	0	212,638	0	0	1,160,730	264	4,397
	Coteford Infant School	2012	386,106	111,108		202,584	13,005	0	0	206,141	0	0	918,945	189	4,862
	Deanesfield Primary School	2016	1,108,788	146,220		325,514	636	0	0	231,744	0	0	1,812,903	496	3,655
	Field End Junior School	2018	868,566	0		46,655	13,351	0	0	181,819	0	0	1,110,391	357	3,110
	Field End Infant School	2019	676,767	180,827		41,045	11,444	0	0	189,449	0	0	1,099,532	330	3,332
	Glebe Primary School	2020	636,120	78,808		193,272	5,553	0	0	180,657	0	0	1,094,410	278	3,937
	Harefield Junior School	2023	547,416	0		78,613	26,702	0	0	153,406	0	1,735	807,872	225	3,591
	Harefield Infant School	2024	343,982	119,691		40,891	17,166	0	0	190,813	0	0	712,543	173	4,119
	Harlyn Primary School	2025	835,419	105,972		68,379	0	0	0	172,672	0	0	1,182,441	365	3,240
	Harmondsworth Primary School	2026	458,956	57,415		42,158	7,629	0	8,483	186,094	0	0	760,735	207	3,675
	Heathrow Primary School	2029	692,491	91,618		48,265	0	0	0	174,837	0	0	1,007,212	301	3,346
	Lady Bankes Junior School	2032	698,259	0		50,061	6,358	0	0	172,860	0	0	927,538	287	3,232
	Lady Bankes Infant School	2033	597,542	146,220		38,761	4,450	0	0	204,863	0	364	992,200	283	3,506
	Longmead Primary School	2034	408,752	43,061		61,506	62,604	0	0	221,516	0	0	797,439	181	4,406
	Minet Junior School	2036	1,031,574	0		79,515	98,730	0	0	200,742	0	0	1,410,561	424	3,327
	Minet Nursery and Infant School	2037	832,074	172,244		75,914	109,779	0	0	227,429	0	0	1,417,440	392	3,616

59 Table 2 2007-08

Table 2 - School level information

SECTION 52 EDUCATION BUDGET STATEMENT Table 2 - School level information

Year	2007-08	Local Authority Name	Hillingdon	LEA No.	312	Email Address	bsoo@hillingdon.gov.uk
Contact	Bradley Soo	TEL.	01895 277 725	Version No.	2	Completion Date	31/03/2006

Nursery / Primary / Secondar	ry schools	(3) Total age- weighted funding	(4) Total Additional Pupil Led Funding	(5) Total LSC Funding	(6) Total Special Educational Needs (pupil	(7) Social Deprivation	(8) Total Special non statemented (non pupil-led) Educational Needs	(9) Total Site- specific factors	(10) Total School- specific factors	(11) Total budget adjustments	(12) Minimum funding guarantee	(13) TO	TAL BUDGET S	HARE
(1) School name	(2) DfES number	£	£	£	£	£	£	£	£	£	£	£	(13a) January 2007 Pupil Count (FTE registered pupils)	(14) £ per pupil
Newnham Junior School	2038	756,650	0		57,266	0	0	0	217,116	0	0	1,031,032	311	3,315
Newnham Infant and Nursery														
School	2039	662,023	104,703		23,461	3,702	0	0	176,462	0	0	970,352	299	3,245
Ryefield Primary School	2048	903,095	106,881		94,358	37,511	0	0	204,884	0	0	1,346,730	403	3,342
West Drayton Primary School	2051	952,370	96,754		137,974	61,154	0	0	196,429	0	22,995	1,467,676	417	3,520
Whitehall Junior School	2052	785,845	0		68,328	33,873	0	0	176,234	0	0	1,064,280	323	3,295
Whiteheath Junior School	2054	822,340	0		70,196	4,450	0	0	170,262	0	0	1,067,248	338	3,158
William Byrd School	2055	998,593	100,476		95,384	33,060	0	27,532	200,766	0	0	1,455,811	440	3,309
Yeading Junior School	2059	1,153,222	0		87,958	73,524	0	0	210,228	0	0	1,524,932	474	3,217
Yeading Infant and Nursery	0000	007.000	470 474		50,000	45.440			044.044			4 000 505	440	0.004
School	2060	897,293	176,471		58,990	45,140	0	0	211,641	0	0	1,389,535	418	3,324
Hermitage Primary School	2061	517,544	43,061		41,405	0	0	0	178,303	·	0	780,313	225	3,468
Brookside Primary School	2062	842,299	117,513		115,538	73,347	0		217,327	0	0	1,366,025	377	3,623
Highfield Primary School	2063	505,306	57,415		59,345	25,084	0	0	169,882	0	0	817,031	225	3,631
Rabbsfarm Primary School	2064	664,084	105,972		120,076	34,565	0		166,684	0	0	1,091,381	295	3,700
Warrender Primary School	2065	505,355	57,415		25,085	0	0	0	167,980	0	0	755,834	225	3,359
Breakspear Infant and Nursery School	2068	654,651	119,057		34,178	0	0	0	169,189	0	0	977,075	301	3,246
Whitehall Infant School	2069	574,633	148,398		55,854	20,345	0	0	189,476	0	0	988,706	275	3,595
Whiteheath Infant and Nursery School	2074	647,279	133,410		56,326	0	0	0	186,304	0	0	1,023,320	303	3,377
Frithwood Primary School	2076	821,242	105,972		67,211	20,360	0	0	176,337	0	0	1,191,121	359	3,318
Cranford Park Primary School	2078	1,562,191	187,232		134,006	129,987	0	0	299,393	0	0	2,312,809	694	3,333
Ruislip Gardens Primary School	2080	756,407	121,869		38,757	36,303	0	0	192,077	0	0	1,145,412	342	3,349
Hillingdon Primary School	2081	1,027,691	75,996		135,893	24,739	0	0	203,360	0	0	1,467,680	442	3,321
Wood End Park Community School	2082	1,830,226	8,583		188,412	228,056	0	0	241,792	0	0	2,497,069	742	3,365
Pinkwell Primary School	2083	1,599,077	137,766		325,878	119,895	0	0	272,489	0	0	2,455,104	694	3,538
Cherry Lane Primary School	2084	886,854	117,513		105,248	91,044	0	0	213,328	0	0	1,413,987	395	3,580

SECTION 52 EDUCATION BUDGET STATEMENT Table 2 - School level information

Year	2007-08	Local Authority Name	Hillingdon	LEA No.	312	Email Address	bsoo@hillingdon.gov.uk
Contact	Bradley Soo	TEL.	01895 277 725	Version No.	2	Completion Date	31/03/2006

Nursery / Primary / Seconda	ary schools	(3) Total age- weighted funding	(4) Total Additional Pupil Led Funding	(5) Total LSC Funding	(6) Total Special Educational Needs (pupil	(7) Social Deprivation	(8) Total Special non statemented (non pupil-led) Educational Needs	(9) Total Site- specific factors	(10) Total School- specific factors	(11) Total budget adjustments	(12) Minimum funding guarantee	<u>(13) TO</u>	TAL BUDGET S	<u>HARE</u>
(1) School name	(2) DfES number	£	£	£	£	£	£	£	£	£	£	£	(13a) January 2007 Pupil Count (FTE registered pupils)	(14) £ per pupil
Bishop Winnington-Ingram CofE					====									
Primary School	3300	860,706	99,567		58,984	0	0	0	171,096	0	0	1,190,352	375	3,174
Holy Trinity CofE Primary School	3302	515,087	57,415		46,041	0	0	0	160,203	0	0	778,745	229	3,401
St Matthew's CofE Primary School	ol 3306	940,940	75,996		76,192	57,227	0	0	184,179	0	0	1,334,534	407	3,279
Dr Triplett's CofE Primary School	3307	1,025,331	90,349		98,277	0	0	0	184,771	0	0	1,398,729	446	3,136
St Swithun Wells RC Primary School	3400	515,062	57,415		15,032	0	0	0	165,620	0	0	753,130	229	3,289
Botwell House RC Primary School	3401	1,370,628	144,171		153,245	0	0	0	210,740	0	0	1,878,784	601	3,126
St Bernadette RC Primary School	3402	1,010,588	78,174		37,377	2,776	0	0	182,874	0	0	1,311,789	435	3,016
St Catherine RC Primary School St Mary's RC Primary School	3403	485,891	57,415		34,470	0	0	0	173,217	0	0	750,993	217	3,461
St Mary's RC Phillary School	3404	429,811	57,415		41,463	16,659	0	0	173,708	0	44,477	763,533	194	3,936
Sacred Heart RC Primary School	3405	1,118,105	114,830		42,074	0	0	0	251,205	0	0	1,526,214	492	3,102
Guru Nanak Sikh Primary School	3409	600,561	50,238		40,092	0	0	0	196,969	0	85,666	973,526	260	3,752
Cowley St Laurence CE Primary School	3410	736,283	134,679		89,209	59,127	0	0	283,297	0	0	1,302,595	334	3,900
Oak Farm Infant School	5200	659,566	147,764		92,706	0	0	0	178,426	0	12,229	1,090,691	313	3,485
Oak Farm Junior School	5201	888,030	0		108,746	5,722	0	0	165,219	0	0	1,167,717	365	3,199
Grange Park Junior School	5202	725,021	0		80,212	57,171	0	0	160,014	0	19,649	1,042,067	298	3,497
Grange Park Infant School	5203	619,067	119,057		144,411	49,711	0	0	159,665	0	0	1,091,911	287	3,805
Hillside Infant School	5204	431,519	114,830		30,814	4,048	0	0	162,086	0	0	743,297	212	3,506
Hillside Junior School	5205	554,714	0		32,463	3,179	0	0	147,212	0	0	737,569	228	3,235
Charville Primary School	5206	957,484	131,867		144,774	55,723	0	0	193,247	0	0	1,483,097	429	3,457
St Andrew's CofE Primary School	5208	505,355	43,061		52,772	1,851	0	0	169,624	0	0	772,663	220	3,512

SECTION 52 EDUCATION BUDGET STATEMENT	Table 2 - School level information

Year	2007-08	Local Authority Name	Hillingdon	LEA No.	312	Email Address	bsoo@hillingdon.gov.uk
Contact	Bradley Soo	TEL.	01895 277 725	Version No.	2	Completion Date	31/03/2006

Nursery / Primary / Secondar	ry schools	(3) Total age- weighted funding	(4) Total Additional Pupil Led Funding	(5) Total LSC Funding	(6) Total Special Educational Needs (pupil	(7) Social Deprivation	(8) Total Special non statemented (non pupil-led) Educational Needs	(9) Total Site- specific factors	(10) Total School- specific factors	(11) Total budget adjustments	(12) Minimum funding guarantee	<u>(13) TO</u>	TAL BUDGET S	HARE
(1) School name	(2) DfES number	£	£	£	£	£	£	£	£	£	£	£	(13a) January 2007 Pupil Count (FTE registered pupils)	(14) £ per pupil
Hayes Park School	5211	1,559,882	133,410		237,487	1,272	0	0	226,980	0	0	2,159,031	678	3,184
Middle Deemed Primary Schoo	ols	0	0		0			0	0	0		0	0	0
(26) Total/average Primary Sch	nools [52,320,406	5,375,865		5,887,969	1,963,082	0	36,016	12,575,995	0	187,115	78,346,448	22,923	3,418
120) Totalia volago i fililariy cor	<u>10010</u>	02,020,100	0,010,000		0,007,000	1,000,002	<u> </u>	00,010	12,010,000	<u> </u>	107,110	70,010,110	22,020	0,410
Secondary Schools														
Ruislip Community High School	4023	490,819	0	0	16,115	985	0	0	709,932	0	0	1,217,851	150	8,119
Bishop Ramsey CofE Voluntary Aided Secondary School	4000	2 224 440	0	4 204 420	66.004	5 000	0	400 400	240.040	0	0	5 000 040	4 005	4.040
Guru Nanak Sikh Voluntary Aided	4600	3,231,419	U	1,394,438	66,881	5,883	0	192,483	348,242	0	0	5,239,346	1,235	4,242
Secondary School	4654	1,287,908	0	364,525	34,836	1,376	0	0	416,910	0	0	2,105,554	431	4,885
Bishopshalt School	5400	3,235,803	0	1,489,614	397,413	12,451	0	0	344,831	0	0	5,480,112	1,231	4,452
Haydon School	5401	5,060,896	0	2,833,325	203,742	6,090	0	0	507,179	0	220,874	8,832,106	1,973	4,476
Vyners School	5402	3,197,585	0	1,034,942	334,781	10,699	0	0	307,507	0	21,973	4,907,487	1,145	4,286
Queensmead School	5403	3,585,430	0	993,187	187,520	14,601	0	0	377,724	0	0	5,158,461	1,215	4,246
Uxbridge High School	5404	3,286,750	0	854,029	219,051	103,496	0	0	384,740	0	0	4,848,066	1,113	4,356
Northwood School	5405	3,012,808	0	1,283,408	332,141	16,735	0	0	339,845	0	0	4,984,938	1,120	4,451
The Hayes Manor School	5406	1,921,228	0	814,261	214,590	140,293	0	0	329,300	0	0	3,419,672	667	5,127
Mellow Lane School	5407	3,793,897	0	1,228,227	760,928	72,951	0	0	411,223	0	0	6,267,226	1,290	4,858
The Douay Martyrs Roman							<u>-</u>					<u>-</u>		
Catholic School	5408	3,967,156	0	1,247,530	183,818	16,884	0	96,242		0	152,033	6,053,976	1,408	4,300
Abbotsfield School	5409	1,856,865	0	276,086	103,688	25,744	0	0	2,2,000	0	0	2,534,442	596	4,252
Swakeleys School	5410	3,086,202	0	680,222	155,441	19,224	0	0	,	0	12,774	4,293,511	1,034	4,152
Harlington Community School	5411	3,874,097	0	762,548	455,458	108,896	0	0	398,759	0	0	5,599,757	1,299	4,311
Barnhill Community High School	5412	4,211,583	0	942,744	301,526	165,119	0	0	786,145	0	291,197	6,698,315	1,410	4,751

SECTION	52 EDUCATION BUDGET ST	Table 2 - School level information					
Year	2007-08	Authority	Hillingdon	LEA No.	312	Email Address	bsoo@hillingdon.gov.uk

Grangewood School

(28) Total/average Special Schools

7012

1,427,018

6,636,690

36,812

172,784

		Name	_							Ĭ	· -				
Contact			01895 277 725	5		Version No.	2	Completion Da	ate	31/03/2006					
								<u> </u>				<u> </u>	•		
	Nursery / Primary / Seconda	ry schools	(3) Total age- weighted funding	(4) Total Additional Pupil Led Funding	(5) Total LSC Funding	(6) Total Special Educational Needs (pupil	(7) Social Deprivation	(8) Total Special non statemented (non pupil-led) Educational Needs	(9) Total Site- specific factors	(10) Total School- specific factors	(11) Total budget adjustments	(12) Minimum funding guarantee	<u>(13) TO</u>	TAL BUDGET SI	HARE
	(1) School name	(2) DfES number	£	£	£	£	£	£	£	£	£	£	£	(13a) January 2007 Pupil Count (FTE registered pupils)	(14) £ per pupil
	Middle Deemed Secondary Sc	hools													
			0	0	0	0			0	0	0		0	0	0
	(27) Total/average Secondary	Schools	49,100,444	0	16,199,086	3,967,927	721,427	0	288,725	6,664,360	0	698,851	77,640,819	17,317	4,484
	Special schools		(3a) Total place-led funding	(4a) Total Pupil- led Funding			(7) Social Deprivation		(9) Total Site- specific factors	(10) Total School- specific factors	(11) Total budget adjustments	(12) Minimum funding guarantee	<u>(13) TO</u>	TAL BUDGET SI	HARE
	(1) School name	(2) DfES number	£	£			£		£	£	£	£	£	(13a) January 2006 Pupil Count (FTE registered pupils)	(14) £ per pupil
		ı	•					7	•			,	T		-
	Chantry School	5950					0	4	0		0			60	16,303
	The Willows School	7002		8,549			0	-	0	,	. 0	·	,	38	18,691
	Meadow High School	7004		50,999			0	4	0	= ,	0			182	10,775
	Hedgewood School	7009		23,583			0		0	.00,000	0		, ,	82	14,928
	Moorcroft School	7010	1,197,990	35,448			0	4	13,514	202,968	0	0	1,449,920	68	21,322

(29) Total All Schools
108,057,540 5,738,118 16,199,086 9,869,626 2,684,509 0 338,254 20,602,254 0 885,966 164,375,353 40,817 4,027

63

0

277,921

1,242,352

13,514

1,741,750

8,065,340

21,503

15,783

81

511

Year 2007-08 Local Authority Name LEA No. 312 Email Address bsoo@hillingdon.gov.uk

Version No. 2

Nursery / Primary / Seconda	ary schools	(3) Total age- weighted funding	(4) Total Additional Pupil Led Funding	(5) Total LSC Funding	(6) Total Special Educational Needs (pupil	(7) Social Deprivation	(8) Total Special non statemented (non pupil-led) Educational Needs	(9) Total Site- specific factors	(10) Total School- specific factors	(11) Total budget adjustments	(12) Minimum funding guarantee	(13) TC	OTAL BUDGET SHARE
(1) School name	(2) DfES number	£	£	£	£	£	£	£	£	£	£	£	(13a) January 2007 Pupil Count (FTE registered pupils) (14) £ per pupil

Completion Date

31/03/2006

Memorandum items

Bradley Soo

Contact

(30) Academy Funding for SEN pupils that would normally be delegated

TEL.

01895 277 725

250,739

- (31) Academy Other Standards Fund
- (32) Academy Schools Development Grant
- (33) Unallocated Other Standards Fund
- (34) Unallocated Schools Development Grant
- (35) Unallocated Targeted School Meals Grant
- (36) Total Targeted School Meals Grant
- (37) Total ISB
- (38) Total Devolved Standards Fund
- (39) Total Schools Development Grant

164,626,092

Year		Local Authority
		Name
Contact	Bradley Soo	TEL.

				1											
								Memo	randum Items						
					T	Gra	nts	Т	T		Г	Other			
	Nursery / Primary / Seconda	ry schools	MFG VARIATION APPLIED?	(15) SCHOOL STANDARDS GRANT	(16a) SCHOOL DEVELOPMENT GRANT	(16b) OTHER STANDARDS FUND ALLOCATION	(17) DEVOLVED SCHOOL MEALS GRANT	(18) TARGETED SCHOOL MEALS GRANT	(19) THRESHOLD AND PERFORMANCE PAY	(20) SUPPORT FOR SCHOOLS IN FINANCIAL DIFFICULTY	(21) NOTIONAL SEN BUDGET	(22) LSC Pupils (Jan 2007)	(23) SCHOOL OPENING / CLOSING	(24) DATE OPENING / CLOSING	
	(1) School name	(2) DfES number		£	£	£	£	£	£	£	£	£	C OR O	dd mmm yy	
	Nursery Schools														
Place-Led	McMillan Nursery School	1000 N	No Variation Applied	17,280	3,592	3,519	1,085	0	0	0	13,730			i	
	(25) Total/average Nursery Sc	<u>hools</u>		17,280	3,592	3,519	1,085	0	0	0	13,730				
_	Primary Schools														
	Belmore Primary School	2000 N	No Variation Applied	59,256	97,853	19,920	1,339	0	0	0	138,379			i	
	Bourne Primary School	2003 N	No Variation Applied	36,018	20,893	2,933	1,180	0	0	0	39,186				
	Breakspear Junior School	2004 N	No Variation Applied	35,584	30,224	1,955	1,204	0	0	0	56,911			l	
	Colham Manor Primary School	2010 N	No Variation Applied	54,768	87,680	10,860	1,313	0	0	0	131,988			i	
	Coteford Junior School	2011 N	No Variation Applied	30,304	57,754	4,416	1,174	0	0	0	316,742				
	Coteford Infant School	2012 N	No Variation Applied	40,179	18,259	3,019	1,193	0	0	0	214,459				
	Deanesfield Primary School	2016 N	No Variation Applied	54,900	37,826	8,912	1,314	0	0	0	325,514				
	Field End Junior School	2018 N	No Variation Applied	36,904	31,964	3,602	1,212	0	0	0	46,655				
	Field End Infant School	2019 N	No Variation Applied	49,340	20,088	6,499	1,272	0	0	0	41,045				
	Glebe Primary School	2020 N	No Variation Applied	36,464	29,667	3,331	1,209	0	0	0	193,272				
	Harefield Junior School	2023 N	No Variation Applied	26,608	61,786	1,704	1,153	0	0	0	78,613				
	Harefield Infant School	2024 N	No Variation Applied	37,164	12,912	1,901	1,186	0	0	0	40,891				
	Harlyn Primary School	2025 N	No Variation Applied	43,240	27,265	7,123	1,248	0	0	0	68,379				
	Harmondsworth Primary School	2026 N	No Variation Applied	34,539	22,526	2,226	1,174	0	0	0	42,158				
	Heathrow Primary School	2029 N	No Variation Applied	38,488	24,623	4,072	1,221	0	0	0	48,265				
	Lady Bankes Junior School	2032 N	No Variation Applied	31,448	31,569	3,090	1,181	0	0	0	50,061			i	
	Lady Bankes Infant School	2033 N	No Variation Applied	45,167	20,222	3,808	1,245	0	0	0	38,761				
	Longmead Primary School	2034 N	No Variation Applied	27,796	105,589	7,437	1,160	0	0	0	61,506				
	Minet Junior School	2036 N	No Variation Applied	39,984	122,055	20,147	1,229	0	0	0	79,515				
	Minet Nursery and Infant School	2037 N	No Variation Applied	57,536	121,656	33,872	1,319	0	0	0	75,914				

Year	2007-08	Local Authority Name
Contact	Bradley Soo	TEL.

							Memo	randum Items					
						Other							
Nursery / Primary / Seconda	Nursery / Primary / Secondary schools MFG VARIATIC APPLIED?		(15) SCHOOL STANDARDS GRANT	(16a) SCHOOL DEVELOPMENT GRANT	(16b) OTHER STANDARDS FUND ALLOCATION	(17) <u>DEVOLVED</u> <u>SCHOOL</u> <u>MEALS GRANT</u>	(18) TARGETED SCHOOL MEALS GRANT	(19) THRESHOLD AND PERFORMANCE PAY	(20) SUPPORT FOR SCHOOLS IN FINANCIAL DIFFICULTY	(21) NOTIONAL SEN BUDGET	(22) LSC Pupils (Jan 2007)	(23) SCHOOL OPENING / CLOSING	(24) DATE OPENING CLOSING
(1) School name	(2) DfES number		£	£	£	£	£	£	£	£	£	C OR O	dd mmm y
Newnham Junior School	2038	No Variation Applied	31,448	31,580	3,104	1,181	0	0	0	57,266			
Newnham Infant and Nursery School	2039	No Variation Applied	54,575	16,759	6,619	1,265	0	0	0	23,461			
Ryefield Primary School	2048	No Variation Applied	45,528	36,515	7,654	1,261	0	0	0	94,358			
West Drayton Primary School	2051	No Variation Applied	51,085	204,118	17,338	1,279	0	0	0	137,974			
Whitehall Junior School	2052	No Variation Applied	34,528	38,253	10,838	1,198	0	0	0	68,328			
Whiteheath Junior School	2054	No Variation Applied	33,824	30,363	1,810	1,194	0	0	0	70,196			
William Byrd School	2055	No Variation Applied	50,500	79,633	18,044	1,289	0	0	0	95,384			
Yeading Junior School	2059	No Variation Applied	43,152	99,891	24,408	1,247	0	0	0	87,958			
Yeading Infant and Nursery School	2060	No Variation Applied	66,744	32,374	29,667	1,339	0	0	0	58,990			
Hermitage Primary School	2061	No Variation Applied	34,036	19,253	3,572	1,183	0	0	0	41,405			
Brookside Primary School	2062	No Variation Applied	45,176	77,161	18,903	1,259	0	0	0	115,538			
Highfield Primary School	2063	No Variation Applied	33,733	28,656	2,136	1,182	0	0	0	59,345			
Rabbsfarm Primary School	2064	No Variation Applied	37,872	63,711	8,645	1,217	0	0	0	120,076			
Warrender Primary School	2065	No Variation Applied	33,816	18,271	3,100	1,183	0	0	0	25,085			
Breakspear Infant and Nursery School	2068	No Variation Applied	48,215	16,535	4,335	1,266	0	0	0	34,178			
Whitehall Infant School	2069	No Variation Applied	43,149	18,998	11,068	1,240	0	0	0	55,854			
Whiteheath Infant and Nursery School	2074	No Variation Applied	48,079	17,319	2,444	1,265	0	0	0	56,326			
Frithwood Primary School	2076	No Variation Applied	43,152	30,300	10,448	1,247	0	0	0	67,211			
Cranford Park Primary School	2078	No Variation Applied	72,808	114,470	46,379	1,416	0	0	0	134,006			_
Ruislip Gardens Primary School	2080	No Variation Applied	41,348	28,654	7,442	1,237	0	0	0	38,757			
Hillingdon Primary School	2081	No Variation Applied	50,896	52,987	12,085	1,291	0	0	0	135,893			
Wood End Park Community School	2082	No Variation Applied	80,424	272,819	50,228	1,441	0	0	0	188,412			
Pinkwell Primary School	2083	No Variation Applied	73,072	152,392	37,345	1,417	0	0	0	325,878			
Cherry Lane Primary School	2084	No Variation Applied	48,643	108,275	11,578	1,268	0	0	0	105,248			

Year	2007-08	Local Authority Name
		1441110
Contact	Bradley Soo	TEL.

							Memo	randum Items					
					Gra	nts			Other				
Nursery / Primary / Secondary	y schools	MFG VARIATION APPLIED?	(15) SCHOOL STANDARDS GRANT	(16a) SCHOOL DEVELOPMENT GRANT	(16b) OTHER STANDARDS FUND ALLOCATION	(17) DEVOLVED SCHOOL MEALS GRANT	(18) TARGETED SCHOOL MEALS GRANT	(19) THRESHOLD AND PERFORMANCE PAY	(20) SUPPORT FOR SCHOOLS IN FINANCIAL DIFFICULTY	(21) NOTIONAL SEN BUDGET	(22) LSC Pupils (Jan 2007)	(23) SCHOOL OPENING / CLOSING	(24) DATE OPENING CLOSING
(1) School name	(2) DfES number		£	£	£	£	£	£	£	£	£	C OR O	dd mmm y
Bishop Winnington-Ingram CofE Primary School	3300	No Variation Applied	46,453	26,132	4,604	1,260	0	0	0	58,984			
,			·	,		,		-	0	,			
Holy Trinity CofE Primary School	3302	No Variation Applied	31,932	19,939	3,073	1,183	0	0	0	46,041			
St Matthew's CofE Primary School	3306	No Variation Applied	47,816	117,962	9,550	1,274	0	0	0	76,192			
Dr Triplett's CofE Primary School	3307	No Variation Applied	51,188	35,948	12,948	1,292	0	0	0	98,277			
St Swithun Wells RC Primary													
School	3400	No Variation Applied	33,689	17,689	1,430	1,185	0	0	0	15,032			
Botwell House RC Primary School	3401	No Variation Applied	64,404	42,944	13,245	1,368	0	0	0	153,245			
St Bernadette RC Primary School	3402	No Variation Applied	52,397	32,004	6,277	1,289	0	0	0	37,377			
St Catherine RC Primary School	3403	No Variation Applied	36,473	18,283	6,979	1,179	0	0	0	34,470			
St Mary's RC Primary School	3404	No Variation Applied	29,072	22,412	3,596	1,167	0	0	0	41,463			
Sacred Heart RC Primary School	3405	No Variation Applied	54,900	36,640	3,857	1,314	0	0	0	42,074			
Guru Nanak Sikh Primary School	3409	No Variation Applied	44,606	26,686	6,488	1,206	0	0	0	40,092			
Cowley St Laurence CE Primary School	04.0	Manyadaga Asar	40.5	07.000		4		_	_	00.000			
Oak Farm Infant School		No Variation Applied No Variation Applied	40,644 49,695		5,355 5,736	1,233 1,272	0	0	0	89,209 92,706			
Oak Farm Infant School Oak Farm Junior School		No Variation Applied No Variation Applied	49,695 36,200	18,377 35,948	5,736 4,288	1,272	0	-	0	· · · · · ·			
Grange Park Junior School		No Variation Applied	31,624		17,929	1,200	0		0				
Grange Park Infant School		No Variation Applied	48,257		21,723	1,762	0						
Hillside Infant School		No Variation Applied	43,512		8,303	1,201	0	0	0	30,814			
Hillside Junior School		No Variation Applied	27,224		6,553	1,157	0		0				
Charville Primary School		No Variation Applied	49,312		15,233	1,282	0	_	0	144,774			
St Andrew's CofE Primary School		No Variation Applied	34,636		1,299	1,180	0	0	0	52,772			

Year	2007-08	Local Authority Name
Contact	Bradley Soo	TEL.

						Memo	randum Items					
				Gra	nts					Other		
Nursery / Primary / Secondary	y schools MFG VARIATION APPLIED?	(15) SCHOOL STANDARDS GRANT	(16a) SCHOOL DEVELOPMENT GRANT	(16b) OTHER STANDARDS FUND ALLOCATION	(17) <u>DEVOLVED</u> <u>SCHOOL</u> <u>MEALS GRANT</u>	(18) TARGETED SCHOOL MEALS GRANT	(19) THRESHOLD AND PERFORMANCE PAY	(20) SUPPORT FOR SCHOOLS IN FINANCIAL DIFFICULTY	(21) NOTIONAL SEN BUDGET	(22) LSC Pupils (Jan 2007)	(23) SCHOOL OPENING / CLOSING	(24) DATE OPENING CLOSIN
(1) School name	(2) DfES number	£	£	£	£	£	£	£	£	£	C OR O	dd mmm
Hayes Park School	5211 No Variation Applied	72,583	81,280	14,733	1,409	0	0	0	237,487			
Tayoo . an oonoo	52 i i jivo variation Applied	12,363	01,200	14,733	1,409	0	0	<u> </u>	231,401			<u> </u>
Middle Deemed Primary School	ls											
	No Variation Applied											
(26) Total/average Primary Scho	<u>ools</u>	2,888,108	3,463,047	673,216	80,968	0	0	0	5,942,181			
Secondary Schools Ruislip Community High School	4023 No Variation Applied	27,900	22,535	2,786	1,575	0	0	0	16,115	0		
Bishop Ramsey CofE Voluntary Aided Secondary School	4600 No Variation Applied	142,910	239,283	16,265	2,118	0	0	0	66,881	310		
Guru Nanak Sikh Voluntary Aided Secondary School	4654 No Variation Applied			1,288	1,716	0	0		34,836	68		
Bishopshalt School	5400 No Variation Applied			15,990	2,116		0	·	397,413	305		
Haydon School	5401 No Variation Applied		· · · · · · · · · · · · · · · · · · ·	11,024	2,487	0	-	-	200,1 12	520		
Vyners School	5402 No Variation Applied			9,331	2,073	0	0	Ŭ	334,781	230		
Queensmead School	5403 No Variation Applied			18,703	2,108	0		, , ,	101,020	200		
Uxbridge High School Northwood School	5404 No Variation Applied			38,410	2,057	0	0		210,001	175 263		-
The Hayes Manor School	5405 No Variation Applied 5406 No Variation Applied		209,883 374,009	20,929 88,265	2,060 1,834	0		·	002,111	130		
Mellow Lane School	5406 No Variation Applied 5407 No Variation Applied		· · · · · · · · · · · · · · · · · · ·	88,265 31,451	2,145	0	Ŭ	Ŭ	,	205		
The Douay Martyrs Roman Catholic School	5407 No Variation Applied			40,129	2,145	0	0	0	183,818	205		
Abbotsfield School	5409 No Variation Applied		180,743	11,513	1,798	0	0	0		70		
Swakeleys School	5410 No Variation Applied	121,604	206,328	22,550	2,017	0	0	0	· · · · · · · · · · · · · · · · · · ·	151		
Harlington Community School	5411 No Variation Applied		256,191	52,408	2,150	0	0	0		190		
								1	1	1		

Year	2007-08	Local Authority Name
Contact	Bradley Soo	TEL.

ſ								Memo	randum Items					
						Gra	nts					Other		
_	Nursery / Primary / Secondar	y schools	MFG VARIATION APPLIED?	(15) SCHOOL STANDARDS GRANT	(16a) SCHOOL DEVELOPMENT GRANT	(16b) OTHER STANDARDS FUND ALLOCATION	(17) <u>DEVOLVED</u> <u>SCHOOL</u> <u>MEALS GRANT</u>	(18) TARGETED SCHOOL MEALS GRANT	(19) THRESHOLD AND PERFORMANCE PAY	(20) SUPPORT FOR SCHOOLS IN FINANCIAL DIFFICULTY	(21) NOTIONAL SEN BUDGET	(22) LSC Pupils (Jan 2007)	(23) SCHOOL OPENING / CLOSING	(24) DATE OPENING / CLOSING
	(1) School name	(2) DfES number		£	£	£	£	£	£	£	£	£	C OR O	dd mmm yy
L	Middle Deemed Secondary Sch	nools			<u> </u>				I			I	I.	I.
	aas 200aa., 00.		No Variation Applied											
ш-	-		1,		ĮĮ								!	!
	(27) Total/average Secondary S	Schools I	[2,119,588	4,928,635	451,226	32,659	0	0	0	3,967,929	3,298	Ī	
	, , , , , , , , , , , , , , , , , , , ,				.,===,000	,220	2_,000		<u> </u>	<u>~</u>	2,22.,020	2,200	4	
Γ								Memo	randum Items					
						Gra	nts					Other		
	Special schools			(15) SCHOOL STANDARDS GRANT	(16a) SCHOOL DEVELOPMENT GRANT	(16b) OTHER STANDARDS FUND ALLOCATION	(17) <u>DEVOLVED</u> <u>SCHOOL</u> <u>MEALS GRANT</u>	(18) TARGETED SCHOOL MEALS GRANT	(19) THRESHOLD AND PERFORMANCE PAY	(20) SUPPORT FOR SCHOOLS IN FINANCIAL DIFFICULTY			(23) SCHOOL OPENING / CLOSING	(24) DATE OPENING / CLOSING
	(1) School name	(2) DfES number		£	£	£	£	£	£	£			C OR O	dd mm yy
	Chantry School	5050		26.405	46 474	969	1.400	0	^	^	1			I
	The Willows School	5950 7002		36,165 31,552	46,174 21,219	969	1,100 1,085	0	0					
_	Meadow High School	7002		45,340	53,167	5,708	1,085	0	0					
_	Hedgewood School	7004		36,040	27,667	1,595	1,157	0	0					
_	Moorcroft School	7010		34,720	26,979	4,110	1,103	0	0					
	Grangewood School	7010		34,940	26,960	3,379	1,103	0	0					
	(28) Total/average Special Sch			218,757	202,167	16,676	6,657	0]			<u>'</u>
	(29) Total All Schools			5,243,734	8,597,441	1,144,637	121,368	0	0	0	9,923,840	3,298		

Year	2007-08	Local Authority Name
Contact	Bradley Soo	TEL.

Nursery / Primary / Secondary schools			Memorandum Items											
					Gra	ints	Other							
		MFG VARIATION APPLIED?	(15) SCHOOL STANDARDS GRANT	(16a) SCHOOL DEVELOPMENT GRANT	(16b) OTHER STANDARDS FUND ALLOCATION	(17) <u>DEVOLVED</u> <u>SCHOOL</u> MEALS GRANT	(18) TARGETED SCHOOL MEALS GRANT	(19) THRESHOLD AND PERFORMANCE PAY	(20) SUPPORT FOR SCHOOLS IN FINANCIAL DIFFICULTY	(21) NOTIONAL SEN BUDGET	(22) LSC Pupils (Jan 2007)	(23) SCHOOL OPENING / CLOSING	(24) DATE OPENING / CLOSING	
(1) School name	(2) DfES number		£	£	£	£	£	£	£	£	£	C OR O	dd mmm yy	

(39) Total Schools Development Grant

Memorandum items			
(30) Academy Funding for SEN pupils that would normally be delegated			
(31) Academy Other Standards Fund	11,871		
(32) Academy Schools Development Grant	203,020		
(33) Unallocated Other Standards Fund	0		
(34) Unallocated Schools Development Grant	0		
(35) Unallocated Targeted School Meals Grant		0	
(36) Total Targeted School Meals Grant		0	
(37) Total ISB			
(38) Total Devolved Standards Fund	1,156,508		

8,800,461

SECTION	52 EDUCA	ATION BUDGET STATEME	NT							Та	ble 3a - Sch	ool level in	formation			
'ear		2007-08	Local Authority Name	Hillingdon			LEA No.	312	Email Address		bsoo@hillingdon.gov.uk					
Contact	Bradley So	00	TEL.	01895 277 7	7 725 Version No.				Completion	Date	31/03/2006					
		Table 3a		Pupils funde	ed by year/ag	e groups - ag	ge-weighted fur	<u>nding</u>	<u> </u>		<u> </u>					l
		Nursery / Primary / Secondary schools		nursery 3 yr	nursery 4 yr		Year 1	Year 2	Year 3	Year 4	Year 5	Year 6	Year 7	Year 8	Year 9	Year 1
				olds olds		Reception	Key St	Stage 1 Key S		Stage 2		Key Stage 3			Ke	
		Unit valu	ue Nursery (£)													
	0 1	Unit valu	ue Primary (£)			2605.05	2457.29	2457.29	2432.96	2432.96	2432.96	2432.96				
Place-Led or	Sorting column for Authorities own use	Unit value S	Secondary (£)										3272.12	3272.12	3272.12	3828
Pupil-Led Funding		(1) School name	(2) DfES number	<u>Pupils</u>	<u>Pupils</u>	<u>Pupils</u>	<u>Pupils</u>	<u>Pupils</u>	<u>Pupils</u>	<u>Pupils</u>	<u>Pupils</u>	<u>Pupils</u>	<u>Pupils</u>	<u>Pupils</u>	<u>Pupils</u>	Pupils
		Nursery														
lace-Led		McMillan Nursery School	1000	66												
		Nursery Total Primary		66	0											
		Belmore Primary School	2000	35		66						73				
		Bourne Primary School	2003			30						32				
		Breakspear Junior School	2004	0		0		_				88				
		Colham Manor Primary School	2010	40		57				76		78				
		Coteford Junior School Coteford Infant School	2011 2012	0 35		0 52	0 47	0 55		59 0		74 0				
		Deanesfield Primary School	2012	45		50	50	70		64	63	81				
		Field End Junior School	2018	0		0		0		94	93	96				
		Field End Infant School	2019	60		90	85	95		0	0	0				
		Glebe Primary School	2020	20		40	36		38	48		33				
		Harefield Junior School	2023	0		0		0				56				
		Harefield Infant School	2024	35		33				_		0				
		Harlyn Primary School	2025	25		35				53		54				
		Harmondsworth Primary School Heathrow Primary School	2026 2029	20 20		15 40				29 40		28 41				
		Lady Bankes Junior School	2029	0		0		40		71	69	81				
		Lady Bankes Infant School	2032	45		86		,		0	09	0				
		Longmead Primary School	2034	15		22	19	26		29	Ū	27				
		Minet Junior School	2036			0	0	0		108		103				
		11. (1)					440	400	_	_		_				

Minet Nursery and Infant School

71 Table 3a 2007-08

		T-1-1- 0-		Don't la Comple	1.1		and the last and the second	- Paris								
		Table 3a		Pupils funde	ed by year/ag	<u>je groups - ag</u>	<u>ge-weighted fur</u>	nding			I					
							Year 1	Year 2	Year 3	Year 4	Year 5	Year 6	Year 7	Year 8	Year 9	Year 10
		Nursery / Primary / Secondary	schools	nursery 3 yr olds	nursery 4 yr olds	Reception	Key Sta	age 1		Key S	tage 2			Key Stage 3		Key St
		Unit valu	e Nursery (£)													
			e Primary (£)			2605.05	2457.29	2457.29	2432.96	2432.96	2432.96	2432.96				
Place-Led or	Sorting		Secondary (£)			2000.00	2101:20	2 107 .20	2 102.00	2 102.00	2 102.00	2 102.00	3272.12	3272.12	3272.12	3828.38
Pupil-Led Funding	column for Authorities own use	(1) School name	(2) DfES number	<u>Pupils</u>	<u>Pupils</u>	<u>Pupils</u>	<u>Pupils</u>	<u>Pupils</u>	<u>Pupils</u>	<u>Pupils</u>	<u>Pupils</u>	<u>Pupils</u>	Pupils Pupils	Pupils Pupils	Pupils Pupils	Pupils
		Newnham Junior School	2038	0		0	0	0	90	71	86	64				
		Newnham Infant and Nursery Scho	2039	35		90		88	0	0	0	0				
		Ryefield Primary School	2048	35		30		60	50	70	56	55				
		West Drayton Primary School	2051	30		48		57	58	57	60	59				
		Whitehall Junior School	2052	0		0		0	67	80	94	82				
		Whiteheath Junior School	2054	0		0	0	0	90	87	81	80				
		William Byrd School	2055	35		60	60	60	56	57	52	60				
		Yeading Junior School	2059	0		0	0	0	120	126	123	105				
		Yeading Infant and Nursery School	2060	60		119	119	120	0	0	0	0				
		Hermitage Primary School	2061	15		30	30	30	30	30	30	30				
		Brookside Primary School	2062	35		46	48	47	53	55	41	52				
		Highfield Primary School	2063	20		30		30	30	30	28	30				
		Rabbsfarm Primary School	2064	25		32	32	37	31	50	51	37				
		Warrender Primary School	2065	20		30		29	30	29	30	27				
		Breakspear Infant and Nursery Sci	2068	40		90		90	0	0	0	0				
		Whitehall Infant School	2069	45		64		88	0	0	0	0				
		Whiteheath Infant and Nursery Scl	2074	45		90		83	0	0	0	0				
		Frithwood Primary School	2076	25		39		40	55	52	53	56				
		Cranford Park Primary School	2078	60		89		91	86	88	96	95				
		Ruislip Gardens Primary School	2080	35		41		55	39	37	50	40				
		Hillingdon Primary School	2081	25		60		59	56	63	60	62				
		Wood End Park Community School	2082	0		114		106	115	89	93	111				
		Pinkwell Primary School	2083	45		90		82	99	95	83	93				
		Cherry Lane Primary School	2084	35		50		60	55	52	57	48				
		Bishop Winnington-Ingram CofE P	3300 3302	25 20		40 30		52 30	55 30	49 32	59 28	53 30				
		Holy Trinity CofE Primary School St Matthew's CofE Primary School	3302	25		51		60	60	59	28 55	43				
		Dr Triplett's Cofe Primary School	3306	30		60		60	60	60	59	58				
		St Swithun Wells RC Primary School	3400	20		30		30	30	27	32	32				
	-	Botwell House RC Primary School	3400	45		80		90	70	82	32 77	77				
		St Bernadette RC Primary School	3401	25		60		53	59	61	59	58				
		St Catherine RC Primary School	3402	20		30		30	27	26	28	27				
	-	St Mary's RC Primary School	3404	20		30		24	21	22	25	22				
	-	Sacred Heart RC Primary School	3404	40		90		60	60	57	64	61				
	-	Guru Nanak Sikh Primary School	3409	18		60		30	30	29	30	33				

		Table 3a		Pupils funde	d by year/ag	e groups - ag	ge-weighted fur	nding								
							Year 1	Year 2	Year 3	Year 4	Year 5	Year 6	Year 7	Year 8	Year 9	Year 10
		Nursery / Primary / Secondary	schools	nursery 3 yr olds	nursery 4 yr olds	Reception	Key Sta	ige 1		Key St	age 2			Key Stage 3		Key Sı
		Unit value	e Nursery (£)													
	O a setim as	Unit valu	e Primary (£)			2605.05	2457.29	2457.29	2432.96	2432.96	2432.96	2432.96				
Place-Led or	Sorting column for	Unit value S	econdary (£)										3272.12	3272.12	3272.12	3828.38
Pupil-Led Funding	Authorities own use	(1) School name	(2) DfES number	<u>Pupils</u>	<u>Pupils</u>	<u>Pupils</u>	<u>Pupils</u>	<u>Pupils</u>	<u>Pupils</u>	<u>Pupils</u>	<u>Pupils</u>	<u>Pupils</u>	<u>Pupils</u>	<u>Pupils</u>	<u>Pupils</u>	<u>Pupils</u>
		Cowley St Laurence CE Primary S	3410	35		39	42	45	50	49	36	38				
		Oak Farm Infant School	5200	50		90	83	90	0	0	0	0				
		Oak Farm Junior School	5201	0		0	0	0	90	90	90	95				
		Grange Park Junior School	5202	0		0	0	0	75	89	70	64				
		Grange Park Infant School	5203	40		82		81	0	0	0	0				
		Hillside Infant School Hillside Junior School	5204 5205	40		60	57 0	55 0	0 55	0 59	0 59	0 55				
		Charville Primary School	5205	40		51	ŭ	40	60	68	59 57	59				
		St Andrew's CofE Primary School	5208	15		30		29	27	29	30	30				
		Hayes Park School	5211	45		90		88	92	93	90	90				
		Middle Deemed Primary														
		Primary Total		1,688	0	2,971	2,952	3,018	3,042	3,138	3,058	3,056	0	0	0	0
		Funding for SEN primary pupils in receipt of individually assign resources in Academies														
ı	г	Secondary														
		Ruislip Community High School	4023										150	0	0	0
		Bishop Ramsey CofE Voluntary Ai	4600										186	186	185	184
		Guru Nanak Sikh Voluntary Aided Bishopshalt School	4654 5400										61 185	61 186	61 185	119 186
		Haydon School	5401										300	303	299	301
		Vyners School	5402										184	181	184	181
		Queensmead School	5403										180	180	180	240
		Uxbridge High School	5404										170	199	178	189
		Northwood School	5405										110	181	191	185
		The Hayes Manor School	5406										70	80	92	117
		Mellow Lane School	5407										210	214	223	211
		The Douay Martyrs Roman Cathol	5408										215	247	197	233
		Abbotsfield School	5409										90	77	115	122
		Swakeleys School	5410										175	176	178	176

		Table 3a		Pupils funde	ed by year/ag	je groups - a	ge-weighted fur	ıding								
							Year 1	Year 2	Year 3	Year 4	Year 5	Year 6	Year 7	Year 8	Year 9	Year 10
		Nursery / Primary / Secondary	y schools	nursery 3 yr olds	nursery 4 yr olds	Reception	Key Sta	ge 1		Key S	tage 2			Key Stage 3		Key Si
		Unit valu	ie Nursery (£)													
	Sorting	Unit valu	ue Primary (£)			2605.05	2457.29	2457.29	2432.96	2432.96	2432.96	2432.96				
Place-Led or	column for	Unit value S	Secondary (£)										3272.12	3272.12	3272.12	3828.38
Pupil-Led Funding	Authorities own use	(1) School name	(2) DfES number	<u>Pupils</u>	<u>Pupils</u>	<u>Pupils</u>	<u>Pupils</u>	<u>Pupils</u>	<u>Pupils</u>	<u>Pupils</u>	<u>Pupils</u>	<u>Pupils</u>	<u>Pupils</u>	<u>Pupils</u>	<u>Pupils</u>	<u>Pupils</u>
		Harlington Community School	5411										224	221	223	223
		Barnhill Community High School	5412										240	242	240	240
	-	Middle Deemed Secondary	1		,,,,,,,,,,,,,,,,,,,,,,,,,,,,,,,,,,,,,,,			,,,,,,,				,				
		Secondary Total							0	0	0	0	2,750	2,734	2,731	2,907
		Funding for SEN secondary pu SEN in receipt of individually a resources in Academies														

Year	2007-08	Local Authority Name
Contact	Bradley Soo	TEL.

		Table 3a							Additional Pupil	Led Funding					_	LSC Funding
				Year 11	Dataliaa	(22)			Pre-School Place Led Funding	KS1 Alterna Rou		Difference in Funding Pupils	LEA "Top-	Other Place		LSC Grant Allocation
		Nursery / Primary / Secondary		tage 4	Retakes (Year 12+)	LSC Pupils (Jan 2007)	(13a)		Treated as Pupil- Led (Nursery Classes)	Class -Based	Ghost- Funding	educated additionally at FE colleges	up" for Sixth Form Pupils	led Funding (treated as Pupil Led)	_(4)	Funding Sixth Form Pupils
		Unit value	e Nursery (£)				Total	(3)							Total	
		Unit valu	e Primary (£)				January 2007 Pupil	Total age- weighted	2870.74						Additional Pupil Led	
Place-Led or	Sorting	Unit value S	econdary (£)	3828.38			Count	funding							Funding	
Pupil-Led Funding	column for Authorities own use	(1) School name	(2) DfES number	<u>Pupils</u>	<u>Pupils</u>	<u>Pupils</u>	(FTE registered pupils)	£	£	£	£	£	£	£	£	£
Diago I ad	T	Nursery	4000				1 00		400 400	1		T			100 400	1
Place-Led		McMillan Nursery School	1000				66	0	189,469			1			189,469	
		Nursery Total					66	0	189,469	0	C	0	0	0	189,469	0
		Primary														
		Belmore Primary School	2000				539	1,240,732	100,476	34,203					134,679	
		Bourne Primary School	2003				218	500,367	43,061	0					43,061	
		Breakspear Junior School	2004				358		0	0					0	
		Colham Manor Primary School	2010				490		114,830	0					114,830	
		Coteford Junior School	2011				264	642,301	0	0					0	
		Coteford Infant School	2012				189	386,106	100,476						111,108	
		Deanesfield Primary School	2016				496		129,183	17,037					146,220	
		Field End Junior School	2018				357	868,566		0					0	
		Field End Infant School	2019				330	676,767	172,244						180,827	
		Glebe Primary School	2020				278	636,120	57,415						78,808	
		Harefield Junior School	2023				225	547,416	0	Ü					0	
		Harefield Infant School	2024				173	343,982	100,476						119,691	
		Harlyn Primary School	2025				365	835,419	71,769						105,972	
		Harmondsworth Primary School	2026				207	458,956	57,415						57,415	
		Heathrow Primary School	2029				301	692,491	57,415						91,618	
		Lady Bankes Junior School	2032				287	698,259	0	ŭ					0	
		Lady Bankes Infant School	2033				283	597,542	129,183	17,037					146,220	
		Longmead Primary School	2034				181	408,752	43,061	0					43,061	
		Minet Junior School	2036				424	1,031,574		0					0	
		Minet Nursery and Infant School	2037				392	832,074	172,244	0					172,244	

	ĺ	<u></u>														
		Table 3a			l	l .			Additional Pupil	Led Funding			ı	ı	1	LSC Funding
				Year 11	Retakes	(22)			Pre-School Place Led Funding	KS1 Alternat		Difference in Funding Pupils	LEA "Top-	Other Place		LSC Grant Allocation
		Nursery / Primary / Secondary	schools	tage 4	(Year 12+)	LSC Pupils (Jan 2007)	(13a)		Treated as Pupil- Led (Nursery Classes)	Class -Based	Ghost- Funding	educated additionally at FE colleges	up" for Sixth Form Pupils	(treated as Pupil Led)	(4)	Funding Sixth Form Pupils
		Linit value	e Nursery (£)				Total	(3)							Total	
	1		e Primary (£)				January	Total age-	0070.74						Additional	
Place-Led or	Sorting	Unit value S	, , ,	3828.38			2007 Pupil	weighted	2870.74						Pupil Led	
Pupil-Led	column for	Offic value 5	econdary (£)	3828.38			Count (FTE	funding							Funding	
Funding	Authorities own use	(1) School name	(2) DfES number	<u>Pupils</u>	<u>Pupils</u>	<u>Pupils</u>	registered pupils)	£	£	£	£	£	£	£	£	£
		Newnham Junior School	2038				311	756,650	0	0					0	
		Newnham Infant and Nursery School	2039				299	662,023	100,476	4,227					104,703	
		Ryefield Primary School	2048				403	903,095	100,476	6,405					106,881	
		West Drayton Primary School	2051				417	952,370	86,122	10,632					96,754	
		Whitehall Junior School	2052				323	785,845	0	_					0	
		Whiteheath Junior School	2054				338	822,340	0						0	
		William Byrd School	2055				440	998,593	100,476						100,476	
		Yeading Junior School	2059				474	1,153,222	0	ŭ					0	
		Yeading Infant and Nursery Schoo	2060				418	897,293	172,244	4,227					176,471	
		Hermitage Primary School	2061				225	517,544	43,061	0					43,061	
		Brookside Primary School	2062				377	842,299	100,476						117,513	
		Highfield Primary School	2063				225	505,306	57,415						57,415	
		Rabbsfarm Primary School	2064				295	664,084	71,769						105,972	
		Warrender Primary School	2065 2068				225 301	505,355 654,651	57,415 114,830	4,227					57,415 119,057	
		Breakspear Infant and Nursery Scl Whitehall Infant School	2069				275	574,633	129,183	19,215					148,398	
		Whiteheath Infant and Nursery Sci	2009				303	647,279	129,183	4,227					133,410	
		Frithwood Primary School	2074				359	821,242	71,769						105,972	
		Cranford Park Primary School	2078				694	1,562,191	172,244	14,988					187,232	
		Ruislip Gardens Primary School	2080				342	756,407	100,476						121,869	
		Hillingdon Primary School	2081				442	1,027,691	71,769						75,996	
		Wood End Park Community School	2082				742	1,830,226	0						8,583	
		Pinkwell Primary School	2083				694	1,599,077	129,183						137,766	
		Cherry Lane Primary School	2084				395	886,854	100,476						117,513	
		Bishop Winnington-Ingram CofE P	3300				375	860,706	71,769	27,798					99,567	
		Holy Trinity CofE Primary School	3302				229	515,087	57,415	0					57,415	
		St Matthew's CofE Primary School	3306				407	940,940	71,769	4,227					75,996	
		Dr Triplett's CofE Primary School	3307				446	1,025,331	86,122	4,227					90,349	
		St Swithun Wells RC Primary School	3400				229	515,062	57,415	0					57,415	
		Botwell House RC Primary School	3401				601	1,370,628	129,183	14,988					144,171	
		St Bernadette RC Primary School	3402				435	1,010,588	71,769	6,405					78,174	
		St Catherine RC Primary School	3403				217	485,891	57,415	0					57,415	
		St Mary's RC Primary School	3404				194	429,811	57,415	0					57,415	
		Sacred Heart RC Primary School	3405				492	1,118,105	114,830						114,830	
		Guru Nanak Sikh Primary School	3409				260	600,561	50,238	0					50,238	

		Table 3a							Additional Pupil	Led Funding						LSC Funding
				Year 11	5.11	(22)			Pre-School Place Led Funding	KS1 Alterna Rou		Difference in Funding Pupils	LEA "Top-	Other Place		LSC Grant Allocation
		Nursery / Primary / Secondary	schools	tage 4	Retakes (Year 12+)	LSC Pupils (Jan 2007)	(13a)	(1)	Treated as Pupil- Led (Nursery Classes)	Class -Based	Ghost- Funding	educated additionally at FE colleges	up" for Sixth Form Pupils	led Funding (treated as Pupil Led)	(4)	Funding Sixth Form Pupils
		Unit value	e Nursery (£))			Total	(3)							Total	
		Unit valu	e Primary (£))			January 2007 Pupil	Total age- weighted	2870.74						Additional Pupil Led	
Place-Led or	Sorting	Unit value S	econdary (£)	3828.38			Count	funding							Funding	
Pupil-Led Funding	column for Authorities own use	(1) School name	(2) DfES number	<u>Pupils</u>	<u>Pupils</u>	<u>Pupils</u>	(FTE registered pupils)	£	£	£	£	£	£	£	£	£
		Cowley St Laurence CE Primary S	3410	1			334	736,283	100,476	34,203					134,679	
		Oak Farm Infant School	5200	1			313	659,566	143,537	4,227					147,764	
		Oak Farm Junior School	5201				365	888,030	0	0					0	
		Grange Park Junior School	5202	!			298	725,021	0	0					0	
		Grange Park Infant School	5203				287	619,067	114,830	4,227					119,057	
		Hillside Infant School	5204				212	431,519	114,830	0					114,830	
		Hillside Junior School	5205				228	554,714	0	0					0	
		Charville Primary School	5206				429	957,484	114,830	17,037					131,867	
		St Andrew's CofE Primary School	5208				220	505,355		0					43,061	
		Hayes Park School	5211				678	1,559,882	129,183	4,227					133,410	
		Middle Deemed Primary					0	0							0	
		Primary Total		0			22,923	52,320,406	4,844,378	531,487	0	0	0	0	5,375,865	0
		Funding for SEN primary pupils in receipt of individually assign- resources in Academies														
		Secondary														
		Ruislip Community High School	4023	0		0	150	490,819							0	
		Bishop Ramsey CofE Voluntary Ai	4600			310	1,235	3,231,419							0	
		Guru Nanak Sikh Voluntary Aided	4654			68		1,287,908							0	
		Bishopshalt School	5400	184		305	1,231	3,235,803							0	,,-
		Haydon School	5401	250		520	1,973	5,060,896							0	
		Vyners School	5402			230	1,145	3,197,585							0	, ,-
		Queensmead School	5403			200	1,215	3,585,430							0	,
		Uxbridge High School	5404	202		175	1,113	3,286,750							0	· · · · · · · · · · · · · · · · · · ·
		Northwood School	5405			263	1,120	3,012,808							0	
		The Hayes Manor School	5406	178		130	667	1,921,228							0	- , -
		Mellow Lane School	5407	227		205	1,290	3,793,897							0	, -,
		The Douay Martyrs Roman Cathol	5408	240		276		3,967,156							0	1,247,530
		Abbotsfield School	5409	122		70	596	1,856,865							0	-,
		Swakeleys School	5410	178	<u> </u>	151	1,034	3,086,202							0	680,222

		Table 3a							Additional Pupil	Led Funding						LSC Funding
				Year 11		(22)			Pre-School Place Led Funding	KS1 Alternat Rou		Difference in Funding Pupils	LEA "Top-	Other Place		LSC Grant Allocation
		Nursery / Primary / Secondary		tage 4	Retakes (Year 12+)	LSC Pupils (Jan 2007)	(13a)	(0)	Treated as Pupil- Led (Nursery Classes)	Class -Based	Ghost- Funding	educated additionally at FE colleges	up" for Sixth Form Pupils	led Funding (treated as Pupil Led)	(4)	Funding Sixth Form Pupils
		Unit value	e Nursery (£)				Total January	(3) Total age-							Total Additional	
	Sorting	Unit valu	e Primary (£)				2007 Pupil	_	2870.74						Pupil Led	
Place-Led or	column for	Unit value S	econdary (£)	3828.38			Count	funding							Funding	
Pupil-Led Funding	Authorities own use	(1) School name	(2) DfES number	<u>Pupils</u>	<u>Pupils</u>	<u>Pupils</u>	(FTE registered pupils)	£	£	£	£	£	£	£	£	£
		Harlington Community School	5411	218		190	1,299	3,874,097							C	762,548
		Barnhill Community High School	5412	243		205	1,410	4,211,583							C	942,744
		Middle Deemed Secondary														
							0	0							C	
		Secondary Total		2,897	0	3,298	17,317	49,100,444	0	0	0	0	0	0	C	16,199,086
		Funding for SEN secondary pu SEN in receipt of individually a resources in Academies														

Year	2007-08	Local Authority Name
Contact	Bradley Soo	TEL.

		Table 3a		g	Special educ	ational need	ds (pupil led)					Site-specific	factors			
					Pupils with statements	or without					(0)	Air				
		Nursery / Primary / Secondary	/ schools		Named pupil individually assigned resources	Other	Named pupil individually assigned resources	Other	(6)		(8) Total Special non- statemented	conditioning	Split site			(0)
		Unit valu	e Nursery (£)	(5)					Total Special	(7)	(non pupil-					(9) Total Site-
		Unit valu	e Primary (£)	(5) Total LSC					Educational Needs (pupil	<u>(7)</u> Social	<u>led)</u> Educational	8.07				specific
Place-Led or	Sorting column for		Secondary (£)	Funding					led)	Deprivation	Needs	0.07	96241.51			factors
Pupil-Led Funding	Authorities own use	(1) School name	(2) DfES number	£	£	£	£	£	£	£	£	£	£	£	£	£
		Nursery														
Place-Led		McMillan Nursery School	1000		13,730				13,730	0	0					0
		Nursery Total Primary			13,730	0	0	0	13,730	0	0	0	0	0	0	0
İ		Belmore Primary School	2000		27,024	111,355	0		138,379	80,107	0	0				0
		Bourne Primary School	2003		17,454	21,732	0		39,186	00,107	0	Ŭ				0
		Breakspear Junior School	2004		25,517	31,394	0		56,911	0	0	0				0
		Colham Manor Primary School	2010		38,343	93,645	0		131,988	63,577	0	0				0
		Coteford Junior School	2011		58,257	33,116	183,032		274,405	31,386	0	0				0
		Coteford Infant School	2012		25,703	31,665	145,216		202,584	13,005	0	0				0
		Deanesfield Primary School	2016		54,772	60,436	210,306		325,514	636	0	0				0
		Field End Junior School	2018		16,783	29,871	0		46,655	13,351	0	0				0
		Field End Infant School	2019		12,426	28,619	0		41,045	11,444	0	0				0
		Glebe Primary School	2020		40,618	41,938	110,716		193,272	5,553	0	0				0
		Harefield Junior School	2023		49,768	28,845	0		78,613	26,702	0	0				0
		Harefield Infant School	2024		7,483	33,407	0		40,891	17,166	0	0				0
		Harlyn Primary School	2025		31,685	36,693	0		68,379	0	0	0				0
		Harmondsworth Primary School	2026		19,337	22,820	0		42,158	7,629	0	8,483				8,483
		Heathrow Primary School	2029		27,391	20,874	0		48,265	0	0	0				0
		Lady Bankes Junior School	2032		22,478	27,584	0		50,061	6,358	0	0				0
		Lady Bankes Infant School	2033		10,612	28,149	0		38,761	4,450	0	0				0
		Longmead Primary School	2034		15,987	45,519	0		61,506	62,604	0	0				0
		Minet Junior School	2036		7,983	71,532	0		79,515	98,730	0	0				0
		Minet Nursery and Infant School	2037		0	75,914	0		75,914	109,779	0	0				0

		Table 3a		~	Special adua	entional page	de (pupil led)					Site-specific	footore			
		I ADIE 38		9	Special educ			or without	1			Site-specific	iaciois			
					Pupils with		statements									
					statements	(pupil-led)	treated as									
		Nursery / Primary / Secondary	schools		Named pupil		Named pupil				<u>(8)</u>	Air	Split site			
					individually	Other	individually	Other			Total Special	conditioning				
					assigned	Other	assigned	Other	(0)		non-					
					resources		resources		(6)		statemented					(0)
		Unit value	e Nursery (£)	(5)					Total Special Educational	(7)	(non pupil- led)					(9) Total Site-
		Unit value	e Primary (£)	Total LSC					Needs (pupil	<u>(7)</u> Social	Educational	8.07				specific
Place-Led or	Sorting	Unit value S	econdary (£)	Funding					led)	Deprivation	Needs		96241.51			factors
Pupil-Led	column for Authorities		(0) D(50						/							-
Funding	own use	(1) School name	(2) DfES number	£	£	£	£	£	£	£	£	£	£	£	£	£
		Newnham Junior School	2038		38,141	19,125	0		57,266	0	0	0				0
		Newnham Infant and Nursery School	2039		0	23,461	0		23,461	3,702	0	0				0
		Ryefield Primary School	2048		32,244	62,115	0		94,358	37,511	0	0				0
		West Drayton Primary School	2051		70,747	67,226	0		137,974	61,154	0	0				0
		Whitehall Junior School	2052		24,263	44,065	0		68,328	33,873	0	0				0
		Whiteheath Junior School	2054		44,092	26,104	0		70,196	4,450	0	0				0
		William Byrd School	2055		11,301	84,083	0		95,384	33,060	0	27,532				27,532
		Yeading Junior School	2059		44,601	43,358	0		87,958	73,524	0	0				0
		Yeading Infant and Nursery Schoo	2060		11,542	47,448	0		58,990	45,140	0	0				0
		Hermitage Primary School	2061		22,947	18,457	0		41,405	0	0	0				0
		Brookside Primary School	2062		43,312	72,226	0		115,538	73,347	0	0				0
		Highfield Primary School	2063		15,464	43,880	0		59,345	25,084	0	0				0
		Rabbsfarm Primary School	2064		58,174	61,902	0		120,076	34,565	0	0				0
		Warrender Primary School	2065		6,168	18,917	0		25,085	0	0	0				0
		Breakspear Infant and Nursery Sc	2068		0	34,178	0		34,178	0	0	0				0
		Whitehall Infant School	2069		10,612	45,242	0		55,854	20,345	0	0				0
		Whiteheath Infant and Nursery Sc	2074		25,721	30,605	0		56,326	0	0	0				0
		Frithwood Primary School	2076		31,825	35,386	0		67,211	20,360	0	0				0
		Cranford Park Primary School	2078		22,947	111,058	0		134,006	129,987	0					0
		Ruislip Gardens Primary School	2080		8,738	30,019	0		38,757	36,303	0					0
		Hillingdon Primary School	2081		41,131	94,762	0		135,893	24,739	0					0
		Wood End Park Community School	2082		27,391	161,021	0		188,412	228,056	0					0
		Pinkwell Primary School	2083		52,967	89,879	183,033		325,878	119,895	0					0
		Cherry Lane Primary School	2084		29,008	76,239	0		105,248	91,044	0					0
		Bishop Winnington-Ingram CofE P	3300		17,703	41,281	0		58,984	0	0					0
		Holy Trinity CofE Primary School	3302		18,095	27,946	0		46,041	0	0					0
		St Matthew's CofE Primary School	3306		24,079	52,113	0		76,192	57,227	0					0
		Dr Triplett's CofE Primary School	3307		56,645	41,633	0		98,277	0						0
		St Swithun Wells RC Primary School	3400		4,422	10,611	0		15,032	0						0
		Botwell House RC Primary School	3401		59,907	93,338	0		153,245	0	0					0
		St Bernadette RC Primary School	3402		3,118	34,259	0		37,377	2,776	0					0
		St Catherine RC Primary School	3403		16,009	18,460	0		34,470	0	0					0
		St Mary's RC Primary School	3404		15,033	26,430	0		41,463	16,659	0					0
		Sacred Heart RC Primary School	3405		0	42,074	0		42,074	0	0					0
		Guru Nanak Sikh Primary School	3409		7,483	32,608	0		40,092	0	0	0				0

		Table 2a		,	Special educ	etional noo	de (pupil led)					Cita aposifia	factors			
		Table 3a		J	Special educ		Pupils with	or without	ī			Site-specific	Tactors			7
					Pupils with		statements									
					statements	(pupil-led)	treated as									
		Nursery / Primary / Secondary	schools		Named pupil		Named pupil				<u>(8)</u>	Air	Split site			
					individually	Other	individually	Other			Total Special	conditioning	·			
					assigned	Other	assigned	Other	(=)		non-					
					resources		resources		(6)		statemented					(0)
		Unit value	Nursery (£)	(5)					Total Special	(7)	(non pupil-					(9) Total Site-
		Unit value	Primary (£)	(5) Total LSC					Educational Needs (pupil	<u>(7)</u> Social	<u>led)</u> Educational	8.07				specific
Place-Led or	Sorting	Unit value Se	econdary (£)	Funding					led)	<u>Deprivation</u>	Needs		96241.51			factors
Pupil-Led	column for Authorities		* ` ` `	r unumg					100)	<u>Dopinvation</u>	110000		00211.01			- 1001010
Funding	own use	(1) School name	(2) DfES	£	£	£	£	£	£	£	£	£	£	£	£	£
	01111 000		<u>number</u>													
		Cowley St Laurence CE Primary S	3410		38,003	51,207	0		89,209	59,127	0	0				0
		Oak Farm Infant School	5200		58,225	34,481	0		92,706	0	0	0				0
		Oak Farm Junior School	5201		77,321	31,425	0		108,746	5,722	0	0				0
		Grange Park Junior School	5202		41,885	38,327	0		80,212	57,171	0	0				0
		Grange Park Infant School	5203		4,422	40,733	99,256		144,411	49,711	0	0				0
		Hillside Infant School	5204		5,398	25,416	0		30,814	4,048	0	0				0
		Hillside Junior School	5205		7,937	24,526	0		32,463	3,179	0	0				0
		Charville Primary School	5206		73,948	70,827	0		144,774	55,723	0	0				0
		St Andrew's CofE Primary School	5208		27,118	25,654	0		52,772	1,851	0	0				0
		Hayes Park School	5211		10,053	78,656	148,778		237,487	1,272	0	0				0
		·														
	_	Middle Deemed Primary														
									0							0
		Primary Total			1,749,762	3,057,870	1,080,338	0	5,887,969	1,963,082	0	36,016	0	0	(0 36,016
			-													
		Funding for SEN primary pupils	with SEN													
		in receipt of individually assigned	ed						0							
		resources in Academies	-													
	r	Secondary			1		1			-		ı				
		Ruislip Community High School	4023	0	.,	8,151			16,115	985	0		0			c
		Bishop Ramsey CofE Voluntary Ai	4600	1,394,438	22,091	44,791			66,881	5,883	0		192,483			192,483
		Guru Nanak Sikh Voluntary Aided	4654	364,525	10,041	24,794			34,836	1,376	0		0			(
		Bishopshalt School	5400	1,489,614	273,933	123,480			397,413	12,451	0		0			C
		Haydon School	5401	2,833,325	103,689	100,053			203,742	6,090	0		0			С
		Vyners School	5402	1,034,942	92,943	75,710	166,128		334,781	10,699	0		0			С
		Queensmead School	5403	993,187	89,220	98,300			187,520	14,601	0		0			C
		Uxbridge High School	5404	854,029	76,460	142,591			219,051	103,496	0		0			(
		Northwood School	5405	1,283,408		127,582	149,463		332,141	16,735	0		0			(
		The Hayes Manor School	5406	814,261	24,386	190,204			214,590	140,293	0		0			(
		Mellow Lane School	5407	1,228,227	150,396	216,983	393,549		760,928	72,951	0		0			С
		The Douay Martyrs Roman Cathol	5408	1,247,530	41,428	142,390			183,818	16,884	0		96,242			96,242
		Abbotsfield School	5409	276,086	16,222	87,466			103,688	25,744	0		0			C
	l	Swakeleys School	5410	680,222	87,487	67,954			155,441	19,224	0		0			

		Table 3a		g	Special educ	cational need	ls (pupil led)					Site-specific	factors			
					Pupils with statements		Pupils with statements treated as									
		Nursery / Primary / Secondary	/ schools		Named pupil individually assigned resources	Other	Named pupil individually assigned resources	Other	(6)		(8) Total Special non- statemented	Air conditioning	Split site			(0)
		Unit valu	e Nursery (£)	(5)					Total Special Educational	<u>(7)</u>	(non pupil- led)					(9) Total Site-
	Sorting	Unit valu	ie Primary (£)	Total LSC					Needs (pupil		Educational	8.07				specific
Place-Led or	column for	(1) School name (2) DfES number	Funding					led)	Deprivation	Needs		96241.51			factors	
Pupil-Led Funding	Authorities own use			£	£	£	£	£	£	£	£	£	£	£	£	£
		Harlington Community School	5411	762,548	117,295	252,265	85,897		455,458	108,896	0		0			0
		Barnhill Community High School	5412	942,744	98,113	203,413			301,526	165,119	0		0			0
		Middle Deemed Secondary														
				0					0							0
	Sec	Secondary Total		16,199,086	1,266,763	1,906,127	795,037	C	3,967,927	721,427	0	0	288,725	0	0	288,725
		Funding for SEN secondary pu SEN in receipt of individually a resources in Academies			89,036		161,703		250,739							

Year	2007-08	Local Authority Name
Contact	Bradley Soo	TEL.

		- · · · ·		0.11	10. 6 .											
		Table 3a		School-spec	cific factors										<u> </u>	
		Nursery / Primary / Secondary	y schools	Nursery factor	Foundation / VA factor	Ex-GM School Library Service	Fixed Factor	NQTs	Free School Meals	Small School	Rent and rates	Expanding Schools factor	Teachers Pay Grant	Teachers Pay Grant (post 16)	Brand new school factor (a)	Brand new school factor (b)
		Unit valu	e Nursery (£)													
		Unit valu	ue Primary (£)		7.54	8.13	117051.725	3791	1.81	537.08		2432.95802				
Place-Led or	Sorting	Unit value S	Secondary (£)		6.73		139772.273	3792.40	284.70	+					87000	2874
Pupil-Led Funding	column for Authorities own use	(1) School name	(2) DfES number	£	£	£	£	£	£	£	£	£	£	£	£	£
		Nursery	1												•	
Place-Led		McMillan Nursery School	1000	26,075									7,334			
		,	1	,									,		1	
		Nursery Total		26,075	0	0	0	0	0	0	0	0	7,334	0	0	0
		•	Ĺ	•	1		11			111						
		Primary														
		Belmore Primary School	2000	19,251	0	0	117,052	7,582	14,869	0	34,454	0	24,471			
		Bourne Primary School	2003	33,264	0	0	117,052	11,373	(3,175)	0	11,398	0	11,895			
		Breakspear Junior School	2004	0	0	0	117,052	7,582	(919)	0	15,726	0	23,122			
		Colham Manor Primary School	2010	10,882	0	0	117,052	7,582	9,005	0	29,098	0	24,351			
		Coteford Junior School	2011	0	0	0	117,052	3,791	5,406		24,385	0	19,667			
		Coteford Infant School	2012	19,251	0	0	117,052	0	6,134	24,706	14,336	0	12,787			
		Deanesfield Primary School	2016	31,715	0	0	117,052	11,373	7,510	0	28,113	0	35,981			
		Field End Junior School	2018	0	0	0	117,052	11,373	14,632		19,903	0	18,859			
		Field End Infant School	2019	26,075		0	117,052	0	7,770	0	19,903	0	,			
		Glebe Primary School	2020	24,893	0	0	117,052	3,791	(1,195)	0	14,776	0	21,340			
		Harefield Junior School	2023	0	0	0	117,052	3,791	(13,325)		28,672	0	17,216			
		Harefield Infant School	2024	19,251	0	0	117,052	0	(3,180)	33,299	12,420	0	11,971			
		Harlyn Primary School	2025	16,521	0	0	117,052	3,791	(11,716)		17,681	0	29,343			
		Harmondsworth Primary School	2026	24,893		0	117,052	3,791	4,809	6,982	16,491	0	12,076			
		Heathrow Primary School	2029	24,893	0	0	117,052	3,791	(1,202)	0	11,810	0	18,493			
		Lady Bankes Junior School	2032	0	0	0	117,052	11,373	12,927	0	15,728	0	15,780			
		Lady Bankes Infant School	2033	31,715		0	117,052	15,164	10,791		15,728	0	,			
		Longmead Primary School	2034	33,264	0	0	117,052	3,791	26,133	18,261	13,245	0	-,			
		Minet Junior School	2036	0	0	0	117,052	3,791	32,663	0	19,375	0	27,861			
	1	Minet Nursery and Infant School	2037	26,075	0	0	117,052	15,164	32,537	0	19,375	0	17,226			

		Table 2a		Cabaalana	ific footors											
		Table 3a		School-spec	I I I I I I I I I I I I I I I I I I I											
		Nursery / Primary / Secondary	schools	Nursery factor	Foundation / VA factor	Ex-GM School Library Service	Fixed Factor	NQTs	Free School Meals	Small School	Rent and rates	Expanding Schools factor	Teachers Pay Grant	Teachers Pay Grant (post 16)	Brand new school factor (a)	Brand new school factor (b)
		Unit value	e Nursery (£)													
		Unit valu	e Primary (£)		7.54	8.13	117051.725	3791	1.81	537.08		2432.95802				
Place-Led or	Sorting	Unit value S	econdary (£)		6.73		139772.273	3792.40	284.70	397.73					87000	2874
Pupil-Led Funding	column for Authorities own use	(1) School name	(2) DfES number	£	£	£	£	£	£	£	£	£	£	£	£	£
		Newnham Junior School	2038	0	0	0	117,052	11,373	2,190	0	20,736	42,577	23,188			
		Newnham Infant and Nursery Scho	2039	19,251	0	0	117,052	7,582	(1,330)	0	20,736	0	13,171			
		Ryefield Primary School	2048	19,251	0	0	117,052	0	19,501	0	23,706	0	25,374			
		West Drayton Primary School	2051	8,150	0	0	117,052	3,791	20,992	0	25,075	0	21,369			
		Whitehall Junior School	2052	0	0	0	117,052	7,582	22,359	0	15,045	0	14,196			
		Whiteheath Junior School	2054	0	0	0	117,052	3,791	13,390	0	16,836	0	-,			
		William Byrd School	2055	19,251	0	0	117,052	7,582	11,010	0	22,109	0	23,762			
		Yeading Junior School	2059	0	0	0	,	15,164	33,887	0	22,615	0	,			
		Yeading Infant and Nursery School		26,075	0	0	,	11,373	17,360	0	22,615	0	,			
		Hermitage Primary School	2061	33,264	0	0	,	3,791	(1,658)	0	11,366	0	,			
		Brookside Primary School	2062	19,251	0	0	,	3,791	37,424	0	20,055	0	-, -			
		Highfield Primary School	2063	24,893	0	0	,	0	2,147	0	12,991	0				
		Rabbsfarm Primary School	2064	16,521	0	0	,	3,791	3,309	0	12,048	0				
		Warrender Primary School	2065	24,893	0	0		0	400	0	10,912	0				
		Breakspear Infant and Nursery Sci	2068	10,882	0	0	,	7,582	342		15,726	0				
		Whitehall Infant School	2069	31,715	0	0		9,857	606		15,044	0				
		Whiteheath Infant and Nursery Sci	2074	31,715	0	0	,	0	52		16,836	0				1
		Frithwood Primary School	2076	16,521	0	0		3,791	1,319		20,470	0				-
		Cranford Park Primary School	2078	26,075	0	0	,	7,582	71,913	0	36,464	0				
		Ruislip Gardens Primary School Hillingdon Primary School	2080 2081	19,251 16,521	0	0		7,582 18,955	2,302 2,196	0	22,733 21,199	0				<u> </u>
		Wood End Park Community School	2081	10,321	0	0		7,582	44,204	0	33,871	0	,			-
		Pinkwell Primary School	2082	31,715	0	0		24,262	28,303	0	35,549	0				
		Cherry Lane Primary School	2084	19,251	0	0		7,582	22,263	0	23,187	0				
		Bishop Winnington-Ingram CofE P		16,521	2,828	0		11,373	565	0	3,319	0				-
		Holy Trinity CofE Primary School	3302	24,893	1,727	0	,	0	(865)	0	7,456	0				
		St Matthew's CofE Primary School	3306	16,521	3,069	0		18,955	5,461	0	3,774	0				
		Dr Triplett's CofE Primary School	3307	8,150	3,363	0		11,373	5,837	0	3,546	0				
		St Swithun Wells RC Primary Scho	3400	24,893	1,727	0		3,791	123	0	2,364	0				
		Botwell House RC Primary School	3401	31,715	4,532	0	,	11,373	(386)	0	12,867	0				
		St Bernadette RC Primary School	3402	16,521	3,280	0		7,582	4,599	0	9,293	0	,			
		St Catherine RC Primary School	3403	24,893	1,636	0		11,373	1,218	1,611	2,279	0				
		St Mary's RC Primary School	3404	24,893	1,463	0		3,791	1,475		1,915	0				
		Sacred Heart RC Primary School	3405	49,786	3,710	0		3,791	317	0	5,365	41,166	30,018			
		Guru Nanak Sikh Primary School	3409	4,754	1,957	0	117,052	7,582	3,388	0	11,863	38,319	12,054			

		Table 3a		School-spec	ific factors											
		Tuble ou		Ochoor Spec	ino idotoro											
		Nursery / Primary / Secondary	schools	Nursery factor	Foundation / VA factor	Ex-GM School Library Service	Fixed Factor	NQTs	Free School Meals	Small School	Rent and rates	Expanding Schools factor	Teachers Pay Grant	Teachers Pay Grant (post 16)	Brand new school factor (a)	Brand new school factor (b)
		Unit value	e Nursery (£)													
			e Primary (£)		7.54	8.13	117051.725	3791	1.81	537.08		2432.95802				
Place-Led or	Sorting	Unit value S	• • • •		6.73	0.10	139772.273	3792.40	284.70	397.73		2102.00002			87000	2874
Pupil-Led Funding	column for Authorities own use		(2) DfES number	£	£	£	£	£	£	£	£	£	£	£	£	£
		Cowley St Laurence CE Primary S	3410	19,251	2,518	0	204,841	15,164	15,970	0	10,980	0	14,573			
		Oak Farm Infant School	5200	33,042	2,360	2,545	117,052	0	(862)	0	3,670	0	20,619			
		Oak Farm Junior School	5201	0	2,752	2,967	117,052	3,791	11,311	0	3,670	0	23,676			
		Grange Park Junior School	5202	0	2,247	2,423	117,052	7,582	6,956	0	3,692	0	20,062			
		Grange Park Infant School	5203	10,882	2,164	2,333	117,052	7,582	1,821	0	3,692	0	14,139			
		Hillside Infant School	5204	10,882	1,598	1,683	117,052	0	1,039	15,038	2,114	0	12,680			
		Hillside Junior School	5205	0	1,719	1,854	117,052	3,791	943	0	2,114	0	19,739			
		Charville Primary School	5206	10,882	3,235	3,447	117,052	11,373	18,062	0	7,274	0	21,922			
		St Andrew's CofE Primary School	5208	33,264	1,659	1,789	117,052	3,791	(570)	0	2,171	0	10,468			
		Hayes Park School	5211	31,715	5,112	5,512	117,052	3,791	16,750	0	7,707	0	39,341			
		Middle Deemed Primary														
		Primary Total	[1,149,847	54,656	24,553	7,696,169	451,129	598,107	113,861	991,668	122,062	1,319,731	0	0	0
		Funding for SEN primary pupils in receipt of individually assigner resources in Academies														
		Secondary														
		Ruislip Community High School	4023		0		139,772	0	2,579	178,977	44,143	0	5,986	0	87,000	251,475
		Bishop Ramsey CofE Voluntary Ai	4600		6,226		139,772	45,509	11,673	0	0	0	107,627	37,435		0
		Guru Nanak Sikh Voluntary Aided	4654		2,443		139,772	11,377	9,110	94,261	0	112,627	39,328	7,991	0	0
		Bishopshalt School	5400		6,233		139,772	22,754	35,872	0	0	0	105,160	35,039	0	0
		Haydon School	5401		9,780		139,772	41,716	42,135	0	0	95,448	127,389	50,938	0	0
		Vyners School	5402		6,159		139,772	21,048	6,548	0	0	0	106,367	27,613	0	_
		Queensmead School	5403		6,832		139,772	68,263	43,274	0	0	0	99,472	20,110		_
		Uxbridge High School	5404		6,314		139,772	45,509	84,270	0	0	0	91,764	17,111	0	_
		Northwood School	5405		5,769		139,772	24,271	39,573		0	0		30,728		
		The Hayes Manor School	5406		3,615		139,772	28,443	70,036	,	0	0	,	12,781	0	
		Mellow Lane School	5407		7,303		139,772	26,547	78,007	0	0	0		27,841	0	
	<u> </u>	The Douay Martyrs Roman Cathol	5408		7,620		139,772	56,127	42,420	0 400	0	0	,	29,568	0	
		Abbotsfield School	5409		3,541		139,772	7,585	36,157	29,432	0	0		6,410		
		Swakeleys School	5410		5,944		139,772	26,547	46,690	0	0	0	102,818	17,878	0	0

		Table 3a		School-spec	cific factors											
		Nursery / Primary / Secondary	/ schools	Nursery factor	Foundation / VA factor	Ex-GM School Library Service	Fixed Factor	NQTs	Free School Meals	Small School	Rent and rates	Expanding Schools factor	Teachers Pay Grant	Teachers Pay Grant (post 16)	Brand new school factor (a)	Brand new school factor (b)
		Unit valu	e Nursery (£)													
	Sorting	Unit valu	ıe Primary (£)		7.54	8.13	117051.725	3791	1.81	537.08		2432.95802				
Place-Led or	column for	Unit value S	Secondary (£)		6.73		139772.273	3792.40	284.70	397.73					87000	2874
Pupil-Led Funding	Authorities own use	(1) School name	(2) DfES number	£	£	£	£	£	£	£	£	£	£	£	£	£
		Harlington Community School	5411		7,465		139,772	34,132	100,498	0	0	0	99,649	17,243	0	0
		Barnhill Community High School	5412		8,111		139,772	64,471	117,580	0	0	0	101,538	17,673	0	0
		Middle Deemed Secondary														
		Secondary Total		0	93,354	0	2,236,356	524,299	766,423	327,727	44,143	208,074	1,432,150	356,359	87,000	251,475
		Funding for SEN secondary po SEN in receipt of individually a resources in Academies														

Year	2007-08	Local Authority Name
Contact	Bradley Soo	TEL.

		Table 3a							Budget adju	etments			
		Table 3a			000				Dudget adju	Stricits			
		Nursery / Primary / Secondary	y schools	PFI Factor	SRP - Physical Disabilities Primary	SRP - Hydrotherap y pool	Nursery School factor		Transitional provision	Abatement of Secondary Funding			
								(10) Total				(12)	(13)
		Unit valu	ie Nursery (£)					School-			(11)	(12) Minimum	TOTAL
	Sorting	Unit valu	ue Primary (£)		11875	30462		specific			Total budget	Funding	BUDGET
Place-Led or	column for	Unit value S	Secondary (£)	337000				factors			adjustments	Guarantee	SHARE
Pupil-Led Funding	Authorities own use	(1) School name	(2) DfES number	£	£	£	£	£	£	£	£	£	£
		Nursery											
Place-Led		McMillan Nursery School	1000				86,138	119,547			0	0	322,746
			1	1	,	1			,				
		Nursery Total		0	0	0	86,138	119,547	0	0	0	0	322,746
		Primary											
		Belmore Primary School	2000					217,679			0	0	1,811,575
		Bourne Primary School	2003					181,807			0	0	764,421
		Breakspear Junior School	2004					162,563			0	0	1,090,473
		Colham Manor Primary School	2010					197,970			0	0	1,615,657
		Coteford Junior School	2011		11,875	30,462		212,638			0	0	1,160,730
		Coteford Infant School	2012		11,875			206,141			0	0	918,945
		Deanesfield Primary School	2016					231,744			0	0	1,812,903
		Field End Junior School	2018					181,819			0	0	1,110,391
		Field End Infant School	2019					189,449			0	0	1,099,532
		Glebe Primary School	2020					180,657			0	0	1,094,410
		Harefield Junior School	2023					153,406			0	1,735	807,872
		Harefield Infant School	2024					190,813			0	0	712,543
		Harlyn Primary School	2025					172,672			0	0	1,182,441
		Harmondsworth Primary School	2026					186,094			0	0	760,735
		Heathrow Primary School	2029					174,837			0	0	1,007,212
		Lady Bankes Junior School	2032					172,860			0	0	927,538
		Lady Bankes Infant School	2033					204,863			0	364	992,200
		Longmead Primary School	2034					221,516			0	0	797,439
		Minet Junior School	2036					200,742			0	0	1,410,561
		Minet Nursery and Infant School	2037					227,429			0	0	1,417,440

		Table 2a							Durdon to allie	nter o mto			
		Table 3a							Budget adju	<u>stments</u>	1		
		Nursery / Primary / Secondary	schools	PFI Factor	SRP - Physical Disabilities Primary	SRP - Hydrotherap y pool	Nursery School factor	(12)	Transitional provision	Abatement of Secondary Funding			
								(10)				(40)	(40)
		Unit value	e Nursery (£)					Total School-			(11)	(12) Minimum	(13) TOTAL
		Unit value	e Primary (£)		11875	30462		specific			Total budget	Funding	BUDGET
Place-Led or	Sorting column for	Unit value S	econdary (£)	337000				factors			adjustments	Guarantee	SHARE
Pupil-Led Funding	Authorities own use	(1) School name	(2) DfES number	£	£	£	£	£	£	£	£	£	£
		Newnham Junior School	2038					217,116			0	0	1,031,032
		Newnham Infant and Nursery School	2039					176,462			0	0	970,352
		Ryefield Primary School	2048					204,884			0	0	1,346,730
		West Drayton Primary School	2051					196,429			0	22,995	1,467,676
		Whitehall Junior School	2052					176,234			0	0	1,064,280
		Whiteheath Junior School	2054					170,262			0	0	1,067,248
		William Byrd School	2055					200,766			0	0	1,455,811
		Yeading Junior School	2059					210,228			0	0	1,524,932
		Yeading Infant and Nursery Schoo	2060					211,641			0	0	1,389,535
		Hermitage Primary School	2061					178,303			0	0	780,313
		Brookside Primary School	2062					217,327			0	0	1,366,025
		Highfield Primary School	2063					169,882			0	0	817,031
		Rabbsfarm Primary School	2064					166,684			0	0	1,091,381
		Warrender Primary School	2065					167,980			0		755,834
		Breakspear Infant and Nursery Sc	2068					169,189			0	0	977,075
		Whitehall Infant School	2069					189,476			0	0	988,706
		Whiteheath Infant and Nursery Scl	2074					186,304			0	0	1,023,320
		Frithwood Primary School	2076					176,337			0	0	1,191,121
		Cranford Park Primary School	2078					299,393			0	0	2,312,809
		Ruislip Gardens Primary School	2080					192,077			0	0	1,145,412
		Hillingdon Primary School	2081					203,360			0	0	1,467,680
		Wood End Park Community School	2082					241,792			0	0	2,497,069
		Pinkwell Primary School	2083					272,489			0	0	2,455,104
		Cherry Lane Primary School	2084					213,328			0	0	1,413,987
		Bishop Winnington-Ingram CofE P	3300					171,096			0	0	1,190,352
		Holy Trinity CofE Primary School	3302					160,203			0	0	778,745
		St Matthew's CofE Primary School	3306					184,179			0	0	1,334,534
		Dr Triplett's CofE Primary School	3307 3400					184,771			0	0	1,398,729
		St Swithun Wells RC Primary School	3400 3401					165,620 210,740			0	0	753,130 1,878,784
		Botwell House RC Primary School	3401					182,874			0	0	
		St Bernadette RC Primary School	3402								0	0	1,311,789
		St Catherine RC Primary School St Mary's RC Primary School	3403					173,217 173,708			0	44,477	750,993 763,533
		Sacred Heart RC Primary School	3404					251,205			0	44,477	1,526,214
		Guru Nanak Sikh Primary School	3405					196,969			0	ŭ	973,526
		Guru Mariak Sikir Primary School	3409					190,969			U	00,000	913,526

		Table 3a							Budget adju	stments			
		Nursery / Primary / Secondary	r schools	PFI Factor	SRP - Physical Disabilities Primary	SRP - Hydrotherap y pool	Nursery School factor	(10)	Transitional provision	Abatement of Secondary Funding			
		Unit value	e Nursery (£)					Total			(4.4)	(12)	(13)
		Unit valu	e Primary (£)		11875	30462		School-			(11)	Minimum	TOTAL BUDGET
Place-Led or	Sorting		Secondary (£)	337000	11010	55.52		specific factors			Total budget adjustments	Funding Guarantee	SHARE
Pupil-Led Funding	column for Authorities own use	(1) School name	(2) DfES number	£	£	£	£	£	£	£	£	£	£
		Cowley St Laurence CE Primary S	3410					283,297			0	0	1,302,595
		Oak Farm Infant School	5200					178,426			0	12,229	1,090,691
		Oak Farm Junior School	5201					165,219			0	0	1,167,717
		Grange Park Junior School	5202					160,014			0	19,649	1,042,067
		Grange Park Infant School	5203					159,665			0	0	1,091,911
		Hillside Infant School	5204					162,086			0	0	743,297
		Hillside Junior School	5205					147,212			0	0	737,569
		Charville Primary School	5206					193,247			0	0	1,483,097
		St Andrew's CofE Primary School	5208					169,624			0	0	772,663
		Hayes Park School	5211					226,980			0	0	2,159,031
		Middle Deemed Primary						0			0		0
		Primary Total		0	23,750	30,462	0	12,575,995	0	0	0	187,115	78,346,448
		Funding for SEN primary pupils in receipt of individually assign resources in Academies											
		Secondary											
		Ruislip Community High School	4023	0				709,932			0	0	1,217,851
		Bishop Ramsey CofE Voluntary Ai	4600	0				348,242			0	0	5,239,346
		Guru Nanak Sikh Voluntary Aided	4654	0				416,910			0	0	2,105,554
		Bishopshalt School	5400	0				344,831			0	0	5,480,112
		Haydon School	5401	0				507,179			0	220,874	8,832,106
		Vyners School	5402	0				307,507			0	21,973	4,907,487
		Queensmead School	5403	0				377,724			0	0	5,158,461
		Uxbridge High School	5404	0				384,740			0	0	4,848,066
		Northwood School	5405	0				339,845			0	0	4,984,938
		The Hayes Manor School	5406	0				329,300			0	0	3,419,672
		Mellow Lane School	5407	0				411,223			0	0	6,267,226
		The Douay Martyrs Roman Cathol	5408	0				390,314			0	152,033	6,053,976
		Abbotsfield School	5409	0				272,059			0	0	2,534,442
		Swakeleys School	5410	0				339,649			0	12,774	4,293,511

		Table 3a							Budget adju	stments			
		Nursery / Primary / Secondary	/ schools	PFI Factor	SRP - Physical Disabilities Primary	SRP - Hydrotherap y pool	Nursery School factor	(10)	Transitional provision	Abatement of Secondary Funding			
		Unit valu	e Nursery (£)					Total School-			(11)	(12) Minimum	<u>(13)</u> TOTAL
	Sorting	Unit valu	ie Primary (£)		11875	30462		specific			Total budget	Funding	BUDGET
Place-Led or	column for	Unit value S	Secondary (£)	337000				factors			adjustments	Guarantee	SHARE
Pupil-Led Funding	Authorities own use	(1) School name	(2) DfES number	£	£	£	£	£	£	£	£	£	£
		Harlington Community School	5411	0				398,759			0	0	5,599,757
		Barnhill Community High School	5412	337,000				786,145			0	291,197	6,698,315
		Middle Deemed Secondary											
								0			0		0
		O d - m · Total	i	007.000				0.004.000				000.054	77.040.040
		Secondary Total		337,000	0	0	0	6,664,360	0	0	0	698,851	77,640,819
		Funding for SEN secondary pu SEN in receipt of individually a resources in Academies											

SECTION 52 EDUCATION BUDGET STATEMENT Table 3b - School level information Local bsoo@hillingdon.gov.uk Hillingdon 312 Email Address Year 2007-08 Authority LEA No. Name TEL. 01895 277 725 Completion Date 31/03/2006 Contact **Bradley Soo** Version No. Table 3b Place-led funding SLD BES BES SLD MLD Special schools MLD Primary Primary Secondary Secondary Secondary Primary (13a) Total Sorting Unit value (£ 12668.46 17617.50 12315.01 9324.30 17617.50 14334.79 places column for Authorities (2) DfES (1) School name Places own use number 5950 60 Chantry School 60 The Willows School 7002 38 38 Meadow High School 7004 182 182 7009 82 82 Hedgewood School Moorcroft School 7010 68 68 Grangewood School 7012 81 81 Special Total 82 68 60 182 38 511

81

Year	2007-08	Local Authority Name
Contact	Bradley Soo	TEL.

	Table 3b			Pupil-led Fu	nding							Site-specific	factors
Sorting	Special schools		(3a) Total place-	BES Secondary	SLD Primary	MLD Primary	MLD Secondary	SLD Secondary	BES Primary	(4a) Total Pupil-	<u>(7)</u> Social	Hydrotherap y	
column for		Unit value (£)	led funding	294.79	545.45	294.79	294.79	545.45	294.79	led Funding	Deprivation		
Authorities own use	(1) School name	(2) DfES number	£	£	£	£	£	£	£	£	£	£	£
	Chantry School	5950	760,108	17,393						17,393	0		<u> </u>
	The Willows School	7002	544,722						8,549	8,549	0		
	Meadow High School	7004	1,697,022				50,999			50,999	0		<u> </u>
	Hedgewood School	7009	1,009,831			23,583				23,583	0		·
	Moorcroft School	7010	1,197,990					35,448		35,448	0	13,514	·
	Grangewood School	7012	1,427,018		36,812					36,812	0		
					•		•			•		•	
	Special Total		6,636,690	17,393	36,812	23,583	50,999	35,448	8,549	172,784	0	13,514	0

Year	2007-08	Local Authority Name
Contact	Bradley Soo	TEL.

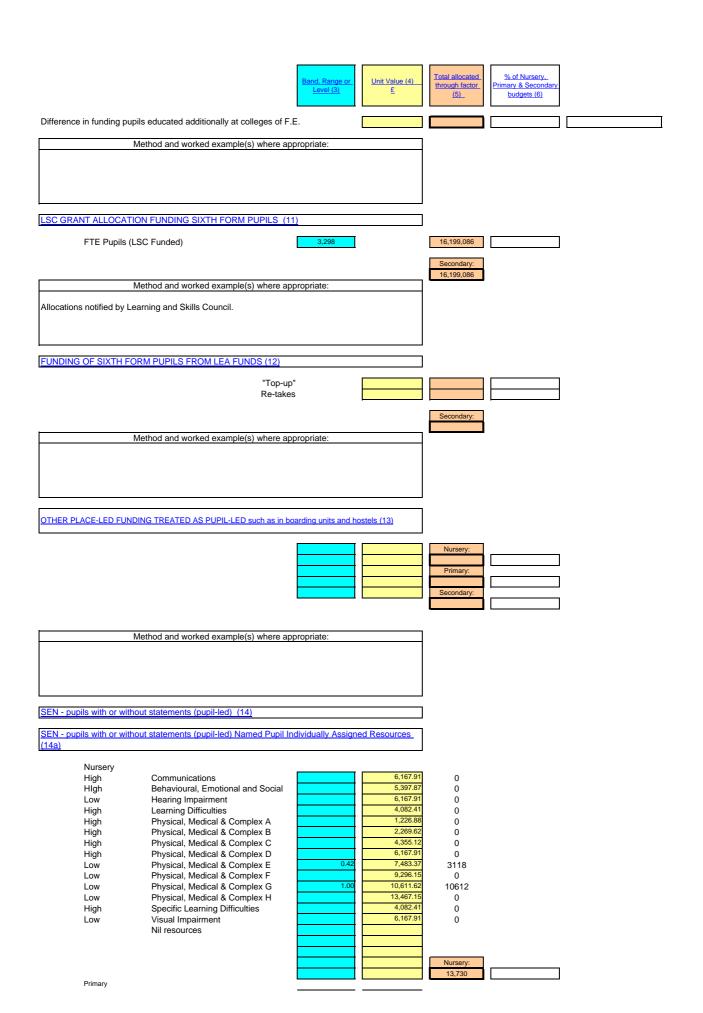
	Table 3b				_	School-spec	ific factors							
Sorting	Special schools				(9) Total Site- specific	Therapists	Fixed	FSM	Work related learning	Outreach	Home Tuition	Ex - GM	Teachers Pay Grant	(10) Total School- specific
column for		Unit value (£)			factors	28717	142415	1.82	394.44	20000	20000	23.33		factors
Authorities own use	(1) School name	(2) DfES number	£	£	£	£	£	£	£	£	£	£	£	£
	Chantry School	5950			0		142,415	10,250	10,255	20,000		1,399	16,333	200,653
	The Willows School	7002			0		142,415	5,218		20,000		.,000	9,361	156,994
	Meadow High School	7004			0		142,415	14,351	21,300				35,052	213,117
	Hedgewood School	7009			0		142,415	6,694		20,000			21,589	190,699
	Moorcroft School	7010			13,514	28,717	142,415	2,828	6,705				22,303	202,968
	Grangewood School	7012			0	57,433	142,415	8,205		20,000	20,000		29,868	277,921
	Special Total		0	0	13,514	86,150	854,491	47,546	38,261	60,000	20,000	1,399	134,506	1,242,352

Year	2007-08	Local Authority Name
Contact	Bradley Soo	TEL.

	Table 3b		Budget adju	stments		•
Sorting	Special schools		Transitional provision	(11) Total budget	(12) Minimum Funding	(13) TOTAL BUDGET
column for		Unit value (£)		adjustments	Guarantee	SHARE
Authorities own use	(1) School name	(2) DfES number	£	£	£	£
	Chantry School	5950		0	0	978,154
	The Willows School	7002		0	0	710,265
	Meadow High School	7004		0	0	1,961,138
	Hedgewood School	7009		0	0	1,224,113
	Moorcroft School	7010		0	0	1,449,920
	Grangewood School	7012		0	0	1,741,750
		ī	1			
	Special Total		0	0	0	8,065,340


S52 EDUCATION BUDGET STATEMENT **Table 4: Funding Factors** Hillingdon 2007-08 LEA No Year 312 Email Address soo@hillingdon.gov.uk Authority Name Contact Completion Date Bradley Soo Version No. 31/03/2006 Nursery, Primary and Secondary Schools **PUPIL-LED FUNDING (1)** PUPIL COUNT ARRANGEMENTS (2) Supply Method of pupil count, count dates and worked example(s) where appropriate: % of Nursery. Total allocated Unit Value (4) nary & Secon (5) PRE-SCHOOL PLACE-LED FUNDING TREATED AS PUPIL-LED (NURSERY C Nursery 3 year olds 5033847 Nursery 4 year olds Method and worked example(s) where appropriate: Based on planned places for the financial year. If there is a change in September, it would be based on 5/12ths planned for April and 7/12ths planned for September. KS 1 Nursery: Class-based 12,810.00 Class-based Ghost funding Ghost funding Method and worked example(s) where appropriate: Based on number of points, where an average class size for a yeargroup of less than 27 would attract 0.5 points and less than 23 would attract 1 point. Pupil numbers are taken as September 2006 (1/3rd) for Reception and January 2007 (2/3rds) for Reception plus Years 1 and 2. Example: Yeargroup **Pupils Points** Proportion Reception (Sept) 26 0.17 0.33 Reception (Jan) 60 0.67 0.00 Year 1 (Jan) 44 1.00 1.00 Year 2 (Jan) 53 1.00 0.50 Total 1.67

AGE-WEIGHTED FUNDING (9)						
Key Stage	School Year	Age group (pupils' ages as at 31st August 2007)				Pupil numbers (10a)
=	Nursery					
-	Reception	4	1.07	2,605.05		
1	1	5	1.01	2,457.29		
	2	6	1.01	2,457.29		
	3	7	1	2,432.96		
2	4	8	1	2,432.96		
2	5	9	1	2,432.96		
	6	10	1	2,432.96		
	7	11	1.34	3,272.12		
3	8	12	1.34	3,272.12	Primary:	
	9	13	1.34	3,272.12	52,320,405.64	
4	10	14	1.57	3,828.38	Secondary:	
·	11	15	1.57	3,828.38	49,100,443.88	



		Band, Range or Level (3)	Unit Value (4)	Total allocated through factor (5)	% of Nursery. Primary & Secondary budgets (6)
High	Communications	36.25	6,167.91	223587	
High	Behavioural, Emotional and Social	9.65	5,397.87	52067	
Low	Hearing Impairment	2.00	6,167.91	12336	
High	Learning Difficulties	3.50	4,082.41	14288	
High	Physical, Medical & Complex A	0.00	1,226.88	0	
High	Physical, Medical & Complex B	0.42	2,269.62	946	
High	Physical, Medical & Complex C	2.92	4,355.12	12702	
High	Physical, Medical & Complex D	1.00	6,167.91	6168	
Low	Physical, Medical & Complex E	39.75	7,483.37	297464	
Low	Physical, Medical & Complex F	39.33	9,296.15	365649	
Low	Physical, Medical & Complex G	62.50	10,611.62	663226	
Low	Physical, Medical & Complex H	7.33	13,467.15	98759	
High	Specific Learning Difficulties	0.00	4,082.41	0	
Low	Visual Impairment	0.42	6,167.91	2570	
	Nil resources			0	
	SRP pupils	70.70	115.76	8184	
Secondary				Primary: 1,757,946	
High	Communications	25.42	6,167.91	156768	
High	Behavioural, Emotional and Social	4.25	5,397.87	22941	
Low	Hearing Impairment	2.42	6,167.91	14906	
High	Learning Difficulties	13.92	4,082.41	56814	
High	Physical, Medical & Complex A	0.00	1,226.88	0	
High	Physical, Medical & Complex P	0.00	2,269.62	0	
High	Physical, Medical & Complex C	1.42	4,355.12	6170	
High	Physical, Medical & Complex D	8.25	6,167.91	50885	
Low	Physical, Medical & Complex E	58.25	7,483.37	435906	
Low	Physical, Medical & Complex F	24.42	9,296.15	226981	
Low	Physical, Medical & Complex G	24.50	10,611.62	259985	
Low	Physical, Medical & Complex H	1.75	13,467.15	23568	
High	Specific Learning Difficulties	18.67	4,082.41	76205	
Low	Visual Impairment	4.00	6,167.91	24672	
20	SRP pupils	52.50	115.76	6080	
	Nil resources				
				Secondary:	
				1,361,881	

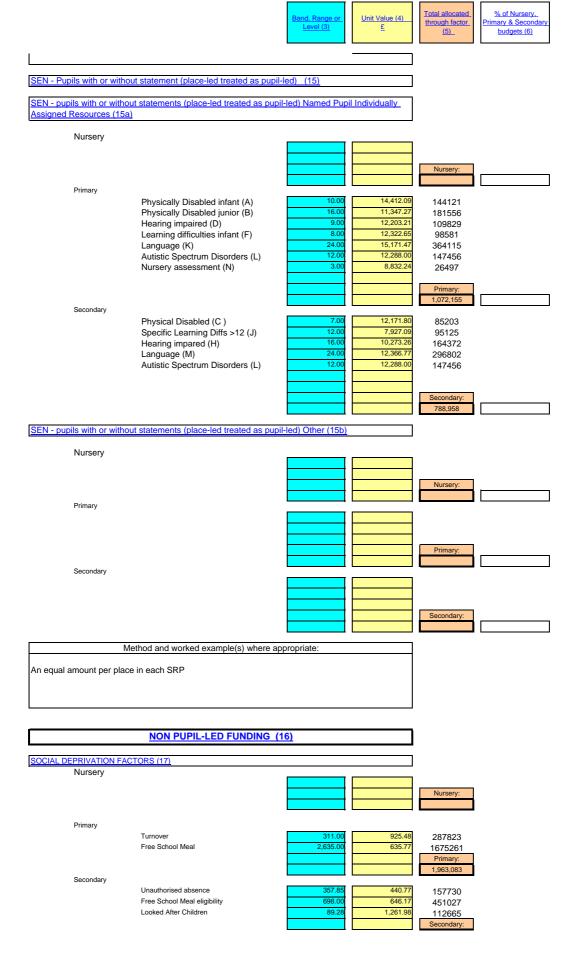
SEN - pupils with or without statements (pupil-led) Other (14b)

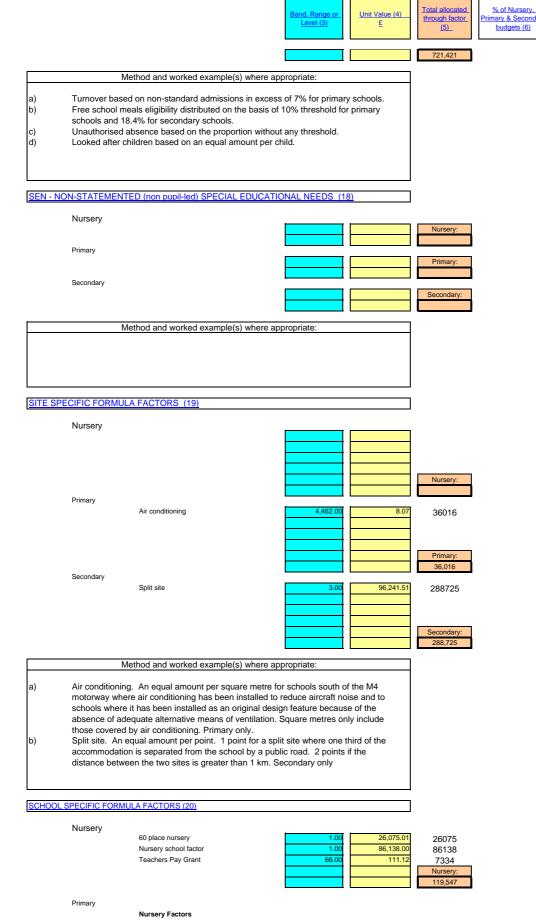


Method and worked example(s) where appropriate:

- a) KS1 results based on the number of pupils attaining level 2C or less for reading in the last 4 years. Primary only.
- NFER reading test based on a fixed amount per point: 1 point for scores 78-85,
 2 points for 71-77; and 3 points for 70 or less. Secondary only.
- c) Hi SEN Proxy (Pri): A weighted points score based on whether Hillingdon resident pupils have English as a Foreign Language, are in a low social deprivation category and if they achieved level 1 or lower at Key Stage 1 Maths. Nursery and infant score extrapolated from junior score.
- d) Hi SEN Proxy (Sec): A weighted points score based on whether Hillingdon resident pupils have English as a Foreign Language, are in a low social deprivation category and if they achieved level 2 or lower at Key Stage 2 English
- and if they achieved level 2 or lower at Key Stage 2 English.

 e) Baseline adjustment. If primary allocations are less than a 5% increase or if secondary allocations are less than a 4% increase (or lower than half the value of actual numbers of otherwise unfunded high incidence statements at Jan 06 multiplied by 1.4286.





		Band, Range or Level (3)	Unit Value (4)	Total allocated through factor	Pri
			_	<u>(5)</u>	
	No nursery	14.00	0.00	0	
	15 place	4.00	33,263.65	133055	
	20 place	9.00	24,893.14	224038	
	25 place	7.00	16,520.54	115644	
	30 place	2.58	8,150.03	21046	
	35 place	10.00	19,251.43	192514	
	40 place	5.00	10,881.95	54410	
	2x20 place	1.00	49,786.27	49786	
	45 place	7.00	31,714.64	222002	
	50 place	1.00	33,042.12	33042	
	60 place	4.00	26,075.01	104300	
	Foundation / VA Factor	7,248.81	7.54	54656	
	Ex-GM School Library Service	3,020.05	8.13	24553	
	Fixed factor	65.75	117,052.00	7696169	
	NQTs	119.00	3,791.00	451129	
	Free School Meals	330,446.00	1.81	598107	
	Small School	212.00	537.08	113860	
	Rent and Rates	991,668.28	1.00	991668	
	Expanding schools factor	50.17	2,432.96	122062	
	Teachers Pay Grant	22,835.50	57.79	1319731	
	SRP factors				
	PD Primary	2.00	11,875.00	23750	
	Hydrotherapy pool	1.00	30,462.00	30462	
				Primary:	
				12,575,985	
,					
	Rates payable (Community)	44,142.86	1.00	44143	
	Fixed factor	16.00	139,772.27	2236356	
	Small school	824.00	397.73	327727	
	Brand new school (a)	1.00	87,000.00	87000	
	Brand new school (b)	87.50	2,874.00	251475	
	PFI Factor	1.00	337,000.00	337000	
	Free School Meals	2,692.06	284.70	766423	
	Foundation / VA Factor	13,869.00	6.73	93354	
	NQTs	138.25	3,792.40	524299	
	Expanding schools factor	63.59	3,272.12	208074	
	Teachers Pay Grant	14,019.00	102.16	1432150	
	Teachers Pay Grant (post-16)	3,298.00	108.05	356359	
				Secondary:	
				6,664,360	

Method and worked example(s)	where appropriate:

- A lump sum per school for each primary school, dependent on their designated a)
- b) Foundation / VA factor. An equal amount per pupil at such schools.

Secondary

- Ex-GM School Library Service. An equal amount per pupil at such schools (Primary)
- c) d) Lump sums. An equal amount per primary school and a different equal amount per secondary school.
- NQTs. An equal amount per full-time equivalent NQT employed by each school on e) PLASC day January 2007.
- f) Free School Meals. For primary schools only, estimated FSM take-up for 2007/08, based on actual numbers taken on PLASC day January 2007, adjusted for over or under estimates for 2006. An equal amount per estimated FSM.
- An equal amount per place short of the threshold for primary (200 non-nursery places) q) and for secondary (600 places). Different amounts for each sector.
- h) Rent and rates (primary). Estimated rates payable, adjusted for over or under estimates for 2006/07. This will include rents for schoolkeeper houses where the property belongs to the Housing Services Group and is used as a service tenancy.
- I) Rates payable (community) (secondary). For county and community schools only. Based on 80% of the rateable value prevailing on the PLASC day January 2007. Any element covered by third party contributions (eg dual use) will not be included.
- Expanding Schools Factor. To take account of circumstances where schools are obliged to expand (where published statutory proposals to expand have been agreed) Funding to be based on the KS2 unit value (primary) and KS3 unit value (secondary) multiplied by the lowest of:
 - 1) The number of extra pupils planned for the admission year, multiplied by the proportion of the year.
 - 2) The new admission number less the number on roll in the January count preceding the financial year in last statutory yeargroup for pupils in the school.
 - 3) In a second or subsequent year of an expansion, the number of pupils admitted for the admission year (as at the January count immediately preceding the financial year (and September in the case of reception pupils)) compared to the previous admission number, multiplied by the proportion of the year.

100 Table 4 2007-08

% of Nursery. imary & Second budgets (6)



Unit Value (4)

Total allocated through factor (5)

% of Nursery, Primary & Secondary budgets (6)

k)	Brand new school factor (a). To recognise the need for a start up grant for books & materials that new schools will have. Based on a 45% increase since Barnhill opened in 1999. Applicable for 5 years with effect from 2006/07.
I)	Brand new school factor (b). To recognise the diseconomies of scale for schools that have fewer than 600 pupils. Funding rate to be based on the difference between the KS3 unit value and the secondary small schools unit value.
m)	SRP PD Primary: an equal amount per school
n)	Hydrotherapy pool: an amount for each school with a hydrotherapy pool agreed by the LEA as part of the design of the school.
o)	Teachers Pay Grant. Transitional factor to mainstream teachers pay grant. Funding based on: 2006/07 - 1/3rd AWPU + 2/3rd 2005/06 Levels 2007/08 - 2/3rd AWPU + 1/3rd 2005/06 Levels 2008/09 - 100% AWPU.
p)	Teachers Pay Grant (post-16). Transitional factor to mainstream teachers pay grant. Funding based on: 2006/07 - 1/3rd post-16 pupils + 2/3rd 2005/06 Levels 2007/08 - 2/3rd post-16 pupils + 1/3rd 2005/06 Levels 2008/09 - 100% post-16 pupils
q)	PFI Factor. Charges relating to the service element and school fund element of the PFI contract. £337,000 per year until 2024.

BUDGET ADJUSTMENTS (21)

TRANSITIONAL PROVISION (22)



Method and worked example(s) where appropriate:

SRP funding was excluded from the MFG calculations on the proviso that schools were still protected and 4% increases were guaranteed. These allocations reflect that.

ABATEMENT OF Secondary (11-16) FUNDING arising from operation of the LEA's formula (23)

Secondary:

Method and worked example(s) where appropriate:

MINIMUM FUNDING GUARANTEE (24)



Method and worked example(s) where appropriate:

In accordance with DFES requirements.

TOTAL FUNDS AVAILABLE TO MAINSTREAM SCHOOLS (25)

Nursery: 322,746 Primary: 78,346,439 Secondary: 77,891,555

322,746

78,346,427

77,891,561

Method and worked example(s) where appropriate:

Band, Range or Level (3)

Unit Value (4)


Total allocated through factor (5)

% of Nursery, Primary & Secondary budgets (6)

SPECIAL SCHOOLS (26) PLACE-LED FUNDING (27) 760108 **BES Secondary** SLD Primary 17,617.5 1427018 MLD Primary 1009831 MLD Secondary 9,324.3 1697022 SLD Secondary 17.617.5 1197990 **BES** Primary 14.334.7 544722 Method and worked example(s) where appropriate: An amount per place agreed with LEA **PUPIL-LED FUNDING (28)** BES Secondary 17393 SLD Primary 36818 MLD Primary 294.7 23583 MLD Secondary 294.7 50999 SLD Secondary 545.45 35454 **BES Primary** 294.7 8549 Method and worked example(s) where appropriate: An equal amount per PLASC Jan 06 pupil, with a weighting of 1.85 for SLD schools. SOCIAL DEPRIVATION FACTORS (29) Method and worked example(s) where appropriate: SITE SPECIFIC FORMULA FACTORS (30) Hydrotherapy Method and worked example(s) where appropriate: An allocation per hydrotherapy pool agreed by the LEA as part of the design of the school. SCHOOL SPECIFIC FORMULA FACTORS (31) Therapists 86150 142,415.1 854491 Fixed Free school meals 47546 Work related learning 394.4 38261 Outreach 20,000.0 60000 Home Tuition 20,000.0 20000 Ex - GM 1399

Teachers Pay Grant

134506



103 Table 4 2007-08

% of Nursery.