# **Education & Children's Services**

# **London Borough of Hillingdon**

# **Section 52 Budget Statement**

# School Budgets 2007/08 Funding Period 2



# **London Borough of Hillingdon**

# **Section 52 Budget Statement**

# 2007/08

# **Contents**

| Section       | Title  | Page |
|---------------|--|------|
| 2007/08       |  |      |
| SBST          | School Budget Summary Table  | 2    |
| Table 1       | LEA-level information - Local Schools Budget                       | 3    |
| Table 1 (CEL) | Central Expenditure Limit Annex                                    | 7    |
| Table 1 (YS)  | Youth Service Annex  | 8    |
| Table 2       | School level information funding by type of factor                 | 9    |
| Table 3a      | More detailed school level funding (nursery primary and secondary) | 19   |
| Table 3b      | More detailed school level funding (special)                       | 39   |
| Table 4       | Analysis of factors in the formulae                                | 42   |

Any enquiries about this document should be addressed to:

Bradley Soo,

Interim Principal Accountant - Schools Financial Planning

Education, Youth and Leisure, 4E/04 Civic Centre, Uxbridge, Middlesex,

UB8 1UW

Tel: 01895 277 725 Fax: 01895 277 007

Email: Bsoo@hillingdon.gov.uk

# SECTION 52 EDUCATION BUDGET STATEMENT

# SCHOOLS BUDGET SUMMARY TABLE

| Year    |             | Local<br>Authority<br>Name | Hillingdon    | LEA No.     | 312 | Email Address   | bsoo@hillingdon.gov.uk |
|---------|-------------|----------------------------|---------------|-------------|-----|-----------------|------------------------|
| Contact | Bradley Soo | TEL.                       | 01895 277 725 | Version No. | 1   | Completion Date | 30/03/07               |

This table provides an account of the main sources of funding available to LEAs to support their Schools Budget, including any additional funding provided by the authority.

2007-08 (a)

| 1.  | Dedicated Schools Grant - LEA's estimate of pupil numbers      | 37,914      |
|-----|--|-------------|
| 2.  | Dedicated Schools Grant - Guaranteed Unit of Funding Per Pupil | 4,179       |
| 3.a | Estimated Dedicated Schools Grant                              | 158,450,189 |
| 3.b | Dedicated Schools Grant, Carry Forward from 2006-07            | 0           |
| 4.  | School Standards Grants - including Personalisation            | 7,968,113   |
| 5.  | School Development Grant                                       | 9,343,155   |
| 6.  | Other Standards Fund Grants                                    | 4,420,965   |
| 7.  | LSC funding  | 18,827,842  |
| 8.  | LEA additional contribution                                    | 0           |
| 9.  | Total funding supporting the Schools Budget (lines 3 to 8)     | 199,010,264 |

# SECTION 52 EDUCATION BUDGET STATEMENT

Table 1 - LEA level information

| Year    | 2007-08                            | Local<br>Authority<br>Name | Hillingdon    | LEA No.     | 312 | Email Address   | lthillainayagam@hillingdon. |
|---------|------------------------------------|----------------------------|---------------|-------------|-----|-----------------|-----------------------------|
| Contact | Lydia Thillainayagam / Bradley Soo | TEL.                       | 01895 277 725 | Version No. | 1   | Completion Date | 30/03/07                    |

|  | Nursery   | Primary    | Secondary  | Special   | Gross       | Income    | Net         |
|--|-----------|------------|------------|-----------|-------------|-----------|-------------|
|  | (a)       | (b)        | (c)        | (d)       | (e)         | (f)       | (g)         |
| 1 SCHOOLS BUDGET   |           |            |            |           |             |           |             |
| 1.0.1 Individual Schools Budget  | 311,080   | 77,766,438 | 77,500,621 | 8,064,377 | 163,642,516 |           | 163,642,516 |
| 1.0.2 School Standards Grant - Maintained Schools  | 18,555    | 3,371,415  | 2,328,556  | 232,348   | 5,950,874   | 5,950,874 | 0           |
| 1.0.3 School Standards Grant - Pupil Referral Units  | 0         | 0          | 14,508     | 0         | 14,508      | 14,508    | 0           |
| 1.0.4 School Standards Grant (Personalisation) - Maintained Schools  | 0         | 629,944    | 1,340,487  | 30,600    | 2,001,031   | 2,001,031 | 0           |
| 1.0.5 School Standards Grant (Personalisation) - Pupil Referral Units  |           | 0          | 1,700      | 0         | 1,700       | 1,700     | 0           |
| 1.0.6 School Development Grant   | 3,615     | 3,498,958  | 5,499,971  | 246,474   | 9,249,018   | 9,249,018 | 0           |
| 1.0.7 Other Standards Fund Allocation - Devolved   | 1,849     | 768,102    | 468,907    | 17,697    | 1,256,555   | 1,256,555 | 0           |
| 1.0.8 Devolved School Meals Grant - Maintained Schools   | 1,084     | 80,908     | 32,548     | 6,655     | 121,195     | 121,195   | (0)         |
| 1.0.9 Devolved School Meals Grant - Pupil Referral Units   |           | 0          | 1,081      | 0         | 1,081       | 1,081     | 0           |
| 1.0.10 Targeted School Meals Grant - Devolved  | 0         | 0          | 0          | 0         | 0           | 0         | 0           |
| 1.0.11 Threshold and Performance Pay - Devolved  | 0         | 0          | 0          | 0         | 0           | 0         | 0           |
|  |           |            |            |           |             |           |             |
| 1.1.1 Support for schools in financial difficulty  | 0         | 0          | 0          | 0         | 0           | 0         | 0           |
| 1.1.2 <u>School-specific contingencies</u>   | 0         | 0          | 0          | 0         | 0           | 0         | 0           |
| 1.1.3 14 - 16 More Practical Learning Options  |           |            | 368,647    | 6,391     | 375,038     | 0         | 375,038     |
|  |           |            |            |           |             |           |             |
| 1.2.1 Provision for pupils with SEN (including assigned resources)   | 1,497     | 591,339    | 445,041    | 12,222    | 1,050,099   | 0         | 1,050,099   |
| 1.2.2 Provision for pupils with SEN, provision not included in line 1.2.1  | 810       | 320,149    | 240,943    | 6,617     | 568,519     | 0         | 568,519     |
| 1.2.3 Support for inclusion  | 0         | 0          | 0          | 0         | 0           | 0         | 0           |
| 1.2.4 Fees for pupils at independent special schools & abroad  | 0         | 0          | 0          | 4,668,890 | 4,668,890   | 0         | 4,668,890   |
| 1.2.5 SEN transport  | 0         | 0          | 0          | 0         | 0           | 0         | 0           |
| 1.2.6 Inter-authority recoupment   | 0         | 274,230    | 274,730    | 792,580   | 1,341,540   | 500,000   | 841,540     |
| 1.2.7 Fees to independent schools for pupils without SEN   | 0         | 0          | 0          | 0         | 0           | 0         | 0           |
| 1.2.8 Contribution to combined budgets   | 0         | 0          | 0          | 0         | 0           | 0         | 0           |
|  |           |            |            |           |             |           |             |
| 1.3.1 Pupil Referral Units   | 0         | 468,171    | 352,345    | 232,676   | 1,053,192   | 21,780    | 1,031,412   |
| 1.3.2 <u>Behaviour Support Services</u>  | 0         | 256,229    | 192,837    | 5,296     | 454,362     | 167,700   | 286,662     |
| 1.3.3 Education out of school  | 0         | 193,950    | 145,967    | 4,009     | 343,926     | 0         | 343,926     |
| 1.3.4 Private/voluntary/independent fees for education of children under 5   | 4,532,290 |            |            |           | 4,532,290   | 854,290   | 3,678,000   |
| A A A Och cel Marks and considerate and consid |           |            |            | T1        |             |           |             |
| 1.4.1 School Meals - nursery, primary and special schools  | 0         | 0          | _          | 0         | 0           | 0         | 0           |
| 1.4.2 Free School Meals - eligibility  | 0         | 0          | 0          | 0         | 0           | 0         | 0           |
| 1.4.3 Milk   | 0         | 0          |            | 0         | 0           | 0         | 0           |
| 1.4.4 School Kitchens - repair and maintenance   | 0         | 0          |            | 0         | 0           | 0         | 0           |

#### SECTION 52 EDUCATION BUDGET STATEMENT

Table 1 - LEA level information

| Year    | 2007-08                            | Local<br>Authority<br>Name | Hillingdon    | LEA No.     | 312 | Email Address   | Ithillainayagam@hillingdon. |
|---------|------------------------------------|----------------------------|---------------|-------------|-----|-----------------|-----------------------------|
| Contact | Lydia Thillainayagam / Bradley Soo | TEL.                       | 01895 277 725 | Version No. | 1   | Completion Date | 30/03/07                    |

|  | Nursery   | Primary    | Secondary  | Special    | Gross       | Income     | Net         |
|--|-----------|------------|------------|------------|-------------|------------|-------------|
|  | (a)       | (b)        | (c)        | (d)        | (e)         | (f)        | (g)         |
| 1.5.1 Insurance  | 0         | 0          | 0          | 0          | 0           | 0          | 0           |
| 1.5.2 Museum Services  | 0         | 0          | 0          | 0          | 0           | 0          | 0           |
| 1.5.3 <u>Library Services - nursery, primary and special schools</u> | 0         | 160,198    |            | 4,235      | 164,433     | 0          | 164,433     |
| 1.5.4 <u>School admissions</u>                                       | 230       | 90,738     | 68,289     | 1,875      | 161,132     | 0          | 161,132     |
| 1.5.5 <u>Licences/subscriptions</u>                                  | 72        | 28,156     | 21,190     | 582        | 50,000      | 0          | 50,000      |
| 1.5.6 Miscellaneous (not more than 0.1% total net SB)                | 586       | 231,332    | 174,099    | 4,781      | 410,798     | 233,520    | 177,278     |
| 1.5.7 <u>Servicing of schools forums</u>                             | 7         | 2,816      | 2,119      | 58         | 5,000       | 0          | 5,000       |
| 1.5.8 Staff costs - supply cover (not sickness)                      | 753       | 297,376    | 223,805    | 6,146      | 528,080     | 528,080    | 0           |
| 1.5.9 Supply cover - long term sickness                              | 193       | 76,280     | 57,409     | 1,577      | 135,459     | 112,150    | 23,309      |
| 1.5.10 Termination of Employment Costs                               | 0         | 0          | 0          | 0          | 0           | 0          | 0           |
|  |           |            |            |            |             |            | _           |
| 1.6.1 <u>School Development Grant - Non-Devolved</u>                 | 134       | 53,011     | 39,896     | 1,096      | 94,137      | 94,137     | 0           |
| 1.6.2 Other Standards Fund Allocation - Non-Devolved                 | 3,953     | 1,561,776  | 1,175,388  | 32,279     | 2,773,396   | 2,773,396  | 0           |
| 1.6.3 Other specific grants  | 3,491,510 | 356,424    | 268,244    | 7,367      | 4,123,545   | 4,123,545  | 0           |
| 1.6.4 Targeted School Meals Grant - Non-Devolved                     | 383       | 151,334    | 113,893    | 3,128      | 268,738     | 268,738    | 0           |
| 1.6.5 Performance Reward Grant                                       | 0         | 0          | 0          | 0          | 0           |            | 0           |
|  |           |            |            |            |             |            |             |
| 1.7.1 Capital Expenditure from Revenue (CERA) (Schools)              | 35,104    | 2,626,677  | 1,838,324  | 213,202    | 4,713,307   | 4,553,498  | 159,809     |
| 1.7.2 Prudential borrowing costs                                     | 0         | 0          | 50,000     | 0          | 50,000      | 0          | 50,000      |
|  |           |            |            |            |             |            |             |
| 1.8.1 TOTAL SCHOOLS BUDGET   | 8,403,705 | 93,855,951 | 93,241,545 | 14,603,158 | 210,104,359 | 32,826,796 | 177,277,563 |

#### 2 LEA BUDGET

#### STRATEGIC MANAGEMENT

- 2.0.1 Statutory / regulatory duties
- 2.0.2 Premature retirement costs / redundancy costs
- 2.0.3 Existing early retirement costs (commitments entered into by 31/3/99)
- 2.0.4 Residual pension liability (eg FE, Careers Service, etc.)
- 2.0.5 Joint use arrangements
- 2.0.6 Insurance
- 2.0.7 Monitoring National Curriculum Assessment
- 2.0.8 Total Strategic Management

#### SPECIFIC GRANTS AND SPECIFIC FORMULA GRANTS

- 2.1.1 School Development Grant non-devolved
- 2.1.2 Other Standards Fund non-devolved
- 2.1.3 Other specific grants
- 2.1.4 Total Specific Grants

| 2,084,250 | 0 | 2,084,250 |
|-----------|---|-----------|
| 1,108,440 |   | 1,108,440 |
| 0         | 0 | 0         |
| 24,900    | 0 | 24,900    |
| 0         | 0 | 0         |
| 0         | 0 | 0         |
| 0         | 0 | 0         |
| 3,217,590 | 0 | 3,217,590 |

| 385,366   | 385,366   | 0       |
|-----------|-----------|---------|
| 1,300,690 | 986,770   | 313,920 |
| 4,677,219 | 4,537,669 | 139,550 |
| 6,363,275 | 5,909,805 | 453,470 |
|           |           |         |

| SECTION 52 EDUCATION BUDGET STATEMENT |
|---------------------------------------|
|---------------------------------------|

2.6.1 Total LEA Central Functions

Table 1 - LEA level information

| 2.2<br>2.3<br>2.2<br>2.2<br>2.2<br>2.2                | a Thillainayagam / Bradley Soo  SPECIAL EDUCATION  2.1 Educational Psychology Service   | TEL.   | 01895 277 725             | Nursery      | Version No.    | 1                     | Completion Date       | te   | 30/03/07  |   |
|---|---|--|---------------------------|--------------|----------------|-----------------------|-----------------------|--|---|---|
| 2.2<br>2.2<br>2.2<br>2.2<br>2.3<br>2.3                |   |  |                           | Nureary      |                |                       |                       |  |   |   |
| 2.2<br>2.2<br>2.2<br>2.2<br>2.3<br>2.3                |   |  |                           | (a)          | Primary<br>(b) | Secondary<br>(c)      | Special<br>(d)        | Gross<br>(e)   | Income<br>(f)   | Net<br>(g)  |
|   | 2.1 Educational Psychology Service 2.2 SEN administration, assessment a 2.3 LEA functions in relation to child pr 2.4 Therapies and other Health Relate 2.5 Parent partnership, guidance and i 2.6 Monitoring of SEN provision 2.7 Total Special Education  SCHOOL IMPROVEMENT 3.1 School improvement   | otection<br>d Services   |                           |              |                |                       | [                     | 731,580<br>963,448<br>38,514<br>32,910<br>286,740<br>0<br>2,053,192  | 53,080<br>339,810<br>0<br>0<br>179,130<br>0<br>572,020                    | 678,500<br>623,638<br>38,514<br>32,910<br>107,610<br>0<br>1,481,172   |
| 2.4<br>2.4<br>2.5<br>2.4<br>2.4<br>2.4<br>2.4<br>2.4. | ACCESS  4.1 Asset management 4.2 Supply of school places 4.3 Excluded pupils 4.4 Behaviour support Plans 4.5 Pupil support 4.6 Home to school transport: SEN tra 4.7 Home to school transport: SEN tra 4.8 Home to college transport: SEN tra 4.9 Home to college transport: other ho 4.10 Education Welfare Service 4.11 Music Service (not Standards Func | me to school trainsport expendituome to college trainsupported) han music) | nsport expenditure<br>ure | 63<br>0<br>0 | 0              | 18,681<br>0<br>98,049 | 513<br>3,829,041<br>0 | 401,220<br>68,959<br>238,427<br>0<br>44,080<br>3,829,041<br>228,330<br>80,000<br>83,500<br>481,067<br>820,970<br>0 | 0<br>80,600<br>0<br>0<br>0<br>0<br>0<br>0<br>83,500<br>235,066<br>391,830 | 401,220<br>68,959<br>157,827<br>0<br>44,080<br>3,829,041<br>228,330<br>80,000<br>0<br>246,001<br>429,140<br>0 |

5 Table 1

8,063,981

12,055,150

20,119,131

#### SECTION 52 EDUCATION BUDGET STATEMENT

Table 1 - LEA level information

| Year    | 2007-08                            | Local<br>Authority<br>Name | Hillingdon    | LEA No.     | 312 | Email Address   | Ithillainayagam@hillingdon. |
|---------|------------------------------------|----------------------------|---------------|-------------|-----|-----------------|-----------------------------|
| Contact | Lydia Thillainayagam / Bradley Soo | TEL.                       | 01895 277 725 | Version No. | 1   | Completion Date | 30/03/07                    |

|   | Nursery<br>(a) | Primary<br>(b) | Secondary<br>(c) | Special<br>(d) | Gross<br>(e) | Income<br>(f) | Net<br>(g)  |
|---|----------------|----------------|------------------|----------------|--------------|---------------|-------------|
| YOUTH AND COMMUNITY   |                |                |                  |                |              |               |             |
| 2.7.1 Youth Service   |                |                |                  |                | 5,958,907    | 3,953,837     | 2,005,070   |
| 2.7.2 Adult and Community learning                                |                |                |                  |                | 2,784,481    | 2,599,720     | 184,761     |
| 2.7.3 Mandatory Awards  |                |                |                  |                | 0            | 0             | 0           |
| 2.7.4 Student Support under new arrangements                      |                |                |                  |                | 244,960      | 89,690        | 155,270     |
| 2.7.5 <u>Discretionary Awards</u>                                 |                |                |                  |                | 0            | 0             | 0           |
| 2.7.6 Capital Expenditure from Revenue (CERA) (Youth & Community) |                |                |                  |                | 209,700      | 0             | 209,700     |
| 2.7.7 Total Youth and Community                                   |                |                |                  |                | 9,198,048    | 6,643,247     | 2,554,801   |
|   |                |                |                  |                |              |               |             |
| 2.8.1 TOTAL LEA BUDGET  |                |                |                  |                | 29,317,179   | 14,707,228    | 14,609,951  |
| 3 TOTAL EDUCATION REVENUE EXPENDITURE                             |                |                |                  |                | 239,421,538  | 47,534,024    | 191,887,514 |
| 4 CAPITAL EXPENDITURE (excl. CERA)                                | 0              | 0              | 0                | 0              | 0            | 0             | 0           |

#### MEMORANDUM ITEMS

<sup>5</sup> Expenditure covered by LSC Grant - Include below the part of the expenditure recorded in individual lines of section 52 budget that is supported by the Learning and Skills Council.

| 5a.1<br>5a.2 | SIXTH FORM - Allocation from LSC for 16+ funding for secondary schools SIXTH FORM - Allocation from LSC for 16+ funding for special schools         | 16,787,062         | 0              | 16,787,062<br>0    | 16,787,062         | 0 |
|--------------|---|--------------------|----------------|--------------------|--------------------|---|
| 5b.1<br>5b.2 | Sixth form element included at 1.2.1 above for pupils with SEN (including Sixth form element included at 1.2.2 above for pupils with SEN, provision | 309,101<br>144,390 | 8,513<br>3,977 | 317,614<br>148,367 | 317,614<br>148,367 | 0 |
| 5b.3<br>5b.4 | Sixth form element included at 1.2.4 above for pupils at independent Sixth form element included at 1.2.7 above for pupils at independent           | 0                  | 1,218,441      | 1,218,441          | 1,218,441          | 0 |
| 5c.1         | LSC Threshold and Performance Pay Costs (included in expenditure at   | 356,358            | 0              | 356,358            | 356,358            | 0 |
| 5c.2         | LSC Threshold and Performance Pay Costs (included in expenditure at   | 0                  | 0              | 0                  | 0                  | 0 |

| YEAR    | 2007-08     | Local<br>Authority<br>Name | Hillingdon    | LEA No.    | 312 | E-Mail Address:  | bsoo@hillingdon.gov.uk |
|---------|-------------|----------------------------|---------------|------------|-----|------------------|------------------------|
| CONTACT | Bradley Soo | TEL.                       | 01895 277 725 | Version No | 1   | Completion Date: | 30/03/07               |

#### **CENTRAL EXPENDITURE LIMIT**

All LSC grant-funded expenditure to be excluded

#### Calculation of adjustment to Central Expenditure

1.0 2006-07 adjusted Central Expenditure (or legal limit if lower) (F) 10,462,398

#### Increase in adjusted ISB 2006-07 to 2007-08

2.1 Adjusted ISB 2007-08 (G) 146,499,096

2.2 Adjusted ISB 2006-07 (H) 138,175,088

#### **Calculation of Central Expenditure Limit**

3.1 Value of F x (G/H) 11,092,679

3.2 Approved addition to limit

3.3 Approved higher limit (if applicable) 11,092,679

4.1 2007-08 Central Expenditure to which limit applies 11,670,921

5.1 Is the Limit breached?

### NOTE:

If approved higher limit granted please enter reference to Schools Forum approval (minute number/date of meeting etc):

The breach of the CEL by £578,242 comprises the temporary retention of the 14-16 Practical Learning funding of £375,038.

Schools Forum approved the overall breach at its meeting held on 31st January 2007, and has been minuted accordingly.

7 CEL

# **YOUTH SERVICE ANNEX: FUNDING PERIOD 2 2007-08**

# **SECTION 52 EDUCATION BUDGET STATEMENT**

**Annex to Table 1: Youth Service** 

| YEAR    | 2007-08     | Local<br>Authority<br>Name | Hillingdon    | LEA No.     | 312 | E-Mail Address:  | ntaylor@hillingdon.gov |
|---------|-------------|----------------------------|---------------|-------------|-----|------------------|------------------------|
| CONTACT | Nick Taylor | TEL.                       | 01895 250 641 | Version No. | 1   | Completion Date: | 29/03/07               |

| YOUTH SERVICE (NET)  | LEA Direct Spend | Contracted with<br>Voluntary<br>Organisations | Contracted with Other<br>Organisations | Voluntary<br>Organisations Grant<br>Aid | TOTAL     |
|--|------------------|---|--|---|-----------|
| Management   |                  |   |  |   |           |
| Full Time  | 244,570          | 0   | 0                                      |   | 244,570   |
| Part Time  | 0                | 0   | 0                                      |   | 0         |
| Youth Workers  |                  |   |  |   |           |
| Full Time  | 464,440          | 0   | 0                                      |   | 464,440   |
| Part Time  | 488,750          | 0   | 0                                      |   | 488,750   |
| Support Staff  |                  |   |  |   |           |
| Full Time  | 218,930          | 0   | 0                                      |   | 218,930   |
| Part Time  | 239,250          | 0   | 0                                      |   | 239,250   |
| Staff Training   | 0                | 0   | 0                                      |   | 0         |
| Non-Staff Costs  | 336,320          | 12,810  | 0                                      |   | 349,130   |
| Total Running Costs (Table 1, Line 2.7.1, Net)               | 1,992,260        | 12,810  | 0                                      | 0                                       | 2,005,070 |
| Capital (Table 1, Line 2.7.6,<br>Net, Youth Service element) | 209,700          | 0   | 0                                      | 0                                       | 209,700   |
| YOUTH SERVICE TOTAL  | 2,201,960        | 12,810  | 0                                      | 0                                       | 2,214,770 |

8 YS Annex

# Local Year 2007-08 Authority Hillingdon LEA No. 312 Email Address bsoo@hillingdon.gov.uk

| Contact         Bradley Soo         TEL.         01895 277 725         Version No         1         Completion Date         26/03/07 | Year  | 2007-08        | Authority<br>Name | Hillingdon    | LEA No.     | 312 | Email Address   | bsoo@hillingdon.gov.uk |
|--|-------|----------------|-------------------|---------------|-------------|-----|-----------------|------------------------|
|  | Conta | ct Bradley Soo | TEL.              | 01895 277 725 | Version No. | 1   | Completion Date | 26/03/07               |
|  |       |                |                   |               |             |     |                 |                        |

|           | Nursery / Primary / Secondar               | y schools          | (3)<br>Total age-<br>weighted<br>funding | (4) Total Additional Pupil Led Funding | (5)<br>Total LSC<br>Funding | (6) Total Special Educational Needs (pupil | (7)<br>Social<br>Deprivation | (8) Total Special non- statemented (non pupil- led) Educational Needs | (9) Total Sitespecific factors | (10) Total School- specific factors | (11)<br>Total budget<br>adjustments | (12)<br>Minimum<br>funding<br>guarantee | (13) TO                                 | TAL BUDGET (                         | SHARE               |
|-----------|--|--------------------|--|--|-----------------------------|--|------------------------------|---|--------------------------------|-------------------------------------|-------------------------------------|---|---|--------------------------------------|---------------------|
|           | (1) School name                            | (2) DfES<br>number | £  | £                                      | £                           | £  | £                            | £   | £                              | £                                   | £                                   | £                                       | £                                       | (13a)<br>January 2007<br>Pupil Count | (14)<br>£ per pupil |
| Place-Led | Nursery Schools<br>McMillan Nursery School | 1000               | 0  | 186,759                                |                             | 0  | 0                            | 0   | 0                              | 124,321                             | o                                   | 0                                       | 311,080                                 | 66                                   | 4,713               |
|           | (26) Total/average Nursery Scho            | ols                | 0  | 186,759                                |                             | 0  | 0                            | 0   | 0                              | 124,321                             | 0                                   | 0                                       | 311,080                                 | 66                                   | 4,713               |
|           | ( 1, 1111111111111111111111111111111111    |                    |  |  |                             |  |                              |   |                                |                                     | ]                                   |   | , |                                      |                     |
|           | Primary Schools                            |                    |  |  |                             |  |                              |   |                                |                                     |                                     |   |   |                                      |                     |
|           | Belmore Primary School                     | 2000               | 1,146,143                                | 122,481                                |                             | 136,366                                    | 102,101                      | 0   | 0                              | 239,829                             | 0                                   | 0                                       | 1,746,920                               | 508                                  | 3,439               |
|           | Bourne Primary School                      | 2003               | 493,451                                  | 51,028                                 |                             | 62,351                                     | 912                          | 0   | 0                              | 172,456                             | 0                                   | 0                                       | 780,198                                 | 218                                  | 3,579               |
|           | Breakspear Junior School                   | 2004               | 836,956                                  | 0                                      |                             | 45,401                                     | 0                            | 0   | 0                              | 156,867                             | 0                                   | 0                                       | 1,039,224                               | 349                                  | 2,978               |
|           | Colham Manor Primary School                | 2010               | 1,099,156                                | 119,592                                |                             | 120,499                                    | 70,085                       | 0   | 0                              | 223,921                             | 0                                   | 0                                       | 1,633,253                               | 493                                  | 3,313               |
|           | Coteford Junior School                     | 2011               | 585,150                                  | 0                                      |                             | 265,927                                    | 16,294                       | 0   | 0                              | 208,878                             | 5,292                               | 0                                       | 1,081,541                               | 244                                  | 4,433               |
|           | Coteford Infant School                     | 2012               | 338,096                                  | 120,432                                |                             | 193,436                                    | 7,520                        | 0   | 0                              | 202,932                             | 0                                   | 0                                       | 862,415                                 | 172                                  | 5,014               |
|           | Deanesfield Primary School                 | 2016               | 1,128,513                                | 148,728                                |                             | 357,239                                    | 5,640                        | 0   | 0                              | 232,440                             | 0                                   | 0                                       | 1,872,559                               | 510                                  | 3,672               |
|           | Field End Junior School                    | 2018               | 844,151                                  | 0                                      |                             | 38,607                                     | 21,934                       | 0   | 0                              | 176,213                             | 0                                   | 0                                       | 1,080,905                               | 352                                  | 3,071               |
|           | Field End Infant School                    | 2019               | 662,241                                  | 174,008                                |                             | 38,504                                     | 6,893                        | 0   | 0                              | 189,081                             | 0                                   | 0                                       | 1,070,727                               | 328                                  | 3,264               |
|           | Glebe Primary School                       | 2020               | 660,666                                  | 77,987                                 |                             | 149,789                                    | 13,684                       | 0   | 0                              | 184,345                             | 0                                   | 0                                       | 1,086,471                               | 292                                  | 3,721               |
|           | Harefield Junior School                    | 2023               | 577,955                                  | 0                                      |                             | 45,604                                     | 25,694                       | 0   | 0                              | 171,955                             | 0                                   | 798                                     | 822,006                                 | 241                                  | 3,411               |
|           | Harefield Infant School                    | 2024               | 344,488                                  | 120,432                                |                             | 50,976                                     | 14,414                       | 0   | 0                              | 198,944                             | 0                                   | 0                                       | 729,254                                 | 175                                  | 4,167               |
|           | Harlyn Primary School                      | 2025               | 797,790                                  | 96,362                                 |                             | 65,614                                     | 0                            | 0   | 0                              | 184,079                             | 0                                   | 0                                       | 1,143,845                               | 355                                  | 3,222               |
|           | Harmondsworth Primary School               | 2026               | 466,854                                  | 56,594                                 |                             | 28,372                                     | 6,893                        | 0   | 8,362                          | 170,586                             | 0                                   | 234                                     | 737,895                                 | 212                                  | 3,481               |
|           | Heathrow Primary School                    | 2029               | 680,187                                  | 90,797                                 |                             | 46,006                                     | 0                            | 0   | 0                              | 178,380                             | 0                                   | 0                                       | 995,370                                 | 300                                  | 3,318               |
|           | Lady Bankes Junior School                  | 2032               | 673,882                                  | 0                                      |                             | 47,792                                     | 3,760                        | 0   | 0                              | 168,470                             | 0                                   | 0                                       | 893,903                                 | 281                                  | 3,181               |
|           | Lady Bankes Infant School                  | 2033               | 568,744                                  | 146,550                                |                             | 49,431                                     | 0                            | 0   | 0                              | 184,032                             | 0                                   | 8,158                                   | 956,914                                 | 275                                  | 3,480               |
|           | Longmead Primary School                    | 2034               | 417,875                                  | 55,255                                 |                             | 60,656                                     | 72,932                       | 0   | 0                              | 221,437                             | 0                                   | 0                                       | 828,155                                 | 187                                  | 4,429               |
|           | Minet Junior School                        | 2036               | 1,012,022                                | 0                                      |                             | 102,774                                    | 114,761                      | 0   | 0                              | 214,872                             | 0                                   | 0                                       | 1,444,428                               | 422                                  | 3,423               |
|           | Minet Nursery and Infant School            | 2037               | 801,905                                  | 182,591                                |                             | 79,651                                     | 90,661                       | 0   | 0                              | 212,743                             | 0                                   | 0                                       | 1,367,551                               | 385                                  | 3,552               |
|           | Newnham Junior School                      | 2038               | 729,039                                  | 0                                      |                             | 51,438                                     | 0                            | 0   | 0                              | 198,005                             | 0                                   | 0                                       | 978,481                                 | 304                                  | 3,219               |
|           | Newnham Infant and Nursery<br>School       | 2039               | 654,829                                  | 103,266                                |                             | 45,653                                     | 0                            | 0   | 0                              | 169,821                             | 0                                   | 0                                       | 973,569                                 | 300                                  | 3,245               |
|           | Ryefield Primary School                    | 2048               | 875,619                                  | 105,444                                |                             | 101,441                                    | 30,826                       | 0   | 0                              | 207,956                             | 0                                   | 0                                       | 1,321,286                               | 397                                  | 3,328               |
|           | West Drayton Primary School                | 2051               | 939,451                                  | 101,927                                |                             | 151,129                                    | 64,040                       | 0   | 0                              | 205,418                             | 0                                   | 29,754                                  | 1,491,719                               | 417                                  | 3,577               |
|           | Whitehall Junior School                    | 2052               | 765,012                                  | 0                                      |                             | 72,728                                     | 39,378                       | 0   | 0                              | 155,223                             | 0                                   | 0                                       | 1,032,341                               | 319                                  | 3,236               |

9 Table 2

Table 2 - School level information

#### SECTION 52 EDUCATION BUDGET STATEMENT

Table 2 - School level information

| Year    | 2007-08     | Local<br>Authority<br>Name | Hillingdon    | LEA No.     | 312 | Email Address   | bsoo@hillingdon.gov.uk |
|---------|-------------|----------------------------|---------------|-------------|-----|-----------------|------------------------|
| Contact | Bradley Soo | TEL.                       | 01895 277 725 | Version No. | 1   | Completion Date | 26/03/07               |

| Nursery / Primary / Secondary                   | y schools          | _(3)<br>Total age-<br>weighted<br>funding | (4) Total Additional Pupil Led Funding | (5)<br>Total LSC<br>Funding | (6) Total Special Educational Needs (pupil | (7)<br>Social<br>Deprivation | (8) Total Special non- statemented (non pupil- led) Educational Needs | (9) Total Site- specific factors | (10) Total Schoolspecific factors | (11) Total budget adjustments | (12)<br>Minimum<br>funding<br>guarantee | <u>(13) TO</u> | TAL BUDGET                           | SHARE               |
|---|--------------------|---|--|-----------------------------|--|------------------------------|---|----------------------------------|-----------------------------------|-------------------------------|---|----------------|--------------------------------------|---------------------|
| (1) School name                                 | (2) DfES<br>number | £   | £                                      | £                           | £  | £                            | £   | £                                | £                                 | £                             | £                                       | £              | (13a)<br>January 2007<br>Pupil Count | (14)<br>£ per pupil |
| Whiteheath Junior School                        | 2054               | 805,780                                   | 0                                      |                             | 39,324                                     | 0                            | 0   | 0                                | 153,446                           | 0                             | 7,497                                   | 1,006,047      | 336                                  | 2,994               |
| William Byrd School                             | 2055               | 966,965                                   | 99,039                                 |                             | 92,450                                     | 35,554                       | 0   | 27,139                           | 201,860                           | 0                             | 0                                       | 1,423,006      | 433                                  | 3,286               |
| Yeading Junior School                           | 2059               | 1,141,522                                 | 0                                      |                             | 68,827                                     | 77,486                       | 0   | 0                                | 213,571                           | 0                             | 0                                       | 1,501,406      | 476                                  | 3,154               |
| Yeading Infant and Nursery School               | 2060               | 871,473                                   | 169,781                                |                             | 63,222                                     | 55,148                       | 0   | 0                                | 217,657                           | 0                             | 0                                       | 1,377,281      | 413                                  | 3,335               |
| Hermitage Primary School                        | 2061               | 500,524                                   | 42,445                                 |                             | 22,844                                     | 0                            | 0   | 0                                | 173,864                           | 0                             | 0                                       | 739,677        | 221                                  | 3,347               |
| Brookside Primary School                        | 2062               | 842,190                                   | 114,027                                |                             | 109,142                                    | 103,132                      | 0   | 0                                | 232,607                           | 0                             | 0                                       | 1,401,098      | 382                                  | 3,668               |
| Highfield Primary School                        | 2063               | 514,767                                   | 56,594                                 |                             | 46,599                                     | 20,680                       | 0   | 0                                | 189,463                           | 0                             | 0                                       | 828,103        | 232                                  | 3,569               |
| Rabbsfarm Primary School                        | 2064               | 680,698                                   | 104,945                                |                             | 113,529                                    | 40,908                       | 0   | 0                                | 180,127                           | 0                             | 0                                       | 1,120,207      | 305                                  | 3,673               |
| Warrender Primary School                        | 2065               | 500,524                                   | 56,594                                 |                             | 22,459                                     | 0                            | 0   | 0                                | 169,524                           | 0                             | 0                                       | 749,101        | 226                                  | 3,315               |
| Breakspear Infant and Nursery                   |                    |   | 404 500                                |                             | 05.000                                     |                              |   |                                  | 470 404                           |                               |   |                |                                      |                     |
| School  | 2068               | 637,874                                   | 131,562                                |                             | 35,892                                     | 0                            | 0   | 0                                | 178,481                           | 0                             | 0                                       | 983,810        | 303                                  | 3,247               |
| Whitehall Infant School                         | 2069               | 593,494                                   | 140,145                                |                             | 60,284                                     | 25,646                       | 0   | 0                                | 189,270                           | 0                             | 0                                       | 1,008,839      | 286                                  | 3,527               |
| Whiteheath Infant and Nursery<br>School         | 2074               | 630,608                                   | 137,967                                |                             | 78.937                                     | 0                            | 0   | 0                                | 191,323                           | 0                             | 0                                       | 1,038,835      | 300                                  | 3,463               |
| Frithwood Primary School                        | 2074               | 841,760                                   | 98,540                                 |                             | 70,351                                     | 6,386                        | 0   | 0                                | 181,314                           | 0                             | 22,163                                  | 1,220,514      | 372                                  | 3,281               |
| Cranford Park Primary School                    | 2078               | 1.485.171                                 | 178.364                                |                             | 117.566                                    | 122.035                      | 0   | 0                                | 260.099                           | 0                             | 22,103                                  | 2.163.235      | 672                                  | 3,219               |
| Ruislip Gardens Primary School                  | 2080               | 806.944                                   | 114.027                                |                             | 37.903                                     | 33,166                       | 0   | 0                                | 197,434                           | 0                             | 4,732                                   | 1,194,205      | 367                                  | 3,254               |
| Hillingdon Primary School                       | 2081               | 974,113                                   | 91,295                                 |                             | 133.020                                    | 13,446                       | 0   | 0                                | 195,921                           | 0                             | 4,732                                   | 1,407,795      | 431                                  | 3,266               |
| Thiningdon't finiary ocnoor                     | 2001               | 974,113                                   | 91,295                                 |                             | 133,020                                    | 13,440                       | 0   | 0                                | 193,921                           | 0                             | U                                       | 1,407,793      | 431                                  | 3,200               |
| Wood End Park Community School                  | 2082               | 1,786,869                                 | 12,810                                 |                             | 226,349                                    | 209,793                      | 0   | 0                                | 304,318                           | 0                             | 0                                       | 2,540,139      | 736                                  | 3,451               |
| Pinkwell Primary School                         | 2083               | 1,595,920                                 | 140,145                                |                             | 307,949                                    | 114,761                      | 0   | 0                                | 277,978                           | 0                             | 0                                       | 2,436,754      | 702                                  | 3,471               |
| Cherry Lane Primary School                      | 2084               | 906,531                                   | 118,254                                |                             | 141,269                                    | 70,704                       | 0   | 0                                | 216,801                           | 0                             | 0                                       | 1,453,559      | 408                                  | 3,563               |
| Bishop Winnington-Ingram CofE<br>Primary School | 3300               | 910,238                                   | 94,184                                 |                             | 63,892                                     | 12,771                       | 0   | 0                                | 161,115                           | 0                             | 0                                       | 1,242,201      | 400                                  | 3,106               |
| Holy Trinity CofE Primary School                | 3302               | 488,363                                   | 56,594                                 |                             | 38,129                                     | 0                            | 0   | 0                                | 170,662                           | 0                             | 0                                       | 753,749        | 221                                  | 3,411               |
| St Matthew's CofE Primary School                | 3306               | 933,586                                   | 79,325                                 |                             | 69,940                                     | 48,881                       | 0   | 0                                | 202,392                           | 0                             | 0                                       | 1,334,123      | 409                                  | 3,262               |
| Dr Triplett's CofE Primary School               | 3307               | 1,003,155                                 | 84,890                                 |                             | 73,245                                     | 0                            | 0   | 0                                | 177,227                           | 0                             | 3,394                                   | 1,341,911      | 443                                  | 3,029               |
| St Swithun Wells Catholic Primary<br>School     | 3400               | 517,287                                   | 56,594                                 |                             | 21,695                                     | 0                            | 0   | 0                                | 171,475                           | 0                             | 0                                       | 767,051        | 233                                  | 3,292               |
| Botwell House Catholic Primary<br>School        | 3401               | 1,369,166                                 | 131,562                                |                             | 139,043                                    | 0                            | 0   | 0                                | 226,510                           | 0                             | 0                                       | 1,866,281      | 608                                  | 3,070               |
| St Bernadette Catholic Primary<br>School        | 3402               | 988,961                                   | 70,742                                 |                             | 43,414                                     | 3,649                        | 0   | 0                                | 180,990                           | 0                             | 0                                       | 1,287,757      | 432                                  | 2,981               |

#### SECTION 52 EDUCATION BUDGET STATEMENT

Table 2 - School level information

| Year    | 2007-08     | Local<br>Authority<br>Name | Hillingdon    | LEA No.     | 312 | Email Address   | bsoo@hillingdon.gov.uk |
|---------|-------------|----------------------------|---------------|-------------|-----|-----------------|------------------------|
| Contact | Bradley Soo | TEL.                       | 01895 277 725 | Version No. | 1   | Completion Date | 26/03/07               |

|   |                    |   |  |                             |  |                              |   | I                                | T <sub>1</sub>                    |                                     |   |                |                                      |                     |
|---|--------------------|---|--|-----------------------------|--|------------------------------|---|----------------------------------|-----------------------------------|-------------------------------------|---|----------------|--------------------------------------|---------------------|
| Nursery / Primary / Secondar                                    | y schools          | <u>(3)</u><br>Total age-<br>weighted<br>funding | (4)<br>Total<br>Additional<br>Pupil Led<br>Funding | (5)<br>Total LSC<br>Funding | (6) Total Special Educational Needs (pupil | (7)<br>Social<br>Deprivation | (8) Total Special non- statemented (non pupil- led) Educational Needs | (9) Total Site- specific factors | (10) Total Schoolspecific factors | (11)<br>Total budget<br>adjustments | (12)<br>Minimum<br>funding<br>guarantee | <u>(13) TO</u> | TAL BUDGET                           | SHARE               |
| (1) School name   | (2) DfES<br>number | £   | £  | £                           | £  | £                            | £   | £                                | £                                 | £                                   | £                                       | £              | (13a)<br>January 2007<br>Pupil Count | (14)<br>£ per pupil |
| St Catherine Catholic Primary<br>School                         | 0.400              | 500 540   | 50 504   |                             | 50.040                                     | 0                            |   |                                  | 407.044                           | 0                                   | 0.000                                   | 705 704        | 000                                  | 0.47                |
|   | 3403               | 500,548   | 56,594   |                             | 53,343                                     | 0                            | 0   | 0                                | 167,014                           | 0                                   | 8,232                                   | 785,731        | 226                                  | 3,47                |
| St Mary's Catholic Primary School Sacred Heart Catholic Primary | 3404               | 454,983   | 56,594   |                             | 33,947                                     | 10,947                       | 0   | 0                                | 176,627                           | 0                                   | 75,518                                  | 808,616        | 207                                  | 3,90                |
| School  | 3405               | 1,033,483                                       | 152,955  |                             | 69,856                                     | 0                            | 0   | 0                                | 234,504                           | 0                                   | 0                                       | 1,490,799      | 470                                  | 3,17                |
| Guru Nanak Sikh Primary School                                  | 3409               | 599,165   | 89,117   |                             | 37,110                                     | 0                            | 0   | 0                                | 197,706                           | 0                                   | 56,721                                  | 979,820        | 275                                  | 3,56                |
| Cowley St Laurence CE Primary<br>School                         | 3410               | 745,443   | 126,837  |                             | 68,430                                     | 52,649                       | 0   | 0                                | 322,496                           | 0                                   | 23,229                                  | 1,339,084      | 342                                  | 3,91                |
| Oak Farm Infant School  | 5200               | 636,563   | 147.889  |                             | 96,622                                     | 0                            | 0   | 0                                | 181,451                           | 0                                   | 7,842                                   | 1,070,368      | 308                                  | 3.47                |
| Oak Farm Junior School  | 5201               | 856,141   | 0  |                             | 77,818                                     | 0                            | 0   | 0                                | 140,089                           | 0                                   | 5,113                                   | 1,079,161      | 357                                  | 3,02                |
| Grange Park Junior School                                       | 5202               | 731,437   | 0  |                             | 54,095                                     | 63,595                       | 0   | 0                                | 168,655                           | 0                                   | 9,861                                   | 1,027,644      | 305                                  | 3,36                |
| Grange Park Infant School                                       | 5203               | 615,056   | 123,819  |                             | 150,902                                    | 54,473                       | 0   | 0                                |                                   | 0                                   | 0                                       | 1,109,895      | 289                                  | 3,84                |
| Hillside Infant School  | 5204               | 396,664   | 117,414  |                             | 41,123                                     | 912                          | 0   | 0                                | 170,552                           | 0                                   | 0                                       | 726,665        | 201                                  | 3,61                |
| Hillside Junior School  | 5205               | 565,965   | 0  |                             | 33,948                                     | 5,299                        | 0   | 0                                | 159,126                           | 0                                   | 0                                       | 764,338        | 236                                  | 3,23                |
| Charville Primary School  | 5206               | 976,467   | 130,224  |                             | 124,639                                    | 60,399                       | 0   | 0                                | 202,542                           | 0                                   | 0                                       | 1,494,271      | 442                                  | 3,38                |
| St Andrew's CofE Primary School                                 | 5208               | 493,353   | 42,445   |                             | 26,209                                     | 0                            | 0   | 0                                | 168,570                           | 0                                   | 0                                       | 730,577        | 218                                  | 3,35                |
| Hayes Park School   | 5211               | 1,540,062                                       | 155,133  |                             | 283,125                                    | 0                            | 0   | 0                                | 223,535                           | 0                                   | 0                                       | 2,201,855      | 679                                  | 3,24                |
| Middle Deemed Primary Schools                                   | <u> </u>           | 0   | 0  |                             | 0  |                              |   | 0                                | 0                                 | 0                                   |   | 0              | 0                                    |                     |
| •   |                    |   |  |                             |  |                              |   |                                  |                                   |                                     |   |                |                                      |                     |
| (27) Total/average Primary Scho                                 | ols                | 51,539,988                                      | 5,452,919  |                             | 5,795,827                                  | 1,950,842                    | 0   | 35,500                           | 12,722,823                        | 5,292                               | 263,246                                 | 77,766,438     | 22,938                               | 3,39                |
| Secondary Schools   |                    |   |  |                             |  |                              |   |                                  |                                   |                                     |   |                |                                      |                     |
| Ruislip High School   | 4023               | 491,374   | 0  | 0                           | 44,854                                     | 1,166                        | 0   | 0                                | 670,471                           | 0                                   | 0                                       | 1,207,865      | 150                                  | 8,05                |
| Bishop Ramsey CofE Voluntary<br>Aided Secondary School          | 4600               | 3,219,741                                       | 0  | 1,362,836                   | 89,344                                     | 2,438                        | 0   | 192,701                          | 331,905                           | 0                                   | 0                                       | 5,198,965      | 1,209                                | 4,30                |
| Guru Nanak Sikh Voluntary Aided<br>Secondary School             | 4654               | 1,505,568                                       | 0  | 388,367                     | 55,768                                     | 1,312                        | 0   | 0                                | 414,252                           | 0                                   | 0                                       | 2,365,267      | 501                                  | 4,72                |
| Bishopshalt School  | 5400               | 3,230,683                                       | 0  | 1,682,323                   | 346,419                                    | 15,523                       | 0   | 0                                | 370,307                           | 0                                   | 0                                       | 5,645,255      | 1,255                                | 4,49                |
| Haydon School   | 5401               | 5,052,892                                       | 0  | 2,968,597                   | 188,842                                    | 11,970                       | 0   | 0                                | 551,852                           | 0                                   | 159,949                                 | 8,934,102      | 1,997                                | 4,47                |
| Vyners School   | 5402               | 3,198,481                                       | 0  | 1,009,736                   | 314,565                                    | 7,417                        | 0   | 0                                | 323,712                           | 0                                   | 0                                       | 4,853,912      | 1,116                                | 4,34                |
| Queensmead School   | 5403               | 3,616,116                                       | 0  | 1,109,309                   | 205,360                                    | 13,319                       | 0   | 0                                | 370,363                           | 0                                   | 0                                       | 5,314,468      | 1,238                                | 4,29                |
| Uxbridge High School  | 5404               | 3,226,555                                       | 0  | 905,642                     | 238,975                                    | 128,941                      | 0   | 0                                | 406,002                           | 0                                   | 0                                       | 4,906,114      | 1,089                                | 4,50                |

#### SECTION 52 EDUCATION BUDGET STATEMENT

Table 2 - School level information

| Year  |       | 2007-08     | Local<br>Authority<br>Name | Hillingdon    | LEA No.     | 312 | Email Address   | bsoo@hillingdon.gov.uk |
|-------|-------|-------------|----------------------------|---------------|-------------|-----|-----------------|------------------------|
| Conta | act B | Bradley Soo | TEL.                       | 01895 277 725 | Version No. | 1   | Completion Date | 26/03/07               |

|  |                                 | (3)<br>Total age-<br>weighted<br>funding                           | (4) Total Additional Pupil Led Funding                                | (5)<br>Total LSC<br>Funding | (6) Total Special Educational Needs (pupil | (7)<br>Social<br>Deprivation    | (8) Total Special non- statemented (non pupil- led) Educational Needs | (9) Total Site- specific factors             | (10) Total Schoolspecific factors  | (11)<br>Total budget<br>adjustments | (12)<br>Minimum<br>funding<br>guarantee      | <u>(13) TO</u>                            | TAL BUDGET   | <u>SHARE</u>   |
|--|---------------------------------|--|---|-----------------------------|--|---------------------------------|---|--|--|-------------------------------------|--|---|--|--|
| (1) School name  | (2) DfES<br>number              | £  | £   | £                           | £  | £                               | £   | £  | £  | £                                   | £  | £   | (13a)<br>January 2007<br>Pupil Count                           | (14)<br>£ per pupil                                  |
| Northwood School   | 5405                            | 2,849,704  | 0   | 1,121,574                   | 282,977                                    | 21,850                          | 0   | 0  | 335,990  | 0                                   | 0  | 4,612,095                                 | 1,023  | 4,508  |
| Rosedale College   | 5406                            | 1,867,711  | 0   | 861,408                     | 183,700                                    | 102,230                         | 0   | 0  | 342,730  | 0                                   | 0  | 3,357,779                                 | 663  | 5,065  |
| Mellow Lane School   | 5407                            | 3,605,830  | 0   | 1,243,711                   | 762,888                                    | 56,560                          | 0   | 0  | 403,392  | 0                                   | 0  | 6,072,380                                 | 1,240  | 4,897  |
| The Douay Martyrs Catholic School  | 5408                            | 3,995,817  | 0   | 1,256,450                   | 187,995                                    | 26,355                          | 0   | 96,350                                       | 370,984  | 0                                   | 0  | 5,933,952                                 | 1,349  | 4,399  |
| Abbotsfield School   | 5409                            | 1,809,205  | 0   | 361,023                     | 113,718                                    | 10,158                          | 0   | 0  | 270,942  | 0                                   | 0  | 2,565,046                                 | 586  | 4,377  |
| Swakeleys School   | 5410                            | 3,129,558  | 0   | 781,152                     | 165,115                                    | 12,620                          | 0   | 0  | 327,315  | 0                                   | 0  | 4,415,759                                 | 1,055  | 4,186  |
| Harlington Community School  Barnhill Community High School                            | 5411                            | 3,840,838  | 0   | 848,482                     | 451,910                                    | 134,162                         | 0   | 0  | 426,594  | 0                                   | 0  | 5,701,986                                 | 1,293  | 4,410  |
| Barriniii Community Flight School  | 5412                            | 4,142,050  | U   | 886,452                     | 278,581                                    | 175,404                         | 0   | 0  | 749,693  | 0                                   | 104,058                                      | 6,336,238                                 | 1,332  | 4,757  |
|  |                                 |  |   |                             |  |                                 |   |  |  |                                     |  |   |  |  |
| (28) Total/average Secondary Scho  | iools                           | 48,782,123   | 0   | 16,787,062                  | 3,911,011                                  | 721,427                         | 0   | 289,051                                      | 6,666,503  | 0                                   | 264,006                                      | 77,421,183                                | 17,096   | 4,529  |
| Special schools  | (2) DfES number                 | · · · · · · · · · · · · · · · · · · ·                              | <u>'</u>  |                             |  | 721,427  (Z) Social Deprivation | 0   |  |  |                                     | 264,006  (12)  Minimum funding guarantee £   | 77,421,183                                |  | 4,529  |
| Special schools  | (2) DfES                        | 48,782,123  48,782,123  Total place-led funding                    | (4a) Total Pupil- led Funding   |                             |  | (7)<br>Social<br>Deprivation    | 0   | (9) Total Sitespecific factors               | (10) Total School- specific factors  | (11) Total budget adjustments       | (12)<br>Minimum<br>funding<br>guarantee      | 77,421,183                                | 17,096  TAL BUDGET  (1.3a)  January 2006                       | 4,529<br>SHARE<br>(14)                               |
| Special schools  (1) School name   | (2) DfES number                 | 48,782,123  (3a)  Total place-led funding £                        | (4a) Total Pupilled Funding   |                             |  | (Z)<br>Social<br>Deprivation    | 0   | 289,051  (9)  Total Site- specific factors £ | (10) Total School- specific factors £  | (11) Total budget, adjustments      | (12)<br>Minimum<br>funding<br>guarantee<br>£ | 77,421,183<br>(13) TO                     | 17,096  TAL BUDGET  LI3a  January 2006  Punil Count            | 4,529  SHARE  (14) £ per pupil                       |
| Special schools  (1) School name  Chantry School                                       | (2) DfES.<br>number             | 48,782,123  (3a)  Total place-led funding £  822,786               | (4a) Total Pupil- led Funding £                                       |                             |  | (7) Sporial Deprivation £       | 0   | 289,051  (9)  Total Site- specific factors £ | (10) Total School- specific factors £ 206,199                                      | (11) Total budget adjustments £     | (12) Minimum funding guarantee £             | 77,421,183<br>(13) TO<br>£                | 17,096  TAL BUDGET  (1.38)  January 2006  Pupil Count  66      | 4,529  SHARE  (14) £ per pupil  15,876               |
| Special schools  (1) School name  Chantry School The Willows School                    | (2) DfES_number  5950 7002      | 48,782,123<br>(3a)<br>Total place-led funding £  822,786 538,235   | (4a) Total Pupil- led Funding £  18,825 8,399                         |                             |  | Social Deprivation £            | 0   | 289,051  (9)  Total Site- specific factors £ | (10)<br>Total School-<br>specific<br>factors<br>£<br>206,199<br>151,775            | (11) Total budget adjustments £     | (12) Minimum funding guarantee £ 0 385       | 77,421,183  (13) TO  £  1,047,809 698,794 | 17,096  TAL BUDGET  (138)  January 2006  Pupil Count  66  38   | 4,529  SHARE  (14) £ per pupil  15,876 18,389        |
| Special schools  (1) School name  Chantry School The Willows School Meadow High School | (2) DfES_number  5950 7002 7004 | 48,782,123<br>Total place-led funding £  822,786 538,235 1,639,332 | (4a)<br>Total Pupil-<br>led Funding<br>£<br>18,825<br>8,399<br>44,600 |                             |  | Social Deprivation £            | 0   | 289,051  (9)  Total Site- specific factors £ | (10)<br>Total School-<br>specific<br>factors<br>£<br>206,199<br>151,775<br>200,669 | (11) Total budget adjustments £     | (12) Minimum funding guarantee £ 0 385       | £  1,047,809 698,794 1,896,185            | 17,096  TAL BUDGET  [138]  January 2006 Punil Count  66 38 160 | 4,529  SHARE  (14) £ per pupil  15,876 18,389 11,851 |

12

#### SECTION 52 EDUCATION BUDGET STATEMENT

#### Table 2 - School level information

| Year    | 2007-08     | Local<br>Authority<br>Name | uthority Hillingdon |             | 312 | Email Address   | bsoo@hillingdon.gov.uk |
|---------|-------------|----------------------------|---------------------|-------------|-----|-----------------|------------------------|
| Contact | Bradley Soo | TEL.                       | 01895 277 725       | Version No. | 1   | Completion Date | 26/03/07               |

| Nursery / Primary / Secondary | y schools          | (3) Total age- weighted funding | (4)<br>Total<br>Additional<br>Pupil Led<br>Funding | <u>(5)</u> | (6) Total Special Educational Needs (pupil | <u>(7)</u> | (8) Total Special non- statemented (non pupil- led) Educational Needs | ( <u>9)</u><br>Total Site- | (10) Total Schoolspecific factors | (11)<br>Total budget<br>adjustments | (12)<br>Minimum<br>funding<br>guarantee | <u>(13)</u> | TOTAL BUDGET SHARE                                |
|-------------------------------|--------------------|---------------------------------|--|------------|--|------------|---|----------------------------|-----------------------------------|-------------------------------------|---|-------------|---|
| (1) School name               | (2) DfES<br>number | £                               | £  | £          | £  | £          | £   | £                          | £                                 | £                                   | £                                       | £           | (13a)<br>January 2007<br>Pupil Count  £ per pupil |

(30) Total All Schools

106,966,140 5,807,775 16,787,062 9,706,838 2,672,269 0 337,828 20,739,124 5,292 540,749 163,563,078 40,605 4,028

#### Memorandum items

(31) Academy Funding for SEN pupils that

79,438

- (32) Academy Other Standards Fund
- (33) Academy School Development Grant
- (34) Unallocated School Development Grant
- (35) Unallocated Other Standards Fund
- (36) Unallocated Targeted School Meals
- (37) Unallocated Threshold and
- (38) Total Targeted School Meals Grant
- (39) Total ISB

163,642,516

- (40) Total Other Standards Fund
- (41) Total School Development Grant
- (42) Total Threshold and Performance Pay

|         |             | Local     |
|---------|-------------|-----------|
| Year    | 2007-08     | Authority |
|         |             | Name      |
| Contact | Bradley Soo | TEL.      |

|           |   |                    |                           | Memorandum Items            |                                      |                               |                                     |                                     |                                     |   |  |                         |                    |                             |                           |
|-----------|---|--------------------|---------------------------|-----------------------------|--------------------------------------|-------------------------------|-------------------------------------|-------------------------------------|-------------------------------------|---|--|-------------------------|--------------------|-----------------------------|---------------------------|
|           |   |                    |                           |                             |                                      |                               | Grants                              |                                     |                                     |   |  |                         | Other              |                             |                           |
|           | Nursery / Primary / Secondary           | / schools          | MFG VARIATION<br>APPLIED? | (15)<br>SCHOOL<br>STANDARDS | (16)<br>SCHOOL<br>STANDARDS<br>GRANT | (17a)<br>SCHOOL<br>DEVELOPMEN | (17b)<br>OTHER<br>STANDARDS<br>FUND | (18)<br>DEVOLVED<br>SCHOOL<br>MEALS | (19)<br>TARGETED<br>SCHOOL<br>MEALS | (20)<br>THRESHOLD<br>AND<br>PERFORMANCE | (21)<br>SUPPORT FOR<br>SCHOOLS IN<br>FINANCIAL | (22)<br>NOTIONAL<br>SEN | (23)<br>LSC Pupils | (24)<br>SCHOOL<br>OPENING / | (25)<br>DATE<br>OPENING / |
|           | (1) School name                         | (2) DfES<br>number |                           | <u>GRANT</u><br>£           | (PERSONALISATION)<br>£               | T GRANT<br>£                  | £                                   | GRANT<br>£                          | GRANT<br>£                          | PAY<br>£                                | £  | BUDGET<br>£             | (Jan 2007)<br>£    | CLOSING<br>C OR O           | dd mmm yy                 |
|           | Nursery Schools McMillan Nursery School | 1000               | No Vorieties Applied      | 18,555                      | 0                                    | 3,615                         | 4 040                               | 4.004                               | 0                                   | al                                      | 0  | 0                       |                    | Г                           |                           |
| Place-Led | McMillari Nuisery Scriool               | 1000               | No Variation Applied      | 18,555                      | U                                    | 3,015                         | 1,849                               | 1,084                               | U                                   | 0                                       | U  | U                       |                    |                             |                           |
|           | (26) Total/average Nursery School       | ols                |                           | 18,555                      | 0                                    | 3,615                         | 1,849                               | 1,084                               | 0                                   | 0                                       | 0  | 0                       |                    | ]                           |                           |
|           | Primary Schools                         |                    |                           |                             |                                      |                               |                                     |                                     |                                     |   |  |                         |                    |                             |                           |
|           | Belmore Primary School                  | 2000               | No Variation Applied      | 69,912                      | 24,833                               | 94,097                        | 22,335                              | 1,324                               | 0                                   | 0                                       | 0  | 136,366                 |                    |                             |                           |
|           | Bourne Primary School                   | 2003               | No Variation Applied      | 36,567                      | 4,804                                | 21,068                        | 4,052                               | 1,178                               | 0                                   | 0                                       | 0  | 62,351                  |                    |                             |                           |
|           | Breakspear Junior School                | 2004               | No Variation Applied      | 51,786                      | 4,269                                | 30,514                        | 5,727                               | 1,245                               | 0                                   | 0                                       | 0  | 45,401                  |                    |                             |                           |
|           | Colham Manor Primary School             | 2010               | No Variation Applied      | 67,746                      | 21,040                               | 89,692                        | 11,441                              | 1,315                               | 0                                   | 0                                       | 0  | 120,499                 |                    |                             |                           |
|           | Coteford Junior School                  | 2011               | No Variation Applied      | 39,816                      | 9,196                                | 54,113                        | 5,103                               | 1,192                               | 0                                   | 0                                       | 0  | 308,263                 |                    |                             |                           |
|           | Coteford Infant School                  | 2012               | No Variation Applied      | 30,183                      | 2,873                                | 15,889                        | 2,399                               | 1,150                               | 0                                   | 0                                       | 0  | 205,310                 |                    |                             |                           |
|           | Deanesfield Primary School              | 2016               | No Variation Applied      | 68,943                      | 7,925                                | 40,260                        | 10,396                              | 1,320                               | 0                                   | 0                                       | 0  | 357,239                 |                    |                             |                           |
|           | Field End Junior School                 | 2018               | No Variation Applied      | 52,128                      | 8,176                                | 32,575                        | 7,145                               | 1,246                               | 0                                   | 0                                       | 0  | 38,607                  |                    |                             |                           |
|           | Field End Infant School                 | 2019               | No Variation Applied      | 48,195                      | 3,613                                | 20,282                        | 6,407                               | 1,229                               | 0                                   | 0                                       | 0  | 38,504                  |                    |                             |                           |
|           | Glebe Primary School                    | 2020               | No Variation Applied      | 44,433                      | 5,096                                | 31,216                        | 5,313                               | 1,212                               | 0                                   | 0                                       | 0  | 149,789                 |                    |                             |                           |
|           | Harefield Junior School                 | 2023               | No Variation Applied      | 39,474                      | 7,819                                | 66,905                        | 4,494                               | 1,191                               | 0                                   | 0                                       | 0  | 45,604                  |                    |                             |                           |
|           | Harefield Infant School                 | 2024               | No Variation Applied      | 31,665                      | 3,262                                | 13,393                        | 1,443                               | 1,156                               | 0                                   | 0                                       | 0  | 50,976                  |                    |                             |                           |
|           | Harlyn Primary School                   | 2025               | No Variation Applied      | 51,900                      | 8,355                                | 27,934                        | 9,152                               | 1,245                               | 0                                   | 0                                       | 0  | 65,614                  |                    |                             |                           |
|           | Harmondsworth Primary School            | 2026               | No Variation Applied      | 35,826                      | 4,409                                | 23,372                        | 2,832                               | 1,175                               | 0                                   | 0                                       | 0  | 28,372                  |                    |                             |                           |
|           | Heathrow Primary School                 |                    | No Variation Applied      | 46,200                      | 3,625                                | 25,443                        | 6,478                               | 1,220                               | 0                                   | 0                                       | 0  | 46,006                  |                    |                             |                           |
|           | Lady Bankes Junior School               | 2032               | No Variation Applied      | 44,034                      | 6,942                                | 31,755                        | 4,712                               | 1,211                               | 0                                   | 0                                       | 0  | 47,792                  |                    |                             |                           |
|           | Lady Bankes Infant School               |                    | No Variation Applied      | 43,065                      | 3,459                                | 20,292                        | 4,383                               | 1,206                               | 0                                   | 0                                       | 0  | ,                       |                    |                             |                           |
|           | Longmead Primary School                 |                    | No Variation Applied      | 32,862                      | 12,269                               | 108,198                       | 9,088                               | 1,162                               | 0                                   | 0                                       | 0  | 60,656                  |                    |                             |                           |
|           | Minet Junior School                     | 2036               | No Variation Applied      | 60,108                      | 28,745                               | 122,749                       | 29,456                              | 1,281                               | 0                                   | 0                                       | 0  | 102,774                 |                    |                             |                           |
|           | Minet Nursery and Infant School         | 2037               | No Variation Applied      | 54,636                      | 13,333                               | 117,196                       | 29,005                              | 1,257                               | 0                                   | 0                                       | 0  | 79,651                  |                    |                             | <u> </u>                  |
|           | Newnham Junior School                   | 2038               | No Variation Applied      | 46,656                      | 5,522                                | 31,784                        | 6,125                               | 1,222                               | 0                                   | 0                                       | 0  | 51,438                  |                    |                             |                           |
|           | Newnham Infant and Nursery<br>School    | 2039               | No Variation Applied      | 45,687                      | 2,395                                | 17,452                        | 7,185                               | 1,218                               | 0                                   | 0                                       | 0  | 45,653                  |                    |                             |                           |
|           | Ryefield Primary School                 | 2048               | No Variation Applied      | 55,776                      | 10,472                               | 37,958                        | 8,074                               | 1,262                               | 0                                   | 0                                       | 0  | 101,441                 |                    |                             |                           |
|           | West Drayton Primary School             | 2051               | No Variation Applied      | 59,538                      | 15,534                               | 195,439                       | 17,738                              | 1,279                               | 0                                   | 0                                       | 0  | 151,129                 |                    |                             |                           |
|           | Whitehall Junior School                 | 2052               | No Variation Applied      | 48,366                      | 12,788                               | 38,739                        | 13,735                              | 1,230                               | 0                                   | 0                                       | 0  | 72,728                  |                    |                             |                           |

| Year    | 2007-08     | Local<br>Authority |
|---------|-------------|--------------------|
|         |             | Name               |
| Contact | Bradley Soo | TEL.               |

|   |                    |                           | Memorandum Items                     |   |  |   |                                  |  |                                    |  |                                   |                                  |  |                                      |
|---|--------------------|---------------------------|--------------------------------------|---|--|---|----------------------------------|--|------------------------------------|--|-----------------------------------|----------------------------------|--|--------------------------------------|
|   |                    |                           |                                      |   |  | Grants  |                                  |  |                                    |  |                                   | Other                            |  |                                      |
| Nursery / Primary / Secondary                   | / schools          | MFG VARIATION<br>APPLIED? | (15)<br>SCHOOL<br>STANDARDS<br>GRANT | (16)<br>SCHOOL<br>STANDARDS<br>GRANT<br>(PERSONALISATION) | (17a)<br>SCHOOL<br>DEVELOPMEN<br>T GRANT | (17b)<br>OTHER<br>STANDARDS<br>FUND<br>ALLOCATION | (18) DEVOLVED SCHOOL MEALS GRANT | (19)<br>TARGETED<br>SCHOOL<br>MEALS<br>GRANT | (20) THRESHOLD AND PERFORMANCE PAY | (21)<br>SUPPORT FOR<br>SCHOOLS IN<br>FINANCIAL<br>DIFFICULTY | (22)<br>NOTIONAL<br>SEN<br>BUDGET | (23)<br>LSC Pupils<br>(Jan 2007) | (24)<br>SCHOOL<br>OPENING /<br>CLOSING | (25)<br>DATE<br>OPENING /<br>CLOSING |
| (1) School name                                 | (2) DfES<br>number |                           | £                                    | £   | £  | £   | £                                | £  | £                                  | £  | £                                 | £                                | C OR O                                 | dd mmm yy                            |
| Whiteheath Junior School                        | 2054               | No Variation Applied      | 50,304                               | 6,327   | 31,194                                   | 5,705   | 1,238                            | 0  | 0                                  | 0  | 39,324                            |                                  |  |                                      |
| William Byrd School                             | 2055               | No Variation Applied      | 60,849                               | 16,433  | 79,285                                   | 17,500  | 1,284                            | 0  | 0                                  | 0  | 92,450                            |                                  |  |                                      |
| Yeading Junior School                           | 2059               | No Variation Applied      | 66,264                               | 22,473  | 101,745                                  | 29,998  | 1,308                            | 0  | 0                                  | 0  | 68,827                            |                                  |  |                                      |
| Yeading Infant and Nursery School               | 2060               | No Variation Applied      | 58,968                               | 9,411   | 33,149                                   | 26,965  | 1,276                            | 0  | 0                                  | 0  | 63,222                            |                                  |  |                                      |
| Hermitage Primary School                        |                    | No Variation Applied      | 37,194                               | 2,449   | 19,576                                   | 4,469   |                                  | 0  | 0                                  | 0  | 22,844                            |                                  |  |                                      |
| Brookside Primary School                        |                    | No Variation Applied      | 54,921                               | 21,319  | 78,192                                   | 22,022  |                                  | 0  | 0                                  | 0  | 109,142                           |                                  |  |                                      |
| Highfield Primary School                        |                    | No Variation Applied      | 38,220                               | 9,854   | 34,514                                   | 3,167   | 1,185                            | 0  | 0                                  | 0  | 46,599                            |                                  |  |                                      |
| Rabbsfarm Primary School                        |                    | No Variation Applied      | 46,542                               | 10,705  | 66,574                                   | 10,095  |                                  | 0  | 0                                  | 0  | 113,529                           |                                  |  |                                      |
| Warrender Primary School                        | 2065               | No Variation Applied      | 37,593                               | 1,439   | 18,906                                   | 3,805   | 1,182                            | 0  | 0                                  | 0  | 22,459                            |                                  |  |                                      |
| Breakspear Infant and Nursery<br>School         |                    | No Variation Applied      | 46,200                               | 2,252   | 17,382                                   | 3,580   |                                  | 0  | 0                                  | 0  | 35,892                            |                                  |  |                                      |
| Whitehall Infant School                         | 2069               | No Variation Applied      | 44,148                               | 5,923   | 20,545                                   | 11,111  | 1,211                            | 0  | 0                                  | 0  | 60,284                            |                                  |  |                                      |
| Whiteheath Infant and Nursery<br>School         |                    | No Variation Applied      | 45,231                               | 2,295   | 17,677                                   | 2,019   |                                  | 0  | 0                                  | 0  | 78,937                            |                                  |  |                                      |
| Frithwood Primary School                        |                    | No Variation Applied      | 54,408                               | 9,202   | 32,960                                   | 12,182  |                                  | 0  | 0                                  | 0  | 70,351                            |                                  |  |                                      |
| Cranford Park Primary School                    |                    | No Variation Applied      | 88,095                               | 26,657  | 112,585                                  | 41,581  | 1,404                            | 0  | 0                                  | 0  | 117,566                           |                                  |  |                                      |
| Ruislip Gardens Primary School                  |                    | No Variation Applied      | 52,527                               | 7,348   | 31,614                                   | 9,226   | 1,248                            | 0  | 0                                  | 0  | 37,903                            |                                  |  |                                      |
| Hillingdon Primary School                       | 2081               | No Variation Applied      | 60,906                               | 12,930  | 43,310                                   | 12,865  | 1,285                            | 0  | 0                                  | 0  | 133,020                           |                                  |  |                                      |
| Wood End Park Community School                  |                    | No Variation Applied      | 95,904                               | 50,516  | 272,827                                  | 49,032  | 1,438                            | 0  | 0                                  | 0  | 226,349                           |                                  |  |                                      |
| Pinkwell Primary School                         |                    | No Variation Applied      | 91,857                               | 23,115  | 154,554                                  | 40,750  | 1,420                            | 0  | 0                                  | 0  | 307,949                           |                                  |  |                                      |
| Cherry Lane Primary School                      | 2084               | No Variation Applied      | 57,657                               | 17,161  | 110,987                                  | 15,051  | 1,270                            | 0  | 0                                  | 0  | 141,269                           |                                  |  |                                      |
| Bishop Winnington-Ingram CofE<br>Primary School | 3300               | No Variation Applied      | 56,916                               | 3,282   | 28,281                                   | 7,466   | 1,267                            | 0  | 0                                  | 0  | 63,892                            |                                  |  |                                      |
| Holy Trinity CofE Primary School                | 3302               | No Variation Applied      | 35,940                               | 3,534   | 19,118                                   | 4,145   | 1,175                            | 0  | 0                                  | 0  | 38,129                            |                                  |  |                                      |
| St Matthew's CofE Primary School                | 3306               | No Variation Applied      | 58,455                               | 10,979  | 108,963                                  | 9,974   | 1,274                            | 0  | 0                                  | 0  | 69,940                            |                                  |  |                                      |
| Dr Triplett's CofE Primary School               | 3307               | No Variation Applied      | 62,217                               | 5,821   | 41,313                                   | 14,757  | 1,290                            | 0  | 0                                  | 0  | 73,245                            |                                  |  |                                      |
| St Swithun Wells Catholic Primary<br>School     | 3400               | No Variation Applied      | 38,562                               | 1,110   | 18,699                                   | 3,077   | 1,187                            | 0  | 0                                  | 0  | 21,695                            |                                  |  |                                      |
| Botwell House Catholic Primary<br>School        | 3401               | No Variation Applied      | 79,545                               | 14,614  | 44,511                                   | 16,983  | 1,366                            | 0  | 0                                  | 0  | 139,043                           |                                  |  |                                      |
| St Bernadette Catholic Primary<br>School        | 3402               | No Variation Applied      | 61,590                               | 5,169   | 33,130                                   | 8,553   | 1,288                            | 0  | 0                                  | 0  | 43,414                            |                                  |  |                                      |

| Year    | 2007-08     | Local<br>Authority<br>Name |
|---------|-------------|----------------------------|
| Contact | Bradley Soo | TEL.                       |

|   |                    |                           |                                      |   |  |   | N                                | lemorandum It                    | ems  |  |                                   |                                  |  |                                      |
|---|--------------------|---------------------------|--------------------------------------|---|--|---|----------------------------------|----------------------------------|--|--|-----------------------------------|----------------------------------|--|--------------------------------------|
|   |                    |                           |                                      |   |  | Grants  |                                  |                                  |  |  |                                   | Other                            |  |                                      |
| Nursery / Primary / Secondary                       | y schools          | MFG VARIATION<br>APPLIED? | (15)<br>SCHOOL<br>STANDARDS<br>GRANT | (16)<br>SCHOOL<br>STANDARDS<br>GRANT<br>(PERSONALISATION) | (17a)<br>SCHOOL<br>DEVELOPMEN<br>T GRANT | (17b)<br>OTHER<br>STANDARDS<br>FUND<br>ALLOCATION | (18) DEVOLVED SCHOOL MEALS GRANT | (19) TARGETED SCHOOL MEALS GRANT | (20)<br>THRESHOLD<br>AND<br>PERFORMANCE<br>PAY | (21)<br>SUPPORT FOR<br>SCHOOLS IN<br>FINANCIAL<br>DIFFICULTY | (22)<br>NOTIONAL<br>SEN<br>BUDGET | (23)<br>LSC Pupils<br>(Jan 2007) | (24)<br>SCHOOL<br>OPENING /<br>CLOSING | (25)<br>DATE<br>OPENING /<br>CLOSING |
| (1) School name                                     | (2) DfES<br>number |                           | £                                    | £   | £  | £   | £                                | £                                | £  | £  | £                                 | £                                | C OR O                                 | dd mmm yy                            |
| St Catherine Catholic Primary                       |                    |                           |                                      |   |  |   |                                  |                                  |  |  |                                   |                                  |  |                                      |
| School  | 3403               | No Variation Applied      | 37,818                               | 2,508   | 19,634                                   | 7,935   | 1,183                            | 0                                | 0  | 0  | 53,343                            |                                  |  |                                      |
| St Mary's Catholic Primary School                   | 3404               | No Variation Applied      | 35,484                               | 5,469   | 24,418                                   | 5,486   | 1,173                            | 0                                | 0  | 0  | 33,947                            |                                  |  |                                      |
| Sacred Heart Catholic Primary                       |                    |                           |                                      |   |  |   |                                  |                                  |  |  |                                   |                                  |  |                                      |
| School  |                    | No Variation Applied      | 64,953                               | 3,030   | 36,309                                   | 5,740   |                                  |                                  | 0  | 0  | 69,856                            |                                  |  | ļ                                    |
| Guru Nanak Sikh Primary School                      | 3409               | No Variation Applied      | 44,688                               | 2,897   | 27,555                                   | 8,145   | 1,206                            | 0                                | 0  | 0  | 37,110                            |                                  |  | ļ                                    |
| Cowley St Laurence CE Primary School                | 3410               | No Variation Applied      | 50,646                               | 12,600  | 102,972                                  | 8,381   | 1,240                            | 0                                | 0  | 0  | 68,430                            |                                  |  |                                      |
| Oak Farm Infant School                              | 5200               | No Variation Applied      | 46,656                               | 2,314   | 18,763                                   | 5,363   | 1,222                            | 0                                | 0  | 0  | 96,622                            |                                  |  |                                      |
| Oak Farm Junior School                              | 5201               | No Variation Applied      | 52,698                               | 6,392   | 36,234                                   | 7,979   | 1,249                            | 0                                | 0  | 0  | 77,818                            |                                  |  |                                      |
| Grange Park Junior School                           | 5202               | No Variation Applied      | 46,770                               | 14,694  | 80,884                                   | 21,211  | 1,223                            | 0                                | 0  | 0  | 54,095                            |                                  |  |                                      |
| Grange Park Infant School                           | 5203               | No Variation Applied      | 44,889                               | 6,613   | 53,249                                   | 20,815  | 1,214                            | 0                                | 0  | 0  | 150,902                           |                                  |  |                                      |
| Hillside Infant School                              | 5204               | No Variation Applied      | 33,831                               | 2,870   | 12,549                                   | 8,030   | 1,166                            | 0                                | 0  | 0  | 41,123                            |                                  |  |                                      |
| Hillside Junior School                              | 5205               | No Variation Applied      | 38,904                               | 6,392   | 25,394                                   | 9,946   | 1,188                            | 0                                | 0  | 0  | 33,948                            |                                  |  |                                      |
| Charville Primary School                            | 5206               | No Variation Applied      | 61,704                               | 14,655  | 76,710                                   | 17,091  | 1,288                            | 0                                | 0  | 0  | 124,639                           |                                  |  |                                      |
| St Andrew's CofE Primary School                     | 5208               | No Variation Applied      | 36,681                               | 2,017   | 21,183                                   | 2,489   | 1,178                            | 0                                | 0  | 0  | 26,209                            |                                  |  |                                      |
| Hayes Park School                                   | 5211               | No Variation Applied      | 89,178                               | 14,421  | 83,197                                   | 19,195  | 1,409                            | 0                                | 0  | 0  | 283,126                           |                                  |  |                                      |
| Middle Deemed Primary Schools                       | <b>;</b>           |                           |                                      |   |  |   |                                  |                                  |  |  |                                   |                                  |  |                                      |
|   |                    | No Variation Applied      |                                      |   |  |   |                                  |                                  |  |  |                                   |                                  |  |                                      |
|   |                    |                           |                                      |   | •  |   |                                  |                                  |  |  | •                                 | •                                |  | •                                    |
| (27) Total/average Primary Scho                     | ols                |                           | 3,371,415                            | 629,944   | 3,498,958                                | 768,102   | 80,908                           | 0                                | 0  | 0  | 5,850,038                         |                                  |  |                                      |
| Secondary Schools                                   |                    |                           |                                      |   |  |   |                                  |                                  |  |  |                                   |                                  | _                                      |                                      |
| Ruislip High School                                 | 4023               | No Variation Applied      | 30,150                               | 12,750  | 14.123                                   | 1.770   | 1,575                            | 0                                | 0  | 0  | 44,854                            | 0                                |  |                                      |
| Bishop Ramsey CofE Voluntary Aided Secondary School |                    | No Variation Applied      | 158,289                              | 38,370  | 227,740                                  | 13,256  | , ,                              |                                  | 0  | 0  | 89,344                            | 288                              |  |                                      |
| Guru Nanak Sikh Voluntary Aided<br>Secondary School |                    | No Variation Applied      | 128,929                              | 24,900  | 63,667                                   | 10,557  | 1,751                            | 0                                | 0  | 0  | 55,768                            | 72                               |  |                                      |
| Bishopshalt School                                  |                    | No Variation Applied      | 163,855                              | 71,117  | 268,580                                  | 9,676   | 2,128                            | 0                                | 0  | -  | 346,419                           | 331                              |  | †                                    |
| Haydon School                                       | 5401               | No Variation Applied      | 253,637                              | 77,761  | 367,851                                  | 10,078  |                                  |                                  |  |  | 188,842                           | 547                              |  | †                                    |
| Vyners School                                       |                    | No Variation Applied      | 147,036                              | 30,179  | 219,734                                  | 6,562   | 2,058                            | 0                                | 0  |  | 314,565                           | 202                              |  | 1                                    |
| Queensmead School                                   |                    | No Variation Applied      | 161,798                              | 82,590  | 240,472                                  | 18,277  | 2,119                            | 0                                | 0  | 0  | 205,360                           | 213                              |  |                                      |
| Uxbridge High School                                |                    | No Variation Applied      | 143,769                              | 110,747   | 493,696                                  | 35,679  |                                  |                                  | 0  | 0  | 238,975                           | 170                              |  |                                      |

16

|         |             | Local     |
|---------|-------------|-----------|
| Year    | 2007-08     | Authority |
|         |             | Name      |
| Contact | Bradley Soo | TEL.      |

|                                   |                    |                           |                                      |   |  |                                       | N/                               | lemorandum It                                | ems  |  |                                   |                                  |  |  |
|-----------------------------------|--------------------|---------------------------|--------------------------------------|---|--|---------------------------------------|----------------------------------|--|--|--|-----------------------------------|----------------------------------|--|--|
|                                   |                    |                           |                                      |   |  | Grants                                | IV                               | iemorandum it                                | 61113  |  |                                   | Other                            |  |  |
| Nursery / Primary / Secondary     | schools            | MFG VARIATION<br>APPLIED? | (15)<br>SCHOOL<br>STANDARDS<br>GRANT | (16)<br>SCHOOL<br>STANDARDS<br>GRANT<br>(PERSONALISATION) | (17a)<br>SCHOOL<br>DEVELOPMEN<br>T GRANT | (17b) OTHER STANDARDS FUND ALLOCATION | (18) DEVOLVED SCHOOL MEALS GRANT | (19)<br>TARGETED<br>SCHOOL<br>MEALS<br>GRANT | (20)<br>THRESHOLD<br>AND<br>PERFORMANCE<br>PAY | (21)<br>SUPPORT FOR<br>SCHOOLS IN<br>FINANCIAL<br>DIFFICULTY | (22)<br>NOTIONAL<br>SEN<br>BUDGET | (23)<br>LSC Pupils<br>(Jan 2007) | (24)<br>SCHOOL<br>OPENING /<br>CLOSING | (25)<br>DATE<br>OPENING<br>CLOSING               |
| (1) School name                   | (2) DfES<br>number |                           | £                                    | £   | £  | £                                     | £                                | £  | £  | £  | £                                 | £                                | C OR O                                 | dd mmm   |
| Northwood School                  | 5405               | No Variation Applied      | 135,783                              | 90,880  | 205,956                                  | 17,037                                | 2,012                            | 0  | 0  | 0  | 282,977                           | 217                              |  |  |
| Rosedale College                  | 5406               | No Variation Applied      | 92,270                               | 111,129   | 374,510                                  | 73,621                                | 1,832                            | 0  | 0  | 0  | 183,700                           | 143                              |  |  |
| Mellow Lane School                | 5407               | No Variation Applied      | 162,040                              | 134,653   | 1,237,502                                | 29,080                                | 2,120                            | 0  | 0  | 0  | 762,888                           | 211                              |  |  |
| The Douay Martyrs Catholic School | 5408               | No Variation Applied      | 175,229                              | 84,054  | 292,851                                  | 30,579                                |                                  |  | 0  | 0  | 187,995                           | 212                              |  |  |
| Abbotsfield School                | 5409               | No Variation Applied      | 94,491                               | 55,911  | 181,571                                  | 11,063                                | 1,793                            | 0  | 0  | 0  | 113,718                           | 74                               |  |  |
| Swakeleys School                  | 5410               | No Variation Applied      | 139,655                              | 78,697  | 211,073                                  | 15,597                                | 2,028                            | 0  | 0  | 0  | 165,115                           | 160                              |  |  |
| Harlington Community School       | 5411               | No Variation Applied      | 168,453                              | 164,344   | 255,216                                  | 73,851                                | 2,147                            | 0  | 0  | 0  | 451,910                           | 196                              |  |  |
| Barnhill Community High School    | 5412               | No Variation Applied      | 173,172                              | 172,405   | 229,850                                  | 79,085                                | 2,166                            | 0  | 0  | 0  | 278,581                           | 149                              |  |  |
| (28) Total/average Secondary Sch  | hools              |                           | 2,328,556                            | 1,340,487   | 4,884,392                                | 435,768                               |                                  |  | 0  | 0  | 3,911,012                         | 3,185                            | <u> </u>                               |  |
|                                   |                    |                           |                                      |   |  | Cronto                                | IV.                              | lemorandum It                                | ems  | I  |                                   | Other                            |  |  |
| Special schools                   |                    |                           | (15)<br>SCHOOL<br>STANDARDS<br>GRANT | (16)<br>SCHOOL<br>STANDARDS<br>GRANT<br>(PERSONALISATION) | (17a)<br>SCHOOL<br>DEVELOPMEN<br>T GRANT | (17b) OTHER STANDARDS FUND ALLOCATION | (18) DEVOLVED SCHOOL MEALS GRANT | (19)<br>TARGETED<br>SCHOOL<br>MEALS<br>GRANT | (20)<br>THRESHOLD<br>AND<br>PERFORMANCE<br>PAY | (21)<br>SUPPORT FOR<br>SCHOOLS IN<br>FINANCIAL<br>DIFFICULTY |                                   | Other                            | (24)<br>SCHOOL<br>OPENING /<br>CLOSING | (25)<br>DATE<br>OPENING<br>CLOSING               |
| (1) School name                   | (2) DfES<br>number |                           | £                                    | £   | £  | £                                     | £                                | £  | £  | £  |                                   |                                  | C OR O                                 | dd mm y  |
| Chantry School                    | 5950               |                           | 39,842                               | 5,000   | 92,113                                   | 1,187                                 | 1,103                            | l 0  | 0  | 0  | Ī                                 |                                  |  | Ι  |
| The Willows School                | 7002               |                           | 32,306                               | 5,000   | 21,307                                   | 1,075                                 |                                  | 0  | 0  |  | t                                 |                                  |  |  |
| Meadow High School                | 7004               |                           | 46,556                               | 5,600   | 47,791                                   | 6,104                                 |                                  | 0  | 0  |  | t                                 |                                  |  |  |
| Hedgewood School                  | 7009               |                           | 40,767                               | 5,000   | 31,745                                   | 2,488                                 |                                  |  | 0  |  | İ                                 |                                  |  |  |
| Moorcroft School                  | 7010               |                           | 36,296                               | 5,000   | 26,757                                   | 3,317                                 | 1,102                            |  | 0  |  | t                                 |                                  |  |  |
|                                   |                    |                           |                                      | ,   | ,  |                                       |                                  | 1  |  |  | t                                 |                                  | -                                      | <del>                                     </del> |
| Grangewood School                 | 7012               |                           | 36,581                               | 5,000   | 26,761                                   | 3,526                                 | 1,103                            | 0  | 0  | 0  |                                   |                                  |  |  |

#### SECTION 52 EDUCATION BUDGET STATEMENT

| Year    | 2007-08     | Local<br>Authority<br>Name |
|---------|-------------|----------------------------|
| Contact | Bradley Soo | TEL.                       |

(42) Total Threshold and Performance Pay

|                                 |                    |                           |                                      |   |  |                                       | N  | emorandum Ite                                | ems  |  |                                   |                                  |  |                                      |
|---------------------------------|--------------------|---------------------------|--------------------------------------|---|--|---------------------------------------|--|--|--|--|-----------------------------------|----------------------------------|--|--------------------------------------|
|                                 |                    |                           |                                      |   | ·  | Grants                                |  |  | ·  |  |                                   | Other                            |  |                                      |
| Nursery / Primary / Secondar    | ry schools         | MFG VARIATION<br>APPLIED? | (15)<br>SCHOOL<br>STANDARDS<br>GRANT | (16)<br>SCHOOL<br>STANDARDS<br>GRANT<br>(PERSONALISATION) | (17a)<br>SCHOOL<br>DEVELOPMEN<br>T GRANT | (17b) OTHER STANDARDS FUND ALLOCATION | (18)<br>DEVOLVED<br>SCHOOL<br>MEALS<br>GRANT | (19)<br>TARGETED<br>SCHOOL<br>MEALS<br>GRANT | (20)<br>THRESHOLD<br>AND<br>PERFORMANCE<br>PAY | (21) SUPPORT FOR SCHOOLS IN FINANCIAL DIFFICULTY | (22)<br>NOTIONAL<br>SEN<br>BUDGET | (23)<br>LSC Pupils<br>(Jan 2007) | (24)<br>SCHOOL<br>OPENING /<br>CLOSING | (25)<br>DATE<br>OPENING /<br>CLOSING |
| (1) School name                 | (2) DfES<br>number |                           | £                                    | £   | £  | £                                     | £  | £  | £  | £  | £                                 | £                                | C OR O                                 | dd mmm yy                            |
| (30) Total All Schools          |                    |                           | 5,950,874                            | 2,001,031   | 8,633,439                                | 1,223,416                             | 121,195                                      | 0  | 0  | 0  | 9,761,050                         | 3,185                            |  |                                      |
| Memorandum items                |                    |                           |                                      |   |  |                                       |  |  |  |  |                                   |                                  |  |                                      |
| (31) Academy Funding for SEN    | pupils that        |                           |                                      |   |  |                                       |  |  |  |  |                                   |                                  |  |                                      |
| (32) Academy Other Standards    | Fund               |                           |                                      |   |  | 33,139                                |  |  |  |  |                                   |                                  |  |                                      |
| (33) Academy School Developm    | nent Grant         |                           |                                      |   | 615,579                                  |                                       |  |  |  |  |                                   |                                  |  |                                      |
| (34) Unallocated School Develop | pment Grant        |                           |                                      |   | 0  |                                       |  |  |  |  |                                   |                                  |  |                                      |
| (35) Unallocated Other Standard | ds Fund            |                           |                                      |   |  | 0                                     |  |  |  |  |                                   |                                  |  |                                      |
| (36) Unallocated Targeted Scho  | ool Meals          |                           |                                      |   |  |                                       |  | 0  |  |  |                                   |                                  |  |                                      |
| (37) Unallocated Threshold and  |                    |                           |                                      |   |  |                                       |  | ĺ  | 0  | 1  |                                   |                                  |  |                                      |
| (38) Total Targeted School Meal | ls Grant           |                           |                                      |   |  |                                       |  | 0  |  |  |                                   |                                  |  |                                      |
| (39) Total ISB                  |                    |                           |                                      |   |  |                                       |  |  |  |  |                                   |                                  |  |                                      |
| (40) Total Other Standards Fund | d                  |                           |                                      |   |  | 1,256,555                             |  |  |  |  |                                   |                                  |  |                                      |
| (41) Total School Development   | Grant              |                           |                                      |   | 9,249,018                                |                                       |  |  |  |  |                                   |                                  |  |                                      |

# SECTION 52 EDUCATION BUDGET STATEMENT

#### Table 3a - School level information

|                         |                     |  | Lacal  |   |                      |  |   |   | 1   |  |  |   | 1        |             |          |
|-------------------------|---------------------|--|--|---|----------------------|--|---|---|---|--|--|---|----------|-------------|----------|
| Year                    |                     | 2007-08  | Local<br>Authority<br>Name   | Hillingdon  |                      |  | LEA No.   | 312   | Email Addro   | ess  | bsoo@hillir  | ngdon.gov.u   | <u>k</u> |             |          |
| Contact                 | Bradley So          | 00   | TEL.   | 01895 277 7   | 725                  |  | Version No  | 1   | Completion  | Date   | 26/03/07   |   |          |             |          |
|                         |                     |  |  |   |                      |  |   |   |   |  |  |   |          |             |          |
|                         |                     | Table 3a   |  | Pupils funde  | ed by year/ag        | ge groups - a  | ge-weighted   | <u>funding</u>  |   |  | 1  | 1   |          |             |          |
|                         |                     |  |  |   |                      |  | Year 1  | Year 2  | Year 3  | Year 4   | Year 5   | Year 6  | Year 7   | Year 8      | Year 9   |
|                         |                     | Nursery / Primary / Secondary sch  | ools   | nursery 3 yr<br>olds  | nursery 4 yr<br>olds | Reception  | Key S   | tage 1  |   | Key S  | Stage 2  |   |          | Key Stage 3 |          |
|                         |                     | Unit va  | lue Nursery (£)  | )   |                      |  |   |   |   |  |  |   |          |             |          |
|                         | Sorting             |  | alue Primary (£)   | )   |                      | 2567.79  | 2422.14   | 2422.14   | 2398.16   | 2398.16  | 2398.16  | 2398.16   |          |             | <u> </u> |
| Place-Led               | column for          |  | Secondary (£)  |   |                      |  |   |   |   |  |  |   | 3275.82  | 3275.82     | 3275.8   |
| or Pupil-Led<br>Funding | Authorities own use | (1) School name  | (2) DfES<br>number   | Pupils  | <u>Pupils</u>        | <u>Pupils</u>  | <u>Pupils</u>   | Pupils  | <u>Pupils</u>   | Pupils   | Pupils   | <u>Pupils</u>   | Pupils   | Pupils      | Pupils   |
|                         | -                   | Numer  | •  | •   |                      | •  |   |   |   |  |  | '   |          | •           |          |
| Place-Led               | ı                   | Nursery McMillan Nursery School  | 1000   | 66  |                      |  |   |   |   |  |  |   |          |             |          |
| Place-Lec               | 1                   | MCMIIIari Nursery School   | 1000   | 00  |                      |  |   |   |   |  |  |   |          |             |          |
|                         |                     | Nursery Total  |  | 66  | 0                    |  |   |   |   |  |  |   |          |             |          |
|                         |                     | Primary  |  |   |                      |  |   |   |   |  |  |   |          |             |          |
|                         |                     | IRelmore Primary School  | 2000   | 35  |                      | 50   | 72  | 67  | 71  | 77   | 70   | 66  |          |             |          |
|                         |                     | Belmore Primary School   | 2000   | 35<br>15  |                      | 50   | 72<br>28  | 67  |   | 77   |  |   |          |             |          |
|                         |                     | Bourne Primary School  | 2003   | 15  |                      | 31   | 28  | 29  | 32  | 28   | 24   | 31  |          |             |          |
|                         |                     | Bourne Primary School<br>Breakspear Junior School  | 2003<br>2004   | 15<br>0   |                      | 31<br>0  | 28<br>0   | 29<br>0   | 32<br>82  | 28<br>90   | 24<br>90   | 31<br>87  |          |             |          |
|                         |                     | Bourne Primary School Breakspear Junior School Colham Manor Primary School   | 2003<br>2004<br>2010   | 15<br>0<br>40   |                      | 31<br>0<br>60  | 28<br>0<br>53   | 29<br>0<br>56   | 32<br>82<br>66  | 28<br>90<br>73   | 24<br>90<br>69   | 31<br>87<br>76  |          |             |          |
|                         |                     | Bourne Primary School Breakspear Junior School Colham Manor Primary School Coteford Junior School  | 2003<br>2004<br>2010<br>2011   | 15<br>0<br>40<br>0  |                      | 31<br>0<br>60<br>0   | 28<br>0<br>53   | 29<br>0<br>56<br>0  | 32<br>82<br>66<br>48  | 28<br>90   | 24<br>90<br>69   | 31<br>87  |          |             |          |
|                         |                     | Bourne Primary School Breakspear Junior School Colham Manor Primary School Coteford Junior School Coteford Infant School   | 2003<br>2004<br>2010<br>2011<br>2012   | 15<br>0<br>40<br>0<br>35  |                      | 31<br>0<br>60<br>0<br>43   | 28<br>0<br>53<br>0<br>39  | 29<br>0<br>56<br>0<br>55  | 32<br>82<br>66<br>48  | 28<br>90<br>73<br>56   | 24<br>90<br>69<br>71   | 31<br>87<br>76<br>69  |          |             |          |
|                         |                     | Bourne Primary School Breakspear Junior School Colham Manor Primary School Coteford Junior School Coteford Infant School Deanesfield Primary School  | 2003<br>2004<br>2010<br>2011<br>2012<br>2016   | 15<br>0<br>40<br>0  |                      | 31<br>0<br>60<br>0   | 28<br>0<br>53<br>0<br>39<br>50  | 29<br>0<br>56<br>0  | 32<br>82<br>66<br>48<br>70  | 28<br>90<br>73<br>56   | 24<br>90<br>69<br>71   | 31<br>87<br>76<br>69  |          |             |          |
|                         |                     | Bourne Primary School Breakspear Junior School Colham Manor Primary School Coteford Junior School Coteford Infant School Deanesfield Primary School Field End Junior School  | 2003<br>2004<br>2010<br>2011<br>2012<br>2016<br>2018   | 15<br>0<br>40<br>0<br>35<br>45  |                      | 31<br>0<br>60<br>0<br>43<br>62   | 28<br>0<br>53<br>0<br>39<br>50  | 29<br>0<br>56<br>0<br>55<br>69  | 32<br>82<br>66<br>48<br>70<br>73  | 28<br>90<br>73<br>56   | 24<br>90<br>69<br>71   | 31<br>87<br>76<br>69  |          |             |          |
|                         |                     | Bourne Primary School Breakspear Junior School Colham Manor Primary School Coteford Junior School Coteford Infant School Deanesfield Primary School Field End Junior School  | 2003<br>2004<br>2010<br>2011<br>2012<br>2016<br>2018<br>2019   | 15<br>0<br>40<br>0<br>35<br>45<br>0   |                      | 31<br>0<br>60<br>0<br>43   | 28<br>0<br>53<br>0<br>39<br>50<br>0   | 29<br>0<br>56<br>0<br>55<br>69  | 32<br>82<br>66<br>48<br>70<br>73  | 28<br>90<br>73<br>56<br>67<br>95                                     | 24<br>90<br>69<br>71<br>63<br>88   | 31<br>87<br>76<br>69<br>84<br>96  |          |             |          |
|                         |                     | Bourne Primary School Breakspear Junior School Colham Manor Primary School Coteford Junior School Coteford Infant School Deanesfield Primary School Field End Junior School Glebe Primary School   | 2003<br>2004<br>2010<br>2011<br>2012<br>2016<br>2018<br>2019<br>2020   | 15<br>0<br>40<br>0<br>35<br>45  |                      | 31<br>0<br>60<br>0<br>43<br>62<br>0  | 28<br>0<br>53<br>0<br>39<br>50  | 29<br>0<br>56<br>0<br>55<br>69<br>0   | 32<br>82<br>66<br>48<br>70<br>73  | 28<br>90<br>73<br>56<br>67<br>95                                     | 24<br>90<br>69<br>71<br>63<br>88   | 31<br>87<br>76<br>69<br>84<br>96  |          |             |          |
|                         |                     | Bourne Primary School Breakspear Junior School Colham Manor Primary School Coteford Junior School Coteford Infant School Deanesfield Primary School Field End Junior School Glebe Primary School Harefield Junior School   | 2003<br>2004<br>2010<br>2011<br>2012<br>2016<br>2018<br>2019<br>2020<br>2020   | 15<br>0<br>40<br>0<br>35<br>45<br>0<br>60<br>20   |                      | 31<br>0<br>60<br>0<br>43<br>62<br>0<br>90<br>40  | 28<br>0<br>53<br>0<br>39<br>50<br>0<br>88<br>36   | 29<br>0<br>56<br>0<br>55<br>69<br>0<br>90<br>30   | 32<br>82<br>66<br>48<br>70<br>73<br>40  | 28<br>90<br>73<br>56<br>67<br>95                                     | 24<br>90<br>69<br>71<br>63<br>88   | 31<br>87<br>76<br>69<br>84<br>96  |          |             |          |
|                         |                     | Bourne Primary School Breakspear Junior School Colham Manor Primary School Coteford Junior School Coteford Infant School Deanesfield Primary School Field End Junior School Field End Infant School Glebe Primary School Harefield Junior School   | 2003<br>2004<br>2010<br>2011<br>2012<br>2016<br>2018<br>2019<br>2020   | 15<br>0<br>40<br>0<br>35<br>45<br>0<br>60<br>20<br>0<br>35  |                      | 31<br>0<br>60<br>0<br>43<br>62<br>0<br>90<br>40<br>0   | 28<br>0<br>53<br>0<br>39<br>50<br>0<br>88<br>36   | 29<br>0<br>566<br>0<br>55<br>69<br>0  | 32<br>82<br>66<br>48<br>70<br>73<br>40<br>68                                      | 28<br>90<br>73<br>56<br>67<br>95                                     | 24<br>90<br>69<br>71<br>63<br>88<br>39<br>53                               | 31<br>87<br>76<br>69<br>84<br>96<br>32<br>60                                      |          |             |          |
|                         |                     | Bourne Primary School Breakspear Junior School Colham Manor Primary School Coteford Junior School Coteford Infant School Deanesfield Primary School Field End Junior School Field End Junior School Glebe Primary School Harefield Junior School Harefield Junior School Harlyn Primary School   | 2003<br>2004<br>2010<br>2011<br>2012<br>2016<br>2018<br>2019<br>2020<br>2023<br>2024<br>2025   | 15<br>0<br>40<br>0<br>35<br>45<br>0<br>60<br>20<br>0<br>35  |                      | 31<br>0<br>60<br>0<br>43<br>62<br>0<br>90<br>40<br>0<br>37   | 28<br>0<br>53<br>0<br>39<br>50<br>0<br>88<br>36<br>0  | 29<br>0<br>56<br>0<br>55<br>69<br>0<br>90<br>30<br>0<br>55                                    | 32<br>82<br>66<br>48<br>70<br>73<br>40<br>68                                      | 28<br>90<br>73<br>56<br>67<br>95<br>55<br>60                         | 24<br>90<br>69<br>71<br>63<br>88<br>39<br>53                               | 31<br>87<br>76<br>69<br>84<br>96<br>32<br>60                                      |          |             |          |
|                         |                     | Bourne Primary School Breakspear Junior School Colham Manor Primary School Coteford Junior School Coteford Infant School Deanesfield Primary School Field End Junior School Field End Infant School Glebe Primary School Harefield Junior School   | 2003<br>2004<br>2010<br>2011<br>2012<br>2016<br>2018<br>2019<br>2020<br>2023<br>2024   | 15<br>0<br>40<br>0<br>35<br>45<br>0<br>60<br>20<br>0<br>35<br>25  |                      | 31<br>0<br>60<br>0<br>43<br>62<br>0<br>90<br>40<br>0   | 28<br>0<br>53<br>0<br>39<br>50<br>0<br>88<br>36<br>0<br>53  | 29<br>0<br>56<br>0<br>55<br>69<br>0<br>90<br>30<br>0  | 32<br>82<br>66<br>48<br>70<br>73<br>40<br>68                                      | 28<br>90<br>73<br>56<br>67<br>95<br>55<br>60                         | 24<br>90<br>69<br>71<br>63<br>88<br>39<br>53                               | 31<br>87<br>76<br>69<br>84<br>96<br>32<br>60                                      |          |             |          |
|                         |                     | Bourne Primary School Breakspear Junior School Colham Manor Primary School Coteford Junior School Coteford Infant School Deanesfield Primary School Field End Junior School Field End Junior School Glebe Primary School Harefield Junior School Harefield Junior School Harlyn Primary School Harmondsworth Primary School  | 2003<br>2004<br>2010<br>2011<br>2012<br>2016<br>2018<br>2019<br>2020<br>2023<br>2024<br>2025<br>2026   | 15<br>0<br>40<br>0<br>35<br>45<br>0<br>60<br>20<br>0<br>35<br>25<br>25  |                      | 31<br>0<br>60<br>0<br>43<br>62<br>0<br>90<br>40<br>0<br>37<br>25   | 28<br>0<br>53<br>0<br>39<br>50<br>0<br>88<br>36<br>0<br>53<br>45  | 29<br>0<br>56<br>0<br>55<br>69<br>0<br>90<br>30<br>0<br>50<br>45                              | 32<br>82<br>66<br>48<br>70<br>73<br>40<br>68<br>59<br>28                          | 28<br>90<br>73<br>56<br>67<br>95<br>55<br>60                         | 24<br>90<br>69<br>71<br>63<br>88<br>39<br>53<br>52<br>25                   | 31<br>87<br>76<br>69<br>84<br>96<br>32<br>60<br>53<br>28                          |          |             |          |
|                         |                     | Bourne Primary School Breakspear Junior School Colham Manor Primary School Coteford Junior School Coteford Infant School Deanesfield Primary School Field End Junior School Field End Junior School Glebe Primary School Harefield Junior School Harefield Junior School Harlyn Primary School Harmondsworth Primary School Heathrow Primary School  | 2003<br>2004<br>2010<br>2011<br>2012<br>2016<br>2018<br>2019<br>2020<br>2023<br>2024<br>2025<br>2026<br>2029   | 15<br>0<br>40<br>0<br>35<br>45<br>0<br>60<br>20<br>0<br>35<br>25<br>25  |                      | 31<br>0<br>60<br>0<br>43<br>62<br>0<br>90<br>40<br>0<br>37<br>25<br>30                                   | 28<br>0<br>53<br>0<br>39<br>50<br>0<br>88<br>36<br>0<br>53<br>45  | 29<br>0<br>56<br>0<br>55<br>69<br>0<br>90<br>30<br>50<br>45<br>25                             | 32<br>82<br>66<br>48<br>70<br>73<br>40<br>68<br>59<br>28<br>41                    | 28<br>90<br>73<br>56<br>67<br>95<br>55<br>60<br>51<br>26             | 24<br>90<br>69<br>71<br>63<br>88<br>39<br>53<br>52<br>25                   | 31<br>87<br>76<br>69<br>84<br>96<br>32<br>60<br>53<br>28                          |          |             |          |
|                         |                     | Bourne Primary School Breakspear Junior School Colham Manor Primary School Coteford Junior School Coteford Infant School Deanesfield Primary School Field End Junior School Field End Infant School Glebe Primary School Harefield Junior School Harefield Junior School Harlyn Primary School Harlyn Primary School Harmondsworth Primary School Lady Bankes Junior School  | 2003<br>2004<br>2010<br>2011<br>2012<br>2016<br>2018<br>2019<br>2020<br>2023<br>2024<br>2025<br>2026<br>2029<br>2032   | 15<br>0<br>40<br>0<br>35<br>45<br>0<br>60<br>20<br>0<br>35<br>25<br>25<br>20<br>0   |                      | 31<br>0<br>60<br>0<br>43<br>62<br>0<br>90<br>40<br>0<br>37<br>25<br>30<br>40                             | 28<br>0<br>53<br>0<br>39<br>50<br>0<br>88<br>36<br>0<br>53<br>45<br>30<br>40                              | 29<br>0<br>56<br>0<br>55<br>69<br>0<br>90<br>30<br>50<br>45<br>25<br>40                       | 32<br>82<br>66<br>48<br>70<br>73<br>40<br>68<br>59<br>28<br>41<br>66              | 28<br>90<br>73<br>56<br>67<br>95<br>55<br>60<br>51<br>26             | 24<br>90<br>69<br>71<br>63<br>88<br>39<br>53<br>52<br>25<br>41<br>63       | 31<br>87<br>76<br>69<br>84<br>96<br>32<br>60<br>53<br>28<br>40                    |          |             |          |
|                         |                     | Bourne Primary School Breakspear Junior School Colham Manor Primary School Coteford Junior School Coteford Infant School Deanesfield Primary School Field End Junior School Field End Infant School Glebe Primary School Harefield Junior School Harefield Junior School Harlyn Primary School Harlyn Primary School Heathrow Primary School Lady Bankes Junior School Lady Bankes Infant School   | 2003<br>2004<br>2010<br>2011<br>2012<br>2016<br>2018<br>2019<br>2020<br>2023<br>2024<br>2025<br>2026<br>2029<br>2032<br>2032<br>2032                         | 15<br>0<br>40<br>0<br>35<br>45<br>0<br>60<br>20<br>0<br>35<br>25<br>25<br>20<br>0   |                      | 31<br>0<br>60<br>0<br>43<br>62<br>0<br>90<br>40<br>0<br>37<br>25<br>30<br>40                             | 28<br>0<br>53<br>0<br>39<br>50<br>0<br>88<br>36<br>0<br>53<br>45<br>30<br>40                              | 29<br>0<br>56<br>0<br>55<br>69<br>0<br>90<br>30<br>50<br>45<br>25<br>40                       | 32<br>82<br>66<br>48<br>70<br>73<br>40<br>68<br>59<br>28<br>41<br>66              | 28<br>90<br>73<br>56<br>67<br>95<br>55<br>60<br>51<br>26<br>38       | 24<br>90<br>69<br>71<br>63<br>88<br>39<br>53<br>52<br>25<br>41<br>63       | 31<br>87<br>76<br>69<br>84<br>96<br>32<br>60<br>53<br>28<br>40<br>83              |          |             |          |
|                         |                     | Bourne Primary School Breakspear Junior School Colham Manor Primary School Coteford Junior School Coteford Infant School Deanesfield Primary School Field End Junior School Field End Infant School Glebe Primary School Harefield Junior School Harefield Junior School Harlyn Primary School Harlyn Primary School Harmondsworth Primary School Lady Bankes Junior School Lady Bankes Infant School Longmead Primary School  | 2003<br>2004<br>2010<br>2011<br>2012<br>2016<br>2018<br>2019<br>2020<br>2023<br>2024<br>2025<br>2026<br>2029<br>2032<br>2033<br>2034                         | 15<br>0<br>40<br>0<br>35<br>45<br>0<br>60<br>20<br>0<br>35<br>25<br>20<br>20<br>0<br>0<br>45  |                      | 31<br>0<br>60<br>0<br>43<br>62<br>0<br>90<br>40<br>0<br>37<br>25<br>30<br>40<br>0                        | 28<br>0<br>53<br>0<br>39<br>50<br>0<br>88<br>36<br>0<br>53<br>45<br>30<br>40<br>0                         | 29<br>0<br>56<br>0<br>55<br>69<br>0<br>90<br>30<br>50<br>45<br>25<br>40<br>0<br>72            | 32<br>82<br>66<br>48<br>70<br>73<br>40<br>68<br>59<br>28<br>41<br>66<br>25        | 28<br>90<br>73<br>56<br>67<br>95<br>55<br>60<br>51<br>26<br>38<br>69 | 24<br>90<br>69<br>71<br>63<br>88<br>39<br>53<br>52<br>25<br>41<br>63       | 31<br>87<br>76<br>69<br>84<br>96<br>32<br>60<br>53<br>28<br>40<br>83              |          |             |          |
|                         |                     | Bourne Primary School Breakspear Junior School Colham Manor Primary School Coteford Junior School Coteford Infant School Deanesfield Primary School Field End Junior School Field End Infant School Glebe Primary School Harefield Junior School Harefield Junior School Harefield Infant School Harefield Infant School Harmondsworth Primary School Heathrow Primary School Lady Bankes Junior School Longmead Primary School  | 2003<br>2004<br>2010<br>2011<br>2012<br>2016<br>2018<br>2019<br>2020<br>2023<br>2024<br>2025<br>2026<br>2029<br>2032<br>2033<br>2034<br>2034                 | 15<br>0<br>40<br>0<br>35<br>45<br>0<br>60<br>20<br>0<br>35<br>25<br>20<br>20<br>0<br>45   |                      | 31<br>0<br>60<br>0<br>43<br>62<br>0<br>90<br>40<br>0<br>37<br>25<br>30<br>40<br>0<br>80<br>80            | 28<br>0<br>53<br>0<br>39<br>50<br>0<br>88<br>36<br>0<br>53<br>45<br>30<br>40<br>0<br>78                   | 29<br>0<br>56<br>0<br>55<br>69<br>0<br>90<br>30<br>50<br>45<br>25<br>40<br>0<br>72            | 32<br>82<br>66<br>48<br>70<br>73<br>40<br>68<br>59<br>28<br>41<br>66<br>25        | 28<br>90<br>73<br>56<br>67<br>95<br>55<br>60<br>51<br>26<br>38<br>69 | 24<br>90<br>69<br>71<br>63<br>88<br>39<br>53<br>52<br>25<br>41<br>63<br>19 | 31<br>87<br>76<br>69<br>84<br>96<br>32<br>60<br>53<br>28<br>40<br>83              |          |             |          |
|                         |                     | Bourne Primary School Breakspear Junior School Colham Manor Primary School Coteford Junior School Coteford Infant School Deanesfield Primary School Field End Junior School Field End Infant School Glebe Primary School Harefield Junior School Harefield Junior School Harefield Infant School Harefield Infant School Harmondsworth Primary School Heathrow Primary School Lady Bankes Junior School Lady Bankes Infant School Longmead Primary School Minet Junior School Minet Junior School  | 2003<br>2004<br>2010<br>2011<br>2012<br>2016<br>2018<br>2019<br>2020<br>2023<br>2024<br>2025<br>2026<br>2029<br>2033<br>2034<br>2036<br>2037                 | 15<br>0<br>40<br>0<br>35<br>45<br>0<br>60<br>20<br>0<br>35<br>25<br>20<br>20<br>0<br>45<br>15<br>0<br>60<br>60<br>60<br>60<br>60<br>60<br>60<br>60<br>60<br>60<br>60<br>60<br>6           |                      | 31<br>0<br>60<br>0<br>43<br>62<br>0<br>90<br>40<br>0<br>37<br>25<br>30<br>40<br>0<br>80<br>80<br>25      | 28<br>0<br>53<br>0<br>39<br>50<br>0<br>88<br>36<br>0<br>53<br>45<br>30<br>40<br>0<br>78<br>17<br>0<br>120 | 29<br>0<br>56<br>0<br>55<br>69<br>0<br>90<br>30<br>45<br>25<br>40<br>0<br>72<br>31            | 32<br>82<br>66<br>48<br>70<br>73<br>40<br>68<br>59<br>28<br>41<br>66<br>25<br>113 | 28<br>90<br>73<br>56<br>67<br>95<br>55<br>60<br>51<br>26<br>38<br>69 | 24<br>90<br>69<br>71<br>63<br>88<br>39<br>53<br>52<br>25<br>41<br>63<br>19 | 31<br>87<br>76<br>69<br>84<br>96<br>32<br>60<br>53<br>28<br>40<br>83<br>25<br>106 |          |             |          |
|                         |                     | Bourne Primary School Breakspear Junior School Colham Manor Primary School Coteford Junior School Coteford Infant School Deanesfield Primary School Field End Junior School Field End Junior School Field End Infant School Harefield Junior School Harefield Junior School Harefield Junior School Harefield Junior School Hary Primary School Harlyn Primary School Harmondsworth Primary School Lady Bankes Junior School Lady Bankes Junior School Longmead Primary School Minet Junior School Minet Junior School Minet Junior School Newnham Junior School | 2003<br>2004<br>2010<br>2011<br>2012<br>2016<br>2018<br>2019<br>2020<br>2023<br>2024<br>2025<br>2026<br>2029<br>2033<br>2034<br>2036<br>2037<br>2037<br>2038 | 15<br>0<br>40<br>0<br>35<br>45<br>0<br>60<br>20<br>0<br>35<br>25<br>20<br>20<br>0<br>45<br>15<br>0<br>60<br>60<br>0<br>0<br>0<br>0<br>0<br>0<br>0<br>0<br>0<br>0<br>0<br>0<br>0<br>0<br>0 |                      | 31<br>0<br>60<br>0<br>43<br>62<br>0<br>90<br>40<br>0<br>37<br>25<br>30<br>40<br>0<br>80<br>80<br>25<br>0 | 28<br>0<br>53<br>0<br>39<br>50<br>0<br>88<br>36<br>0<br>53<br>45<br>30<br>40<br>0<br>78<br>17<br>0        | 29<br>0<br>56<br>0<br>55<br>69<br>0<br>90<br>30<br>50<br>45<br>25<br>40<br>0<br>72<br>31<br>0 | 32<br>82<br>66<br>48<br>70<br>73<br>40<br>68<br>59<br>28<br>41<br>66<br>25<br>113 | 28<br>90<br>73<br>56<br>67<br>95<br>55<br>60<br>51<br>26<br>38<br>69 | 24<br>90<br>69<br>71<br>63<br>88<br>39<br>53<br>52<br>25<br>41<br>63<br>19 | 31<br>87<br>76<br>69<br>84<br>96<br>32<br>60<br>53<br>28<br>40<br>83<br>25<br>106 |          |             |          |

# SECTION 52 EDUCATION BUDGET STATEMENT

# Table 3a - School level information

| Year    |             | Local<br>Authority<br>Name | Hillingdon    | LEA No.    | 312 | Email Address   | bsoo@hillingdon.gov.uk |
|---------|-------------|----------------------------|---------------|------------|-----|-----------------|------------------------|
| Contact | Bradley Soo | TEL.                       | 01895 277 725 | Version No | 1   | Completion Date | 26/03/07               |

|                         |                     | Table 3a                                   |                    | Pupils funde         | ed by year/ag        | e groups - a  | ge-weighted t | <u>funding</u> |               |               |               |               |               |               |               |
|-------------------------|---------------------|--|--------------------|----------------------|----------------------|---------------|---------------|----------------|---------------|---------------|---------------|---------------|---------------|---------------|---------------|
|                         |                     |  |                    | •                    |                      |               | Year 1        | Year 2         | Year 3        | Year 4        | Year 5        | Year 6        | Year 7        | Year 8        | Year 9        |
|                         |                     | Nursery / Primary / Secondary scho         | ols                | nursery 3 yr<br>olds | nursery 4 yr<br>olds | Reception     | Key S         | tage 1         |               | Key St        | age 2         |               |               | Key Stage 3   |               |
|                         |                     | Unit valu                                  | ie Nursery (£)     |                      |                      |               |               |                |               |               |               |               |               |               |               |
|                         | Sorting             | Unit valu                                  | ue Primary (£)     |                      |                      | 2567.79       | 2422.14       | 2422.14        | 2398.16       | 2398.16       | 2398.16       | 2398.16       |               |               |               |
| Place-Led               | column for          | Unit value S                               | Secondary (£)      |                      |                      |               |               |                |               |               |               |               | 3275.82       | 3275.82       | 3275.82       |
| or Pupil-Led<br>Funding | Authorities own use | (1) School name                            | (2) DfES<br>number | <u>Pupils</u>        | <u>Pupils</u>        | <u>Pupils</u> | <u>Pupils</u> | <u>Pupils</u>  | <u>Pupils</u> | <u>Pupils</u> | <u>Pupils</u> | <u>Pupils</u> | <u>Pupils</u> | <u>Pupils</u> | <u>Pupils</u> |
|                         |                     | Whitehall Junior School                    | 2052               | 0                    |                      | 0             | 0             | 0              | 69            | 81            | 90            | 79            |               |               |               |
|                         |                     | Whiteheath Junior School                   | 2054               | 0                    |                      | 0             | 0             | 0              | 90            | 89            | 80            | 77            |               |               |               |
|                         |                     | William Byrd School                        | 2055               | 35                   |                      | 57            | 60            | 58             | 54            | 59            | 48            | 62            |               |               |               |
|                         |                     | Yeading Junior School                      | 2059               | 0                    |                      | 0             | 0             | 0              | 123           | 124           | 126           | 103           |               |               |               |
|                         |                     | Yeading Infant and Nursery School          | 2060               | 60                   |                      | 113           | 120           | 120            |               |               |               |               |               |               |               |
|                         |                     | Hermitage Primary School                   | 2061               | 15                   |                      | 30            | 29            | 30             | 31            | 28            | 30            | 28            |               |               |               |
|                         |                     | Brookside Primary School                   | 2062               | 35                   |                      | 44            | 57            | 50             | 46            | 54            | 42            | 54            |               |               |               |
|                         |                     | Highfield Primary School                   | 2063               | 20                   |                      | 29            | 30            | 30             | 30            | 30            | 31            | 32            |               |               |               |
|                         |                     | Rabbsfarm Primary School                   | 2064               | 25                   |                      | 44            | 37            | 36             | 31            | 49            | 47            | 36            |               |               |               |
|                         |                     | Warrender Primary School                   | 2065               | 20                   |                      | 30            | 29            | 30             | 29            | 30            | 30            | 28            |               |               |               |
|                         |                     | Breakspear Infant and Nursery School       | 2068               | 45                   |                      | 89            | 81            | 88             |               |               |               |               |               |               |               |
|                         |                     | Whitehall Infant School                    | 2069               | 45                   |                      | 67            | 84            | 90             |               |               |               |               |               |               |               |
|                         |                     | Whiteheath Infant and Nursery School       | 2074               | 45                   |                      | 89            | 88            | 78             |               |               |               |               |               |               |               |
|                         |                     | Frithwood Primary School                   | 2076               | 25                   |                      | 45            | 47            | 35             | 60            | 53            | 50            | 57            |               |               |               |
|                         |                     | Cranford Park Primary School               | 2078               | 60                   |                      | 78            | 89            | 89             | 85            | 85            | 94            | 92            |               |               |               |
|                         |                     | Ruislip Gardens Primary School             | 2080               | 35                   |                      | 48            | 49            | 60             | 40            | 39            | 55            | 41            |               |               |               |
|                         |                     | Hillingdon Primary School                  | 2081               | 30                   |                      | 58            | 50            | 59             | 59            | 58            | 61            | 56            |               |               |               |
|                         |                     | Wood End Park Community School             | 2082               | 0                    |                      | 97            | 118           | 106            | 114           | 101           | 93            | 107           |               |               |               |
|                         |                     | Pinkwell Primary School                    | 2083               | 45                   |                      | 93            | 104           | 86             | 102           | 95            | 94            | 83            |               |               |               |
|                         |                     | Cherry Lane Primary School                 | 2084               | 35                   |                      | 57            | 45            | 53             | 55            | 55            | 59            | 49            |               |               |               |
|                         |                     | Bishop Winnington-Ingram CofE Primary Scho | 3300               | 25                   |                      | 51            | 43            | 52             | 54            | 57            | 61            | 57            |               |               |               |
|                         |                     | Holy Trinity CofE Primary School           | 3302               | 20                   |                      | 29            | 29            | 30             | 30            | 28            | 26            | 29            |               |               |               |
|                         |                     | St Matthew's CofE Primary School           | 3306               | 25                   |                      | 59            | 53            | 59             | 58            | 57            | 52            | 46            |               |               |               |
|                         |                     | Dr Triplett's CofE Primary School          | 3307               | 30                   |                      | 58            | 60            | 60             | 60            | 59            | 60            | 56            |               |               |               |
|                         |                     | St Swithun Wells Catholic Primary School   | 3400               | 20                   |                      | 30            | 28            | 30             | 32            | 29            | 32            | 32            |               |               |               |
|                         |                     | Botwell House Catholic Primary School      | 3401               | 45                   |                      | 88            | 81            | 89             | 72            | 79            | 78            | 76            |               |               |               |
|                         |                     | St Bernadette Catholic Primary School      | 3402               | 25                   |                      | 60            | 59            | 55             | 59            | 59            | 58            | 57            |               |               |               |
|                         |                     | St Catherine Catholic Primary School       | 3403               | 20                   |                      | 30            | 30            | 30             | 29            | 29            | 30            | 28            |               |               |               |
|                         |                     | St Mary's Catholic Primary School          | 3404               | 20                   |                      | 30            | 30            | 30             | 22            | 20            | 29            | 26            |               |               |               |
|                         |                     | Sacred Heart Catholic Primary School       | 3405               | 45                   |                      | 67            | 60            | 61             | 61            | 55            | 61            | 60            |               |               |               |
|                         |                     | Guru Nanak Sikh Primary School             | 3409               | 30                   |                      | 60            | 30            | 30             | 31            | 30            | 31            | 33            |               |               |               |

# SECTION 52 EDUCATION BUDGET STATEMENT

# Table 3a - School level information

| Year                      |                     | 2007-08                                   | Local<br>Authority<br>Name | Hillingdon           |                      |               | LEA No.       | 312            | Email Addr | ess           | bsoo@hillir | ngdon.gov.u   | <u>ık</u>     |               |               |
|---------------------------|---------------------|---|----------------------------|----------------------|----------------------|---------------|---------------|----------------|------------|---------------|-------------|---------------|---------------|---------------|---------------|
| Contact                   | Bradley Sc          | 00  | TEL.                       | 01895 277            | 725                  |               | Version No    | 1              | Completion | Date          | 26/03/07    |               |               |               |               |
|                           |                     |   |                            |                      |                      |               |               |                |            |               |             |               |               |               |               |
|                           |                     | Table 3a                                  |                            | Pupils funde         | ed by year/ac        | ge groups - a | ge-weighted   | <u>funding</u> |            |               |             |               |               |               |               |
|                           |                     |   |                            |                      |                      |               | Year 1        | Year 2         | Year 3     | Year 4        | Year 5      | Year 6        | Year 7        | Year 8        | Year 9        |
|                           |                     | Nursery / Primary / Secondary scho        | ools                       | nursery 3 yr<br>olds | nursery 4 yr<br>olds | Reception     | Key S         | stage 1        |            | Key S         | Stage 2     |               |               | Key Stage 3   |               |
|                           |                     | Unit va                                   | ue Nursery (£)             |                      |                      |               |               |                |            |               |             |               |               |               |               |
| Disease                   | Sorting             | Unit va                                   | lue Primary (£)            |                      |                      | 2567.79       | 2422.14       | 2422.14        | 2398.16    | 2398.16       | 2398.16     | 2398.16       |               |               |               |
| Place-Led<br>or Pupil-Led | column for          |   | Secondary (£)              |                      |                      |               |               |                |            |               |             |               | 3275.82       | 3275.82       | 3275.82       |
| Funding                   | Authorities own use | (1) School name                           | (2) DfES<br>number         | <u>Pupils</u>        | <u>Pupils</u>        | <u>Pupils</u> | <u>Pupils</u> | <u>Pupils</u>  | Pupils     | <u>Pupils</u> | Pupils      | <u>Pupils</u> | <u>Pupils</u> | <u>Pupils</u> | <u>Pupils</u> |
|                           |                     | Cowley St Laurence CE Primary School      | 3410                       | 35                   | ;                    | 41            | 45            | 49             | 50         | 52            | 36          | 34            |               |               |               |
|                           |                     | Oak Farm Infant School                    | 5200                       | 50                   | )                    | 80            | 88            | 90             |            |               |             |               |               |               |               |
|                           |                     | Oak Farm Junior School                    | 5201                       | 0                    | )                    | 0             | 0             | 0              | 88         | 89            | 91          | 89            |               |               |               |
|                           |                     | Grange Park Junior School                 | 5202                       | 0                    |                      | 0             | 0             | 0              | 78         | 87            | 71          | 69            |               |               |               |
|                           |                     | Grange Park Infant School                 | 5203                       | 40                   | )                    | 82            | 87            | 80             |            |               |             |               |               |               |               |
|                           |                     | Hillside Infant School                    | 5204                       | 40                   | )                    | 46            | 58            | 57             |            |               |             |               |               |               |               |
|                           |                     | Hillside Junior School                    | 5205                       | 0                    |                      | 0             | 0             | 0              |            | 58            |             | 60            |               |               |               |
|                           |                     | Charville Primary School                  | 5206                       | 40                   | )                    | 60            | 55            | 38             |            | 68            | 59          | 59            |               |               |               |
|                           |                     | St Andrew's CofE Primary School           | 5208                       | 15                   |                      | 30            | 30            | 30             |            | 29            |             | 31            |               |               |               |
|                           |                     | Hayes Park School                         | 5211                       | 45                   | 5                    | 90            | 91            | 91             | 92         | 87            | 91          | 92            |               |               |               |
|                           |                     | Primary Total                             |                            | 1,715                | 0                    | 2,945         | 2,996         | 3,024          | 3,064      | 3,115         | 3,044       | 3,035         | 0             | 0             | 0             |
|                           |                     | Middle Deemed Primary                     |                            |                      |                      |               |               |                |            |               |             |               |               |               |               |
|                           |                     |   |                            |                      |                      |               |               |                |            |               |             |               |               |               |               |
|                           |                     | Middle Deemed Primary Total               |                            | 0                    | 0                    | 0             | 0             | 0              | 0          | 0             | 0           | 0             | 0             | 0             | 0             |
|                           |                     | All Primary Total                         |                            | 1,715                | 0                    | 2,945         | 2,996         | 3,024          | 3,064      | 3,115         | 3,044       | 3,035         | 0             | 0             | 0             |
|                           |                     | Furnally 101 DEIN Primary Pupils Will DEI |                            |                      |                      |               |               |                |            |               |             |               |               |               |               |
|                           | 1                   | Secondary                                 | T                          | Valana               |                      |               |               |                | g -        |               | <u> </u>    | T             | ·             | Г             |               |
|                           |                     | Ruislip High School                       | 4023                       |                      |                      |               |               |                |            |               |             |               | 150           |               |               |
|                           |                     | Bishop Ramsey CofE Voluntary Aided Second |                            |                      |                      |               |               |                |            |               |             |               | 186           |               | 186           |
|                           |                     | Guru Nanak Sikh Voluntary Aided Secondary | 4654                       |                      |                      |               |               |                |            |               |             |               | 124           | 63            | 62            |
|                           |                     | Bishopshalt School                        | 5400                       |                      |                      |               |               |                |            |               |             |               | 188           |               | 185           |
|                           |                     | Haydon School                             | 5401                       |                      |                      |               |               |                |            |               |             |               | 300           | 306           | 300           |
|                           |                     | Vyners School Queensmead School           | 5402<br>5403               |                      |                      |               |               |                |            |               |             |               | 183           | 181<br>180    | 183           |
|                           |                     |   |                            |                      |                      |               |               |                |            |               |             |               | 201           |               | 180           |
|                           |                     | Uxbridge High School                      | 5404                       |                      |                      |               |               |                |            |               |             |               | 154           | 201           | 176           |

# SECTION 52 EDUCATION BUDGET STATEMENT

receint of individually assigned resources in

#### Table 3a - School level information

| Year                    |                     | 2007-08                           | Local<br>Authority<br>Name | Hillingdon    |               |                       | LEA No.       | 312            | Email Addre   | ess           | bsoo@hillir   | ngdon.gov.uk | <u>2</u>      |               |               |
|-------------------------|---------------------|-----------------------------------|----------------------------|---------------|---------------|-----------------------|---------------|----------------|---------------|---------------|---------------|--------------|---------------|---------------|---------------|
| Contact                 | Bradley So          | 0                                 | TEL.                       | 01895 277     | 725           |                       | Version No    | 1              | Completion    | Date          | 26/03/07      |              |               |               |               |
|                         |                     |                                   |                            |               |               |                       |               |                |               |               |               |              |               |               |               |
|                         |                     | Table 3a                          |                            | Pupils funde  | ed by year/ag | <u>ge groups - ac</u> | ge-weighted   | <u>funding</u> | 1 1           |               |               | · ·          |               |               |               |
|                         |                     |                                   |                            | nursery 3 yr  | nursery 4 yr  |                       | Year 1        | Year 2         | Year 3        | Year 4        | Year 5        | Year 6       | Year 7        | Year 8        | Year 9        |
|                         |                     | Nursery / Primary / Secondary sch | ools                       | olds          | olds          | Reception             | Key S         | tage 1         |               | Key S         | Stage 2       |              |               | Key Stage 3   |               |
|                         |                     | Unit va                           | lue Nursery (£             | )             |               |                       |               |                |               |               |               |              |               |               |               |
|                         | Sorting             | Unit va                           | lue Primary (£             | )             |               | 2567.79               | 2422.14       | 2422.14        | 2398.16       | 2398.16       | 2398.16       | 2398.16      |               |               |               |
| Place-Led               | column for          | Unit value                        | Secondary (£               | )             |               |                       |               |                |               |               |               |              | 3275.82       | 3275.82       | 3275.82       |
| or Pupil-Led<br>Funding | Authorities own use | (1) School name                   | (2) DfES<br>number         | <u>Pupils</u> | <u>Pupils</u> | <u>Pupils</u>         | <u>Pupils</u> | <u>Pupils</u>  | <u>Pupils</u> | <u>Pupils</u> | <u>Pupils</u> | Pupils       | <u>Pupils</u> | <u>Pupils</u> | <u>Pupils</u> |
|                         |                     | Northwood School                  | 5405                       |               |               |                       |               |                |               |               |               |              | 80            | 172           | 178           |
|                         |                     | Rosedale College                  | 5406                       |               |               |                       |               |                |               |               |               |              | 49            | 88            | 88            |
|                         |                     | Mellow Lane School                | 5407                       |               |               |                       |               |                |               |               |               |              | 188           | 201           | 218           |
|                         |                     | The Douay Martyrs Catholic School | 5408                       |               |               |                       |               |                |               |               |               |              | 190           | 254           | 206           |
|                         |                     | Abbotsfield School                | 5409                       |               |               |                       |               |                |               |               |               |              | 82            | 81            | 112           |
|                         |                     | Swakeleys School                  | 5410                       |               |               |                       |               |                |               |               |               |              | 180           | 180           | 180           |
|                         |                     | Harlington Community School       | 5411                       |               |               |                       |               |                |               |               |               |              | 212           | 223           | 218           |
|                         |                     | Barnhill Community High School    | 5412                       |               |               |                       |               |                |               |               |               |              | 235           | 236           | 233           |
|                         |                     | Secondary Total                   |                            |               |               |                       |               |                | 0             | C             | 0             | 0            | 2,702         | 2,736         | 2,705         |
|                         |                     | Middle Deemed Secondary           |                            |               |               |                       |               |                |               |               |               |              |               |               |               |
|                         |                     |                                   |                            |               |               |                       |               |                |               |               |               |              |               |               |               |
|                         |                     | Middle Deemed Secondary Total     |                            |               |               |                       |               |                | 0             | С             | 0             | 0            | 0             | 0             | (             |
|                         |                     | All Secondary Total               |                            |               |               |                       |               |                | 0             | C             | 0             | 0            | 2,702         | 2,736         | 2,705         |

# SECTION 52 EDUCATION BUDGET STATEMENT

|         |             | Local     |
|---------|-------------|-----------|
| Year    | 2007-08     | Authority |
|         |             | Name      |
| Contact | Bradley Soo | TEL.      |

|          |                     | Table 3a   |                    |               |               |               |                          |                               |            | Additional                                      | upil Led Fund       | lina              |   |                          |                            |              |
|----------|---------------------|--|--------------------|---------------|---------------|---------------|--------------------------|-------------------------------|------------|---|---------------------|-------------------|---|--------------------------|----------------------------|--------------|
|          |                     | l able 3a  |                    |               |               | 1             |                          |                               |            |   | upii Lea Func       | aing              | D:#   |                          | 1                          | 4            |
|          |                     |  |                    | Year 10       | Year 11       | Retakes       | (23)                     |                               |            | Pre-School<br>Place Led<br>Funding              | KS1 Alternat<br>Rou | U                 | Difference in<br>Funding<br>Pupils            | LEA "Top-up'             | Other Place<br>led Funding |              |
|          |                     | Nursery / Primary / Secondary sc                           | hools              | Key S         | tage 4        | (Year 12+)    | LSC Pupils<br>(Jan 2007) | (13a)<br>Total                | (3)        | Treated as<br>Pupil-Led<br>(Nursery<br>Classes) | Class -Based        | Ghost-<br>Funding | educated<br>additionally<br>at FE<br>colleges | for Sixth<br>Form Pupils | (treated as<br>Pupil Led)  | (4)<br>Total |
|          |                     | Unit v   | alue Nursery (£)   |               |               |               |                          | January                       | Total age- |   |                     |                   |   |                          |                            | Addition     |
|          | Sorting             | Unit v   | alue Primary (£)   |               |               |               |                          | 2007 Pupil                    | weighted   | 2829.68   | 12,810.00           |                   |   |                          |                            | Pupil Le     |
|          | column for          | Unit valu  | ie Secondary (£)   | 3832.71       | 3832.71       |               |                          | Count                         | funding    |   |                     |                   |   |                          |                            | Funding      |
| Funding  | Authorities own use | (1) School name  | (2) DfES<br>number | <u>Pupils</u> | <u>Pupils</u> | <u>Pupils</u> | <u>Pupils</u>            | (FIE<br>registered<br>pupils) | £          | £   | £                   | £                 | £   | £                        | £                          | £            |
|          |                     | Nursery  |                    |               |               |               |                          |                               |            |   |                     |                   |   |                          |                            |              |
| lace-Led |                     | McMillan Nursery School                                    | 1000               |               |               |               |                          | 66                            | 0          | 186,759   |                     |                   |   |                          |                            | 186,         |
|          |                     | -  |                    |               |               |               |                          |                               |            | u.  |                     |                   | l.  | u.                       |                            |              |
|          |                     | Nursery Total  |                    |               |               |               |                          | 66                            | 0          | 186,759   | 0                   | 0                 | 0   | 0                        | 0                          | 186,         |
|          |                     | •  |                    | <u> </u>      |               |               |                          | <u> </u>                      |            | 114   | 1                   |                   |   | 114                      | II                         | <u></u>      |
|          |                     | Primary  |                    |               |               |               |                          |                               |            |   |                     |                   |   |                          |                            |              |
|          |                     | Belmore Primary School                                     | 2000               |               |               |               |                          | 508                           | 1,146,143  | 99,039  | 23,442              |                   |   |                          |                            | 122          |
|          |                     | Bourne Primary School                                      | 2003               |               |               |               |                          | 218                           | 493,451    | 42,445  | 8,583               |                   |   |                          |                            | 51           |
|          |                     | Breakspear Junior School                                   | 2004               |               |               |               |                          | 349                           | 836,956    | 0   | 0                   |                   |   |                          |                            | Ì            |
|          |                     | Colham Manor Primary School                                | 2010               |               |               |               |                          | 493                           | 1,099,156  | 113,187   | 6,405               |                   |   |                          |                            | 119          |
|          |                     | Coteford Junior School                                     | 2011               |               |               |               |                          | 244                           | 585,150    | 0   | 0                   |                   |   |                          |                            |              |
| L        |                     | Coteford Infant School                                     | 2012               |               |               |               |                          | 172                           | 338,096    | 99,039  | 21,393              |                   |   |                          |                            | 120          |
|          |                     | Deanesfield Primary School                                 | 2016               |               |               |               |                          | 510                           | 1,128,513  | 127,335   | 21,393              |                   |   |                          |                            | 148          |
| L        |                     | Field End Junior School                                    | 2018               |               |               |               |                          | 352                           | 844,151    | 0   | 0                   |                   |   |                          |                            |              |
| L        |                     | Field End Infant School                                    | 2019               |               |               |               |                          | 328                           | 662,241    | 169,781   | 4,227               |                   |   |                          |                            | 174          |
| L        |                     | Glebe Primary School                                       | 2020               |               |               |               |                          | 292                           | 660,666    | 56,594  | 21,393              |                   |   |                          |                            | 77           |
| L        |                     | Harefield Junior School                                    | 2023               |               |               |               |                          | 241                           | 577,955    | 0   | 0                   |                   |   |                          |                            |              |
| L        |                     | Harefield Infant School                                    | 2024               |               |               |               |                          | 175                           | 344,488    |   | 21,393              |                   |   |                          |                            | 120          |
| L        |                     | Harlyn Primary School                                      | 2025               |               |               |               |                          | 355                           | 797,790    |   | 25,620              |                   |   |                          |                            | 96           |
| L        |                     | Harmondsworth Primary School                               | 2026               |               |               |               |                          | 212                           | 466,854    | 56,594  | 0                   |                   |   |                          |                            | 56           |
| L        |                     | Heathrow Primary School                                    | 2029               |               |               |               |                          | 300                           | 680,187    | 56,594  | 34,203              |                   |   |                          |                            | 90           |
| L        |                     | Lady Bankes Junior School                                  | 2032               |               |               |               |                          | 281                           | 673,882    | 0   | 0                   |                   |   |                          |                            | <u> </u>     |
| L        |                     | Lady Bankes Infant School                                  | 2033               |               |               |               |                          | 275                           | 568,744    | 127,335   | 19,215              |                   |   |                          |                            | 146          |
| L        |                     | Longmead Primary School                                    | 2034               |               |               |               |                          | 187                           | 417,875    | 42,445  | 12,810              |                   |   |                          |                            | 55           |
| -        |                     | Minet Junior School  | 2036               |               |               |               |                          | 422                           | 1,012,022  | 0   | 0                   |                   |   |                          |                            | ļ            |
| -        |                     | Minet Nursery and Infant School                            | 2037               |               |               |               |                          | 385                           | 801,905    |   | 12,810              |                   |   |                          |                            | 182          |
|          |                     | Newnham Junior School                                      | 2038               |               |               |               |                          | 304                           | 729,039    |   | 0                   |                   |   |                          |                            | <u> </u>     |
| F        |                     |  |                    |               |               |               |                          | 200                           | 654,829    | 99,039  | 4,227               |                   | 1   |                          | 1                          | 103          |
|          |                     | Newnham Infant and Nursery School  Ryefield Primary School | 2039<br>2048       |               |               |               |                          | 300<br>397                    | 875,619    | ,   | 6,405               |                   |   | -                        |                            | 105          |

# SECTION 52 EDUCATION BUDGET STATEMENT

| Year    | 2007-08     | Local<br>Authority<br>Name |
|---------|-------------|----------------------------|
|         |             | Ivanic                     |
| Contact | Bradley Soo | TEL.                       |

|                           |                     | Table 3a                                   |                    |               |               |                       |                          |                               |            | Additional P                                    | upil Led Fund       | lina              |   |                          |  |              |
|---------------------------|---------------------|--|--------------------|---------------|---------------|-----------------------|--------------------------|-------------------------------|------------|---|---------------------|-------------------|---|--------------------------|--|--------------|
|                           |                     |  |                    | Year 10       | Year 11       | Detelses              | (23)                     |                               |            | Pre-School<br>Place Led<br>Funding              | KS1 Alternat<br>Rou | ive Funding       | Difference in<br>Funding<br>Pupils            | LEA "Top-up'             | Other Place                              |              |
|                           |                     | Nursery / Primary / Secondary scho         | ools               | Key S         | tage 4        | Retakes<br>(Year 12+) | LSC Pupils<br>(Jan 2007) | (13a)<br>Total                | (3)        | Treated as<br>Pupil-Led<br>(Nursery<br>Classes) | Class -Based        | Ghost-<br>Funding | educated<br>additionally<br>at FE<br>colleges | for Sixth<br>Form Pupils | led Funding<br>(treated as<br>Pupil Led) | (4)<br>Total |
|                           |                     | Unit valu                                  | ue Nursery (£)     |               |               |                       |                          | January                       | Total age- |   |                     |                   |   |                          |  | Additional   |
|                           | Sorting             | Unit valu                                  | ue Primary (£)     |               |               |                       |                          | 2007 Pupil                    | weighted   | 2829.68   | 12,810.00           |                   |   |                          |  | Pupil Led    |
| Place-Led<br>or Pupil-Led | column for          | Unit value S                               | Secondary (£)      | 3832.71       | 3832.71       |                       |                          | Count                         | funding    |   |                     |                   |   |                          |  | Funding      |
| Funding                   | Authorities own use | (1) School name                            | (2) DfES<br>number | <u>Pupils</u> | <u>Pupils</u> | <u>Pupils</u>         | <u>Pupils</u>            | (FIE<br>registered<br>pupils) | £          | £   | £                   | £                 | £   | £                        | £  | £            |
|                           |                     | Whitehall Junior School                    | 2052               |               |               |                       |                          | 319                           | 765,012    | 0   | 0                   |                   |   |                          |  | 0            |
|                           |                     | Whiteheath Junior School                   | 2054               |               |               |                       |                          | 336                           | 805,780    | 0   | 0                   |                   |   |                          |  | 0            |
|                           |                     | William Byrd School                        | 2055               |               |               |                       |                          | 433                           | 966,965    | 99,039  | 0                   |                   |   |                          |  | 99,039       |
|                           |                     | Yeading Junior School                      | 2059               |               |               |                       |                          | 476                           | 1,141,522  | 0   | 0                   |                   |   |                          |  | 0            |
|                           |                     | Yeading Infant and Nursery School          | 2060               |               |               |                       |                          | 413                           | 871,473    | 169,781   | 0                   |                   |   |                          |  | 169,781      |
|                           |                     | Hermitage Primary School                   | 2061               |               |               |                       |                          | 221                           | 500,524    | 42,445  | 0                   |                   |   |                          |  | 42,445       |
|                           | Hig                 | Brookside Primary School                   | 2062               |               |               |                       |                          | 382                           | 842,190    | 99,039  | 14,988              |                   |   |                          |  | 114,027      |
|                           |                     | Highfield Primary School                   | 2063               |               |               |                       |                          | 232                           | 514,767    | 56,594  | 0                   |                   |   |                          |  | 56,594       |
|                           |                     | Rabbsfarm Primary School                   | 2064               |               |               |                       |                          | 305                           | 680,698    | 70,742  | 34,203              |                   |   |                          |  | 104,945      |
|                           |                     | Warrender Primary School                   | 2065               |               |               |                       |                          | 226                           | 500,524    | 56,594  | 0                   |                   |   |                          |  | 56,594       |
|                           |                     | Breakspear Infant and Nursery School       | 2068               |               |               |                       |                          | 303                           | 637,874    | 127,335   | 4,227               |                   |   |                          |  | 131,562      |
|                           |                     | Whitehall Infant School                    | 2069               |               |               |                       |                          | 286                           | 593,494    | 127,335   | 12,810              |                   |   |                          |  | 140,145      |
|                           |                     | Whiteheath Infant and Nursery School       | 2074               |               |               |                       |                          | 300                           | 630,608    | 127,335   | 10,632              |                   |   |                          |  | 137,967      |
|                           |                     | Frithwood Primary School                   | 2076               |               |               |                       |                          | 372                           | 841,760    | 70,742  | 27,798              |                   |   |                          |  | 98,540       |
|                           |                     | Cranford Park Primary School               | 2078               |               |               |                       |                          | 672                           | 1,485,171  | 169,781   | 8,583               |                   |   |                          |  | 178,364      |
|                           |                     | Ruislip Gardens Primary School             | 2080               |               |               |                       |                          | 367                           | 806,944    | 99,039  | 14,988              |                   |   |                          |  | 114,027      |
|                           |                     | Hillingdon Primary School                  | 2081               |               |               |                       |                          | 431                           | 974,113    | 84,890  | 6,405               |                   |   |                          |  | 91,295       |
|                           |                     | Wood End Park Community School             | 2082               |               |               |                       |                          | 736                           | 1,786,869  | 0   | 12,810              |                   |   |                          |  | 12,810       |
|                           |                     | Pinkwell Primary School                    | 2083               |               |               |                       |                          | 702                           | 1,595,920  | 127,335   | 12,810              |                   |   |                          |  | 140,145      |
|                           |                     | Cherry Lane Primary School                 | 2084               |               |               |                       |                          | 408                           | 906,531    | 99,039  | 19,215              |                   |   |                          |  | 118,254      |
|                           |                     | Bishop Winnington-Ingram CofE Primary Scho | 3300               |               |               |                       |                          | 400                           | 910,238    | 70,742  | 23,442              |                   |   |                          |  | 94,184       |
|                           |                     | Holy Trinity CofE Primary School           | 3302               |               |               |                       |                          | 221                           | 488,363    | 56,594  | 0                   |                   |   |                          |  | 56,594       |
|                           |                     | St Matthew's CofE Primary School           | 3306               |               |               |                       |                          | 409                           | 933,586    | 70,742  | 8,583               |                   |   |                          |  | 79,325       |
|                           |                     | Dr Triplett's CofE Primary School          | 3307               |               |               |                       |                          | 443                           | 1,003,155  | 84,890  | 0                   |                   |   |                          |  | 84,890       |
|                           |                     | St Swithun Wells Catholic Primary School   | 3400               |               |               |                       |                          | 233                           | 517,287    | 56,594  | 0                   |                   |   |                          |  | 56,594       |
|                           |                     | Botwell House Catholic Primary School      | 3401               |               |               |                       |                          | 608                           | 1,369,166  | 127,335   | 4,227               |                   |   |                          |  | 131,562      |
|                           |                     | St Bernadette Catholic Primary School      | 3402               |               |               |                       |                          | 432                           | 988,961    | 70,742  | 0                   |                   |   |                          |  | 70,742       |
|                           |                     | St Catherine Catholic Primary School       | 3403               |               |               |                       |                          | 226                           | 500,548    | 56,594  | 0                   |                   |   |                          |  | 56,594       |
|                           |                     | St Mary's Catholic Primary School          | 3404               |               |               |                       |                          | 207                           | 454,983    | 56,594  | 0                   |                   |   |                          |  | 56,594       |
|                           |                     | Sacred Heart Catholic Primary School       | 3405               |               |               |                       |                          | 470                           | 1,033,483  | 127,335   | 25,620              |                   |   |                          |  | 152,955      |
|                           |                     | Guru Nanak Sikh Primary School             | 3409               |               |               |                       |                          | 275                           | 599,165    | 84,890  | 4,227               |                   |   |                          |  | 89,117       |

# SECTION 52 EDUCATION BUDGET STATEMENT

|         |             | Local     |
|---------|-------------|-----------|
| Year    | 2007-08     | Authority |
|         |             | Name      |
| Contact | Bradley Soo | TEL.      |

|                      |                     | Table 3a  |                    |         |               |   |                          |                               |            | Additional P                                    | upil Led Fund      | dina              |   |                          |  |              |
|----------------------|---------------------|---|--------------------|---------|---------------|---|--------------------------|-------------------------------|------------|---|--------------------|-------------------|---|--------------------------|--|--------------|
|                      |                     | Table 9a  |                    | Year 10 | Year 11       | Datalia                                 | (23)                     |                               |            | Pre-School Place Led Funding                    | KS1 Alterna<br>Rou | tive Funding      | Difference in<br>Funding<br>Pupils            | LEA "Top-up'             | Other Place                              |              |
|                      |                     | Nursery / Primary / Secondary scho  | ools               | Key S   | tage 4        | Retakes<br>(Year 12+)                   | LSC Pupils<br>(Jan 2007) | (13a)<br>Total                | (3)        | Treated as<br>Pupil-Led<br>(Nursery<br>Classes) | Class -Based       | Ghost-<br>Funding | educated<br>additionally<br>at FE<br>colleges | for Sixth<br>Form Pupils | led Funding<br>(treated as<br>Pupil Led) | (4)<br>Total |
|                      |                     | Unit valu   | ue Nursery (£)     |         |               |   |                          | January                       | Total age- | ,   |                    |                   |   |                          |  | Additiona    |
|                      | Sorting             | Unit valu   | ue Primary (£)     |         |               |   |                          | 2007 Pupil                    | weighted   | 2829.68   | 12,810.00          |                   |   |                          |  | Pupil Led    |
| lace-Led             | column for          | Unit value  | Secondary (£)      | 3832.71 | 3832.71       |   |                          | Count                         | funding    |   |                    |                   |   |                          |  | Funding      |
| Pupil-Led<br>Funding | Authorities own use | (1) School name   | (2) DfES<br>number | Pupils  | <u>Pupils</u> | <u>Pupils</u>                           | <u>Pupils</u>            | (FIE<br>registered<br>pupils) | £          | £   | £                  | £                 | £   | £                        | £  | £            |
|                      |                     | Cowley St Laurence CE Primary School  | 3410               |         |               |   |                          | 342                           | 745,443    | 99,039  | 27,798             |                   |   |                          |  | 126,8        |
|                      |                     | Oak Farm Infant School  | 5200               |         |               |   |                          | 308                           | 636,563    | 141,484   | 6,405              |                   |   |                          |  | 147,8        |
|                      |                     | Oak Farm Junior School  | 5201               |         |               |   |                          | 357                           | 856,141    | 0   | 0                  |                   |   |                          |  |              |
|                      |                     | Grange Park Junior School   | 5202               |         |               |   |                          | 305                           | 731,437    | 0   | 0                  |                   |   |                          |  |              |
|                      |                     | Grange Park Infant School   | 5203               |         |               |   |                          | 289                           | 615,056    | 113,187   | 10,632             |                   |   |                          |  | 123,8        |
|                      |                     | Hillside Infant School  | 5204               |         |               |   |                          | 201                           | 396,664    | 113,187   | 4,227              |                   |   |                          |  | 117,4        |
|                      |                     | Hillside Junior School  | 5205               |         |               |   |                          | 236                           | 565,965    | 0   | 0                  |                   |   |                          |  |              |
|                      |                     | Charville Primary School  | 5206               |         |               |   |                          | 442                           | 976,467    | 113,187   | 17,037             |                   |   |                          |  | 130,2        |
|                      |                     | St Andrew's CofE Primary School   | 5208               |         |               |   |                          | 218                           | 493,353    | 42,445  | 0                  |                   |   |                          |  | 42,4         |
|                      |                     | Hayes Park School   | 5211               |         |               |   |                          | 679                           | 1,540,062  | 127,335   | 27,798             |                   |   |                          |  | 155,13       |
|                      |                     | Primary Total  Middle Deemed Primary  | <u>[</u>           | 0       | 0             |   |                          | 22,938                        | 51,539,988 | 4,852,899                                       | 600,020            | C                 | 0   | 0                        | 0  | 5,452,9      |
|                      |                     |   |                    |         |               |   |                          | 0                             | 0          |   |                    |                   |   |                          |  |              |
|                      |                     | Middle Deemed Primary Total   |                    | 0       | 0             |   |                          | 0                             | 0          | 0   | 0                  | C                 | 0   | 0                        | 0  |              |
|                      |                     |   | -                  |         |               | ,,,,,,,,,,,,,,,,,,,,,,,,,,,,,,,,,,,,,,, |                          | ,                             |            |   |                    |                   |   |                          |  |              |
|                      |                     | All Primary Total   | <u>[</u>           | 0       | 0             |   |                          | 22,938                        | 51,539,988 | 4,852,899                                       | 600,020            | 0                 | 0   | 0                        | 0  | 5,452,9      |
|                      |                     | Fulluling IUI DEIN primary pupils with DEIN of individually assigned resources in $\Delta c_{20}$ |                    |         |               |   |                          |                               |            |   |                    |                   |   |                          |  |              |
|                      |                     | Secondary   |                    |         |               |   |                          |                               |            |   |                    |                   |   |                          |  |              |
|                      |                     | Ruislip High School   | 4023               | 0       | 0             |   | 0                        | 150                           | 491,374    |   |                    |                   |   |                          |  |              |
|                      |                     | Bishop Ramsey CofE Voluntary Aided Second   | 4600               | 180     | 184           |   | 288                      | 1,209                         | 3,219,741  |   |                    |                   |   |                          |  |              |
|                      |                     | Guru Nanak Sikh Voluntary Aided Secondary \$  | 4654               | 120     | 60            |   | 72                       | 501                           | 1,505,568  |   |                    |                   |   |                          |  |              |
|                      |                     | Bishopshalt School  | 5400               | 187     | 179           |   | 331                      | 1,255                         | 3,230,683  |   |                    |                   |   |                          |  |              |
|                      |                     | Haydon School   | 5401               | 299     | 245           |   | 547                      | 1,997                         | 5,052,892  |   |                    |                   |   |                          |  |              |
|                      |                     | Vyners School   | 5402               | 182     | 185           |   | 202                      | 1,116                         | 3,198,481  |   |                    |                   |   |                          |  |              |
|                      |                     | Queensmead School   | 5403               | 240     | 224           |   | 213                      | 1,238                         | 3,616,116  |   |                    |                   |   |                          |  |              |
|                      | 1                   | Uxbridge High School  | 5404               | 194     | 194           |   | 170                      | 1,089                         | 3,226,555  |   |                    |                   |   |                          |  |              |

# SECTION 52 EDUCATION BUDGET STATEMENT

|         |             | Local     |
|---------|-------------|-----------|
| Year    | 2007-08     | Authority |
|         |             | Name      |
| Contact | Bradley Soo | TEL.      |

|                           |                     | Table 3a   |                    |               |               |               |                          |                               |            | <b>Additional P</b>                             | upil Led Fund | ding              |   |                          |                           |              |
|---------------------------|---------------------|--|--------------------|---------------|---------------|---------------|--------------------------|-------------------------------|------------|---|---------------|-------------------|---|--------------------------|---------------------------|--------------|
|                           |                     |  |                    | Year 10       | Year 11       | Retakes       | (23)                     |                               |            | Pre-School<br>Place Led<br>Funding              | KS1 Alternat  |                   | Difference in<br>Funding<br>Pupils            | LEA "Top-up'             | Other Place               |              |
|                           |                     | Nursery / Primary / Secondary scho   | ools               | Key S         | tage 4        | (Year 12+)    | LSC Pupils<br>(Jan 2007) | (13a)<br>Total                | (3)        | Treated as<br>Pupil-Led<br>(Nursery<br>Classes) | Class -Based  | Ghost-<br>Funding | educated<br>additionally<br>at FE<br>colleges | for Sixth<br>Form Pupils | (treated as<br>Pupil Led) | (4)<br>Total |
|                           |                     | Unit val   | lue Nursery (£)    |               |               |               |                          | January                       | Total age- |   |               |                   |   |                          |                           | Additional   |
| B                         | Sorting             | Unit val   | lue Primary (£)    |               |               |               |                          | 2007 Pupil                    | weighted   | 2829.68   | 12,810.00     |                   |   |                          |                           | Pupil Led    |
| Place-Led<br>or Pupil-Led | column for          | Unit value   | Secondary (£)      | 3832.71       | 3832.71       |               |                          | Count                         | funding    |   |               |                   |   |                          |                           | Funding      |
| Funding                   | Authorities own use | (1) School name  | (2) DfES<br>number | <u>Pupils</u> | <u>Pupils</u> | <u>Pupils</u> | <u>Pupils</u>            | (FIE<br>registered<br>pupils) | £          | £   | £             | £                 | £   | £                        | £                         | £            |
|                           |                     | Northwood School   | 5405               | 186           | 190           |               | 217                      | 1,023                         | 2,849,704  |   |               |                   |   |                          |                           | 0            |
|                           |                     | Rosedale College   | 5406               | 132           | 163           |               | 143                      | 663                           | 1,867,711  |   |               |                   |   |                          |                           | 0            |
|                           |                     | Mellow Lane School   | 5407               | 199           | 223           |               | 211                      | 1,240                         | 3,605,830  |   |               |                   |   |                          |                           | 0            |
|                           |                     | The Douay Martyrs Catholic School  | 5408               | 250           | 237           |               | 212                      | 1,349                         | 3,995,817  |   |               |                   |   |                          |                           | 0            |
|                           |                     | Abbotsfield School   | 5409               | 122           | 115           |               | 74                       | 586                           | 1,809,205  |   |               |                   |   |                          |                           | 0            |
|                           |                     | Swakeleys School   | 5410               | 179           | 176           |               | 160                      | 1,055                         | 3,129,558  |   |               |                   |   |                          |                           | 0            |
|                           |                     | Harlington Community School  | 5411               | 224           | 220           |               | 196                      | 1,293                         | 3,840,838  |   |               |                   |   |                          |                           | 0            |
|                           |                     | Barnhill Community High School   | 5412               | 242           | 237           |               | 149                      | 1,332                         | 4,142,050  |   |               |                   |   |                          |                           | 0            |
|                           | •                   | •  |                    |               |               | •             | •                        |                               |            |   |               |                   | -   |                          |                           |              |
|                           |                     | Secondary Total  |                    | 2,936         | 2,832         | 0             | 3,185                    | 17,096                        | 48,782,123 | 0   | 0             | 0                 | 0   | 0                        | 0                         | 0            |
|                           |                     | Middle Deemed Secondary  |                    |               |               |               |                          |                               |            |   |               |                   |   |                          |                           |              |
|                           |                     |  |                    |               |               |               |                          | 0                             | 0          |   |               |                   |   |                          |                           | 0            |
|                           |                     | Middle Deemed Secondary Total  | [                  | 0             | 0             | 0             | 0                        | 0                             | 0          | 0   | 0             | 0                 | 0   | 0                        | 0                         | 0            |
|                           |                     | All Secondary Total  |                    | 2,936         | 2,832         | 0             | 3,185                    | 17,096                        | 48,782,123 | 0   | 0             | 0                 | 0   | 0                        | 0                         | C            |
|                           |                     | runuing for Services secondary pupils with S |                    |               |               |               |                          |                               |            |   |               |                   |   |                          |                           |              |

# SECTION 52 EDUCATION BUDGET STATEMENT

|         |             | Local     |
|---------|-------------|-----------|
| Year    | 2007-08     | Authority |
|         |             | Name      |
| Contact | Bradley Soo | TEL.      |

|                           |                     | Table 3a                          |                    | LSC Fundin                   | g         | Special educ   | cational need | ds (pupil led)                                       |       |                         |             |   | Site-specific | factors    |             |
|---------------------------|---------------------|-----------------------------------|--------------------|------------------------------|-----------|--|---------------|--|-------|-------------------------|-------------|---|---------------|------------|-------------|
|                           |                     |                                   |                    | LSC Grant<br>Allocation      |           | Pupils with statements                               |               | statements<br>treated as                             |       |                         |             | <u>(8)</u>                                | Air           |            |             |
|                           |                     | Nursery / Primary / Secondary so  | hools              | Funding Sixth<br>Form Pupils |           | Named pupil<br>individually<br>assigned<br>resources | Other         | Named pupil<br>individually<br>assigned<br>resources | Other | (6)<br>Total<br>Special |             | Total Special non statemente d (non pupil | conditioning  | Split site | (9)         |
|                           |                     | Unit v                            | alue Nursery (£)   |                              | (5)       |  |               |  |       | Educational             | <u>(7)</u>  | led)                                      |               |            | Total Site- |
|                           | Sorting             | Unit v                            | alue Primary (£)   |                              | Total LSC |  |               |  |       | Needs                   | Social      | Educational                               | 7.96          |            | specific    |
| Place-Led<br>or Pupil-Led | column for          | Unit valu                         | e Secondary (£)    |                              | Funding   |  |               |  |       | (pupil led)             | Deprivation | Needs                                     |               | 96350.32   |             |
| Funding                   | Authorities own use | (1) School name                   | (2) DfES<br>number | £                            | £         | £  | £             | £  | £     | £                       | £           | £   | £             | £          | £           |
|                           |                     | Nursery                           |                    |                              |           |  |               |  |       |                         |             |   |               |            |             |
| Place-Led                 |                     | McMillan Nursery School           | 1000               |                              |           | 0  | 0             | 0  | 0     | 0                       | 0           | 0   |               |            | 0           |
| i lace Lea                |                     | INDIVINIAL PROPERTY CONSCI        | 1000               |                              |           | ,  |               |  | •     |                         |             |   | l l           |            | ı           |
|                           |                     | Nursery Total                     |                    |                              |           | 0  | 0             | 0  | 0     | 0                       | 0           | 0   | 0             | 0          | 0           |
|                           |                     | Turbory Total                     |                    |                              |           | <u> </u>   |               |  |       | <u> </u>                |             |   |               |            |             |
|                           |                     | Primary                           |                    | _                            |           |  |               |  |       |                         |             |   |               |            |             |
|                           |                     | Belmore Primary School            | 2000               |                              |           | 13,965   | 122,401       |  |       | 136,366                 | 102,101     | 0   | 0             | 0          | 0           |
|                           |                     | Bourne Primary School             | 2003               |                              |           | 33,436   | 28,915        |  |       | 62,351                  | 912         | 0   | 0             | 0          | 0           |
|                           |                     | Breakspear Junior School          | 2004               |                              |           | 13,669   | 31,732        |  |       | 45,401                  | 0           | 0   | 0             | 0          | 0           |
|                           |                     | Colham Manor Primary School       | 2010               |                              |           | 15,421   | 105,078       |  |       | 120,499                 | 70,085      | 0   | 0             | 0          | 0           |
|                           |                     | Coteford Junior School            | 2011               |                              |           | 56,520   | 35,916        | 173,491  |       | 265,927                 | 16,294      | 0   | 0             | 0          | 0           |
|                           |                     | Coteford Infant School            | 2012               |                              |           | 14,935   | 33,701        | 144,800  |       | 193,436                 | 7,520       | 0   | 0             | 0          | 0           |
|                           |                     | Deanesfield Primary School        | 2016               |                              |           | 82,086   | 68,267        | 206,886  |       | 357,239                 | 5,640       | 0   | 0             | 0          | 0           |
|                           |                     | Field End Junior School           | 2018               |                              |           | 9,640  | 28,967        |  |       | 38,607                  | 21,934      | 0   | 0             | 0          | 0           |
|                           |                     | Field End Infant School           | 2019               |                              |           | 11,004   | 27,500        |  |       | 38,504                  | 6,893       | 0   | 0             | 0          | 0           |
|                           |                     | Glebe Primary School              | 2020               |                              |           | 912  | 39,200        | 109,677  |       | 149,789                 | 13,684      | 0   | 0             | 0          | 0           |
|                           |                     | Harefield Junior School           | 2023               |                              |           | 17,674   | 27,930        |  |       | 45,604                  | 25,694      | 0   | 0             | 0          | 0           |
|                           |                     | Harefield Infant School           | 2024               |                              |           | 19,234   | 31,742        |  |       | 50,976                  | 14,414      | 0   | 0             | 0          | 0           |
|                           |                     | Harlyn Primary School             | 2025               |                              |           | 26,461   | 39,153        |  |       | 65,614                  | 0           | 0   | 0             | 0          | 0           |
|                           |                     | Harmondsworth Primary School      | 2026               |                              |           | 7,760  | 20,612        |  |       | 28,372                  | 6,893       | 0   | 8,362         | 0          | 8,362       |
|                           |                     | Heathrow Primary School           | 2029               |                              |           | 24,673   | 21,333        |  |       | 46,006                  | 0           | 0   | 0             | 0          | 0           |
|                           |                     | Lady Bankes Junior School         | 2032               |                              |           | 23,349   | 24,443        |  |       | 47,792                  | 3,760       | 0   | _             | 0          | 0           |
|                           |                     | Lady Bankes Infant School         | 2033               |                              |           | 20,644   | 28,787        |  |       | 49,431                  | 0           | 0   | 0             | 0          | 0           |
|                           |                     | Longmead Primary School           | 2034               |                              |           | 17,400   | 43,256        |  |       | 60,656                  | 72,932      | 0   | 0             | 0          | 0           |
|                           |                     | Minet Junior School               | 2036               |                              |           | 27,040   | 75,734        |  |       | 102,774                 | 114,761     | 0   | 0             | 0          | 0           |
|                           |                     | Minet Nursery and Infant School   | 2037               |                              |           | 0  | 79,651        |  |       | 79,651                  | 90,661      | 0   | 0             | 0          | 0           |
|                           |                     | Newnham Junior School             | 2038               |                              |           | 31,574   | 19,864        |  |       | 51,438                  | 0           | 0   | 0             | 0          | 0           |
|                           |                     | Newnham Infant and Nursery School | 2039               |                              |           | 22,008   | 23,645        |  |       | 45,653                  | 0           | 0   | 0             | 0          | 0           |
|                           |                     | Ryefield Primary School           | 2048               |                              |           | 41,196   | 60,245        |  |       | 101,441                 | 30,826      |   |               | 0          | 0           |
|                           |                     | West Drayton Primary School       | 2051               |                              |           | 82,339   | 68,790        |  |       | 151,129                 | 64,040      | 0   | 0             | 0          | 0           |

# SECTION 52 EDUCATION BUDGET STATEMENT

| Year    |             | Local<br>Authority |
|---------|-------------|--------------------|
|         |             | Name               |
| Contact | Bradley Soo | TEL.               |

|                           |                     | Table 3a                                   |                    | LSC Funding                  | g         | Special educ                                | cational need             | ds (pupil led)                                       |  |                         |                    |   | Site-specific | factors    |             |
|---------------------------|---------------------|--|--------------------|------------------------------|-----------|---|---------------------------|--|--|-------------------------|--------------------|---|---------------|------------|-------------|
|                           |                     | Norman (Primary) Constraints               | -1-                | LSC Grant<br>Allocation      |           | statements                                  | or without<br>(pupil-led) | statements<br>treated as                             | n or without<br>s (place-led<br>s pupil-led) |                         |                    | <u>(8)</u>                                  | Air           | Onlik siks |             |
|                           |                     | Nursery / Primary / Secondary scho         | ois                | Funding Sixth<br>Form Pupils |           | Named pupil individually assigned resources | Other                     | Named pupil<br>individually<br>assigned<br>resources | Other  | (6)<br>Total<br>Special |                    | Total Special non- statemente d (non pupil- | conditioning  | Split site | (9)         |
|                           |                     | Unit valu                                  | ue Nursery (£)     |                              | (5)       |   |                           |  |  | Educational             | <u>(7)</u>         | led)  |               |            | Total Site- |
| D                         | Sorting             | Unit valu                                  | ue Primary (£)     |                              | Total LSC |   |                           |  |  | Needs                   | Social             | Educational                                 | 7.96          |            | specific    |
| Place-Led<br>or Pupil-Led | column for          | Unit value                                 | Secondary (£)      |                              | Funding   |   |                           |  |  | (pupil led)             | <b>Deprivation</b> | <u>Needs</u>                                |               | 96350.32   | factors     |
| Funding                   | Authorities own use | (1) School name                            | (2) DfES<br>number | £                            | £         | £   | £                         | £  | £  | £                       | £                  | £   | £             | £          | £           |
|                           |                     | Whitehall Junior School                    | 2052               |                              |           | 25,492                                      | 47,236                    |  |  | 72,728                  | 39,378             | 0   | 0             | 0          | 0           |
|                           |                     | Whiteheath Junior School                   | 2054               |                              |           | 16,036                                      | 23,288                    |  |  | 39,324                  | 0                  | 0   | 0             | 0          | 0           |
|                           |                     | William Byrd School                        | 2055               |                              |           | 14,237                                      | 78,213                    |  |  | 92,450                  | 35,554             | 0   | 27,139        | 0          | 27,139      |
|                           |                     | Yeading Junior School                      | 2059               |                              |           | 11,777                                      | 57,050                    |  |  | 68,827                  | 77,486             | 0   | 0             | 0          | 0           |
|                           |                     | Yeading Infant and Nursery School          | 2060               |                              |           | 0   | 63,222                    |  |  | 63,222                  | 55,148             | 0   | 0             | 0          | 0           |
|                           |                     | Hermitage Primary School                   | 2061               |                              |           | 0   | 22,844                    |  |  | 22,844                  | 0                  | 0   | 0             | 0          | 0           |
|                           |                     | Brookside Primary School                   | 2062               |                              |           | 25,434                                      | 83,708                    |  |  | 109,142                 | 103,132            | 0   | 0             | 0          | 0           |
|                           |                     | Highfield Primary School                   | 2063               |                              |           | 6,682                                       | 39,917                    |  |  | 46,599                  | 20,680             | 0   | 0             | 0          | 0           |
|                           |                     | Rabbsfarm Primary School                   | 2064               |                              |           | 56,738                                      | 56,791                    |  |  | 113,529                 | 40,908             |   | 0             | 0          | 0           |
|                           |                     | Warrender Primary School                   | 2065               |                              |           | 6,396                                       | 16,063                    |  |  | 22,459                  | 0                  | 0   | 0             | 0          | 0           |
|                           |                     | Breakspear Infant and Nursery School       | 2068               |                              |           | 0   | 35,892                    |  |  | 35,892                  | 0                  | 0   | 0             | 0          | 0           |
|                           |                     | Whitehall Infant School                    | 2069               |                              |           | 9,640                                       | 50,644                    |  |  | 60,284                  | 25,646             |   | 0             | 0          | 0           |
|                           |                     | Whiteheath Infant and Nursery School       | 2074               |                              |           | 50,928                                      | 28,009                    |  |  | 78,937                  | 0                  | 0   | 0             | 0          | 0           |
|                           |                     | Frithwood Primary School                   | 2076               |                              |           | 34,353                                      | 35,998                    |  |  | 70,351                  | 6,386              | 0   | 0             | 0          | 0           |
|                           |                     | Cranford Park Primary School               | 2078               |                              |           | 12,792                                      | 104,774                   |  |  | 117,566                 | 122,035            | 0   | 0             | 0          | 0           |
|                           |                     | Ruislip Gardens Primary School             | 2080               |                              |           | 2,665                                       | 35,238                    |  |  | 37,903                  | 33,166             | 0   | 0             | 0          | 0           |
|                           |                     | Hillingdon Primary School                  | 2081               |                              |           | 47,168                                      | 85,852                    |  |  | 133,020                 | 13,446             | 0   | 0             | 0          | 0           |
|                           |                     | Wood End Park Community School             | 2082               |                              |           | 49,305                                      | 177,044                   |  |  | 226,349                 | 209,793            | 0   | 0             | 0          | 0           |
|                           |                     | Pinkwell Primary School                    | 2083               |                              |           | 39,589                                      | 87,894                    | 180,466  |  | 307,949                 | 114,761            | 0   | 0             | 0          | 0           |
|                           |                     | Cherry Lane Primary School                 | 2084               |                              |           | 53,117                                      | 88,152                    |  |  | 141,269                 | 70,704             | 0   | 0             | 0          | 0           |
|                           |                     | Bishop Winnington-Ingram CofE Primary Scho | 3300               |                              |           | 23,761                                      | 40,131                    |  |  | 63,892                  | 12,771             | 0   | 0             | 0          | 0           |
|                           |                     | Holy Trinity CofE Primary School           | 3302               |                              |           | 12,345                                      | 25,784                    |  |  | 38,129                  | 0                  | 0   | 0             | 0          | 0           |
|                           |                     | St Matthew's CofE Primary School           | 3306               |                              |           | 17,982                                      | 51,958                    |  |  | 69,940                  | 48,881             | 0   | 0             | 0          | 0           |
|                           |                     | Dr Triplett's CofE Primary School          | 3307               |                              |           | 33,012                                      | 40,233                    |  |  | 73,245                  | 0                  | 0   | 0             | 0          | 0           |
|                           |                     | St Swithun Wells Catholic Primary School   | 3400               |                              |           | 11,004                                      | 10,691                    |  |  | 21,695                  | 0                  | 0   | 0             | 0          | 0           |
|                           |                     | Botwell House Catholic Primary School      | 3401               |                              |           | 50,107                                      | 88,936                    |  |  | 139,043                 | 0                  | 0   | 0             | 0          | 0           |
|                           |                     | St Bernadette Catholic Primary School      | 3402               |                              |           | 9,640                                       | 33,774                    |  |  | 43,414                  | 3,649              |   | 0             | 0          | 0           |
|                           |                     | St Catherine Catholic Primary School       | 3403               |                              |           | 26,242                                      | 27,101                    |  |  | 53,343                  | 0                  | 0   | 0             | 0          | 0           |
|                           |                     | St Mary's Catholic Primary School          | 3404               |                              |           | 4,585                                       | 29,362                    |  |  | 33,947                  | 10,947             | 0   | 0             | 0          | 0           |
|                           |                     | Sacred Heart Catholic Primary School       | 3405               |                              |           | 31,648                                      | 38,208                    |  |  | 69,856                  | 0                  | 0   | 0             | 0          | 0           |
|                           |                     | Guru Nanak Sikh Primary School             | 3409               |                              |           | 7,760                                       | 29,350                    |  |  | 37,110                  | 0                  | 0   | 0             | 0          | 0           |

# SECTION 52 EDUCATION BUDGET STATEMENT

|         |             | Local     |
|---------|-------------|-----------|
| Year    | 2007-08     | Authority |
|         |             | Name      |
| Contact | Bradley Soo | TEL.      |

|              |                    | Table 3a                                  |                | LSC Funding               | n                    | Special educ                                | ational need | ds (nunil led)                              |  |                      |                    |                                     | Site-specific | factors    |                  |
|--------------|--------------------|---|----------------|---------------------------|----------------------|---|--------------|---|--|----------------------|--------------------|-------------------------------------|---------------|------------|------------------|
|              |                    | Table 3a                                  |                | LSC Grant Allocation      | y                    | Pupils with statements                      | or without   | Pupils with                                 | n or without<br>s (place-led<br>s pupil-led) |                      |                    | <u>(8)</u>                          | Air           | , ractors  |                  |
|              |                    | Nursery / Primary / Secondary scho        | ools           | Funding Sixth Form Pupils |                      | Named pupil individually assigned resources | Other        | Named pupil individually assigned resources | Other  | (6)<br>Total         |                    | Total<br>Special non-<br>statemente | conditioning  | Split site |                  |
|              |                    | Linit valu                                | ue Nursery (£) |                           | . (=)                | resources                                   |              | resources                                   |  | Special              | ( <del></del> )    | d (non pupil-                       |               |            | (9)              |
|              |                    |   | ue Nursery (£) |                           | (5)                  |   |              |   |  | Educational          | <u>(7)</u>         | <u>led)</u>                         | 7.96          |            | Total Site-      |
| Place-Led    | Sorting column for |   | Secondary (£)  |                           | Total LSC<br>Funding |   |              |   |  | Needs<br>(pupil led) | Social Deprivation | Educational<br>Needs                | 7.90          | 96350.32   | specific factors |
| or Pupil-Led | Authorities        | O'iit value                               | (2) DfES       |                           | i unung              |   |              |   |  | (pupii ieu)          | Deprivation        | iveeus                              |               | 90330.32   | laciois          |
| Funding      | own use            | (1) School name                           | number         | £                         | £                    | £   | £            | £   | £  | £                    | £                  | £                                   | £             | £          | £                |
|              |                    | Cowley St Laurence CE Primary School      | 3410           |                           |                      | 17,400                                      | 51,030       |   |  | 68,430               | 52,649             | 0                                   | 0             | 0          | 0                |
|              |                    | Oak Farm Infant School                    | 5200           |                           |                      | 64,660                                      | 31,962       |   |  | 96,622               | 0                  | 0                                   | 0             | 0          | 0                |
|              |                    | Oak Farm Junior School                    | 5201           |                           |                      | 49,048                                      | 28,770       |   |  | 77,818               | 0                  | 0                                   | 0             | 0          | 0                |
|              |                    | Grange Park Junior School                 | 5202           |                           |                      | 14,755                                      | 39,340       |   |  | 54,095               | 63,595             | 0                                   | 0             | 0          | 0                |
|              |                    | Grange Park Infant School                 | 5203           |                           |                      | 10,200                                      | 43,519       | 97,183                                      |  | 150,902              | 54,473             | 0                                   | 0             | 0          | 0                |
|              |                    | Hillside Infant School                    | 5204           |                           |                      | 17,400                                      | 23,723       |   |  | 41,123               | 912                | 0                                   | 0             | 0          | 0                |
|              |                    | Hillside Junior School                    | 5205           |                           |                      | 11,004                                      | 22,944       |   |  | 33,948               | 5,299              | 0                                   | 0             | 0          | 0                |
|              |                    | Charville Primary School                  | 5206           |                           |                      | 53,005                                      | 71,634       |   |  | 124,639              | 60,399             | 0                                   | 0             | 0          | 0                |
|              |                    | St Andrew's CofE Primary School           | 5208           |                           |                      | 2,665                                       | 23,544       |   |  | 26,209               | 0                  | 0                                   | 0             | 0          | 0                |
|              |                    | Hayes Park School                         | 5211           |                           |                      | 30,231                                      | 83,050       | 169,844                                     |  | 283,125              | 0                  | 0                                   | 0             | 0          | 0                |
|              |                    | Primary Total                             |                |                           |                      | 1,573,743                                   | 3,139,737    | 1,082,347                                   | 0  | 5,795,827            | 1,950,842          | 0                                   | 35,500        | 0          | 35,500           |
|              |                    | Middle Deemed Primary                     |                |                           |                      |   |              |   |  | ol                   |                    |                                     |               | I          | 0                |
|              |                    |   |                |                           |                      |   |              |   |  | U                    |                    |                                     |               |            | 0                |
|              |                    | Middle Deemed Primary Total               |                |                           |                      | 0   | 0            | 0   | 0  | 0                    | 0                  | 0                                   | 0             | 0          | 0                |
|              |                    | All Primary Total                         |                |                           |                      | 1,573,743                                   | 3,139,737    | 1,082,347                                   | 0  | 5,795,827            | 1,950,842          | 0                                   | 35,500        | 0          | 35,500           |
|              |                    | runung ioi oem piinary pupiis wiiii oem   |                |                           |                      |   |              |   |  | 0                    |                    |                                     |               |            |                  |
|              | _                  | Secondary                                 |                |                           |                      |   |              |   |  |                      |                    |                                     |               |            |                  |
|              |                    | Ruislip High School                       | 4023           | 0                         | 0                    | 16,036                                      | 28,818       |   |  | 44,854               | 1,166              | 0                                   | 0             | 0          | V                |
|              |                    | Bishop Ramsey CofE Voluntary Aided Second | 4600           | 1,362,836                 | 1,362,836            | 29,372                                      | 59,972       |   |  | 89,344               | 2,438              | 0                                   | 0             | 192,701    | 192,701          |
|              |                    | Guru Nanak Sikh Voluntary Aided Secondary | 4654           | 388,367                   | 388,367              | 16,821                                      | 38,947       |   |  | 55,768               | 1,312              | 0                                   | 0             | 0          | 0                |
|              |                    | Bishopshalt School                        | 5400           | 1,682,323                 | 1,682,323            | 207,984                                     | 138,435      |   |  | 346,419              | 15,523             | 0                                   | 0             | 0          | 0                |
|              |                    | Haydon School                             | 5401           | 2,968,597                 | 2,968,597            | 58,074                                      | 130,768      |   |  | 188,842              | 11,970             | 0                                   | 0             | 0          | 0                |
|              |                    | Vyners School                             | 5402           | 1,009,736                 | 1,009,736            | 44,383                                      | 96,874       | 173,308                                     |  | 314,565              | 7,417              | 0                                   | 0             | 0          | 0                |
|              |                    | Queensmead School                         | 5403           | 1,109,309                 | 1,109,309            | 80,775                                      | 124,585      |   |  | 205,360              | 13,319             | 0                                   | 0             | 0          | 0                |
|              | 1                  | Uxbridge High School                      | 5404           | 905,642                   | 905,642              | 55,212                                      | 183,763      |   |  | 238,975              | 128,941            | 0                                   | 0             | 0          |                  |

# SECTION 52 EDUCATION BUDGET STATEMENT

|         |             | Local     |
|---------|-------------|-----------|
| Year    | 2007-08     | Authority |
|         |             | Name      |
| Contact | Bradley Soo | TEL.      |

|                           |                     | Table 3a                                   |                    | LSC Funding               | g          | Special educ                                | ational need | ds (pupil led)                              |        |                         |             |   | Site-specific | factors    |             |
|---------------------------|---------------------|--|--------------------|---------------------------|------------|---|--------------|---|--------|-------------------------|-------------|---|---------------|------------|-------------|
|                           |                     |  |                    | LSC Grant                 |            | Pupils with statements                      |              | Pupils with<br>statements<br>treated as     |        |                         |             | <u>(8)</u>                                  | Air           |            |             |
|                           |                     | Nursery / Primary / Secondary scho         | ols                | Funding Sixth Form Pupils |            | Named pupil individually assigned resources | Other        | Named pupil individually assigned resources | Other  | (6)<br>Total<br>Special |             | Total Special non- statemente d (non pupil- | conditioning  | Split site | (9)         |
|                           |                     | Unit valu                                  | ue Nursery (£)     |                           | (5)        |   |              |   |        | Educational             | <u>(7)</u>  | led)  |               |            | Total Site- |
|                           | Sorting             | Unit val                                   | ue Primary (£)     |                           | Total LSC  |   |              |   |        | Needs                   | Social      | Educational                                 | 7.96          |            | specific    |
| Place-Led<br>or Pupil-Led | column for          | Unit value                                 | Secondary (£)      |                           | Funding    |   |              |   |        | (pupil led)             | Deprivation | Needs                                       |               | 96350.32   | factors     |
| Funding                   | Authorities own use | (1) School name                            | (2) DfES<br>number | £                         | £          | £   | £            | £   | £      | £                       | £           | £   | £             | £          | £           |
|                           |                     | Northwood School                           | 5405               | 1,121,574                 | 1,121,574  | 11,998                                      | 113,796      | 157,183                                     |        | 282,977                 | 21,850      | 0   | 0             | 0          | 0           |
|                           |                     | Rosedale College                           | 5406               | 861,408                   | 861,408    | 24,946                                      | 158,754      |   |        | 183,700                 | 102,230     | 0   | 0             | 0          | 0           |
|                           |                     | Mellow Lane School                         | 5407               | 1,243,711                 | 1,243,711  | 95,475                                      | 265,666      | 401,747                                     |        | 762,888                 | 56,560      | 0   | 0             | 0          | 0           |
|                           |                     | The Douay Martyrs Catholic School          | 5408               | 1,256,450                 | 1,256,450  | 42,846                                      | 145,149      |   |        | 187,995                 | 26,355      | 0   | 0             | 96,350     | 96,350      |
|                           |                     | Abbotsfield School                         | 5409               | 361,023                   | 361,023    | 10,425                                      | 103,293      |   |        | 113,718                 | 10,158      | 0   | 0             | 0          | 0           |
|                           |                     | Swakeleys School                           | 5410               | 781,152                   | 781,152    | 47,774                                      | 117,341      |   |        | 165,115                 | 12,620      | 0   | 0             | 0          | 0           |
|                           |                     | Harlington Community School                | 5411               | 848,482                   | 848,482    | 66,784                                      | 300,143      | 84,983                                      |        | 451,910                 | 134,162     | 0   | 0             | 0          | 0           |
|                           |                     | Barnhill Community High School             | 5412               | 886,452                   | 886,452    | 62,448                                      | 216,133      |   |        | 278,581                 | 175,404     | 0   | 0             | 0          | 0           |
|                           | •                   | Occupies Total                             | Ī                  | 10 707 000                | 10.707.000 | 074.050                                     | 0.000.407    | 247.004                                     |        | 2 244 244               | 704 407     |   |               | 202.254    | 200.054     |
|                           |                     | Secondary Total                            |                    | 16,787,062                | 16,787,062 | 871,353                                     | 2,222,437    | 817,221                                     | 0      | 3,911,011               | 721,427     | U   | U             | 289,051    | 289,051     |
|                           |                     | Middle Deemed Secondary                    |                    |                           |            | <u> </u>                                    |              |   |        |                         |             |   |               |            |             |
|                           |                     |  |                    |                           | 0          |   |              |   |        | 0                       |             |   |               |            | 0           |
|                           |                     |  | i                  |                           |            |   |              |   |        | 1 -                     |             |   |               |            |             |
|                           |                     | Middle Deemed Secondary Total              |                    | 0                         | 0          | 0   | 0            | 0   | 0      | 0                       | 0           | 0   | 0             | 0          | 0           |
|                           |                     | All Secondary Total                        |                    | 16,787,062                | 16,787,062 | 871,353                                     | 2,222,437    | 817,221                                     | 0      | 3,911,011               | 721,427     | 0   | 0             | 289,051    | 289,051     |
|                           |                     | runumy for Service secondary pupils with S |                    |                           | 79,438     |   | 0            |   | 79,438 |                         |             |   |               |            |             |

# SECTION 52 EDUCATION BUDGET STATEMENT

| Year    | 2007-08     | Local<br>Authority<br>Name |
|---------|-------------|----------------------------|
|         |             | Ivanic                     |
| Contact | Bradley Soo | TEL.                       |

|                         |                        | Table 3a                           |                    | School-spec       | cific factors             |                                       |              |          |                      |              |                |                                |                       |                                    |                                   |
|-------------------------|------------------------|------------------------------------|--------------------|-------------------|---------------------------|---------------------------------------|--------------|----------|----------------------|--------------|----------------|--------------------------------|-----------------------|------------------------------------|-----------------------------------|
|                         |                        | Nursery / Primary / Secondary scho |                    | Nursery<br>factor | Foundation /<br>VA factor | Ex-GM<br>School<br>Library<br>Service | Fixed Factor | NQTs     | Free School<br>Meals | Small School | Rent and rates | Expanding<br>Schools<br>factor | Teachers<br>Pay Grant | Teachers<br>Pay Grant<br>(post 16) | Brand new<br>school factor<br>(a) |
|                         |                        | Unit val                           | ue Nursery (£)     |                   |                           |                                       |              |          |                      |              |                |                                |                       |                                    |                                   |
|                         | 0 "                    |                                    | ue Primary (£)     |                   | 7.54                      | 8.13                                  | 115,377.33   | 3,791.00 | 1.81                 | 529.39       |                | 2,398.16                       |                       |                                    |                                   |
| Place-Led               | Sorting column for     |                                    | Secondary (£)      |                   | 6.73                      | 0.10                                  | 139,930.31   | 3,792.40 | 343.90               | 398.18       |                | 3,275.82                       |                       |                                    | 87,000.00                         |
| or Pupil-Led<br>Funding | Authorities<br>own use | (1) School name                    | (2) DfES<br>number | £                 | £                         | £                                     | £            | £        | £                    | £            | £              | £                              | £                     | £                                  | £                                 |
|                         |                        | Nursery                            |                    |                   |                           |                                       |              |          | •                    |              |                |                                |                       |                                    |                                   |
| Place-Led               |                        | McMillan Nursery School            | 1000               | 26,075            |                           |                                       |              |          |                      |              |                |                                | 7,334                 |                                    |                                   |
|                         |                        |                                    |                    |                   |                           |                                       |              |          | •                    |              |                |                                |                       |                                    |                                   |
|                         |                        | Nursery Total                      |                    | 26,075            | 0                         | 0                                     | 0            | 0        | 0                    | 0            | 0              | 0                              | 7,334                 | 0                                  | 0                                 |
|                         |                        | Primary                            |                    |                   |                           |                                       |              |          |                      |              |                |                                |                       |                                    |                                   |
|                         |                        | Belmore Primary School             | 2000               | 19,251            | 0                         | 0                                     |              | 15,164   | 33,004               | 0            | 33,577         | 0                              |                       | 0                                  |                                   |
|                         |                        | Bourne Primary School              | 2003               | 33,264            | 0                         | 0                                     | 115,377      | 0        | 1,857                | 0            | 10,212         | 0                              | , -                   | 0                                  |                                   |
|                         |                        | Breakspear Junior School           | 2004               | 0                 | 0                         | 0                                     | 115,377      | 3,791    | 644                  | 0            | 14,209         | 0                              |                       | 0                                  |                                   |
|                         |                        | Colham Manor Primary School        | 2010               | 10,882            | 0                         | 0                                     | 115,377      | 7,582    | 39,096               | 0            | 26,418         | 0                              | ,                     | 0                                  |                                   |
|                         |                        | Coteford Junior School             | 2011               | 0                 | 0                         | 0                                     | 115,377      | 3,791    | 5,562                | 0            | 22,866         | 0                              | 18,946                | 0                                  |                                   |
|                         |                        | Coteford Infant School             | 2012               | 19,251            | 0                         | 0                                     | ,            | 0        | (/                   | 33,352       | 12,319         | 0                              | ,                     | 0                                  |                                   |
|                         |                        | Deanesfield Primary School         | 2016               | 31,715            | 0                         | 0                                     | 115,377      | 7,582    | 16,482               | 0            | 24,740         | 0                              | 36,544                | 0                                  |                                   |
|                         |                        | Field End Junior School            | 2018               | 0                 | 0                         | 0                                     | 115,377      | 7,582    | 16,645               | 0            | 17,871         | 0                              | ,                     | 0                                  |                                   |
|                         |                        | Field End Infant School            | 2019               | 26,075            | 0                         | 0                                     | 115,377      | 7,582    | 3,944                | 0            | 17,871         | 0                              | 18,232                | 0                                  |                                   |
|                         |                        | Glebe Primary School               | 2020               | 24,893            | 0                         | 0                                     | ,            | 7,582    | 1,303                | 0            | 13,542         | 0                              | ,                     | 0                                  |                                   |
|                         |                        | Harefield Junior School            | 2023               | 0                 | 0                         | 0                                     | 115,377      | 0        | ,                    | 0            | 26,858         | 0                              | ,                     | 0                                  |                                   |
|                         |                        | Harefield Infant School            | 2024               | 19,251            | 0                         | 0                                     | 115,377      | 0        | 0,000                | 31,764       | 10,666         | 0                              | ,                     | 0                                  |                                   |
|                         |                        | Harlyn Primary School              | 2025               | 16,521            | 0                         | 0                                     | ,            | 3,791    | 2,297                | 0            | 16,872         | 0                              | ,                     | 0                                  |                                   |
|                         |                        | Harmondsworth Primary School       | 2026               | 24,893            | 0                         | 0                                     | 115,377      | 0        | (1,010)              | 4,235        | 15,800         | 0                              | ,                     | 0                                  |                                   |
|                         |                        | Heathrow Primary School            | 2029               | 24,893            | 0                         | 0                                     | 115,377      | 7,582    | 2,134                | 0            | 9,879          | 0                              | 18,515                | 0                                  |                                   |
|                         |                        | Lady Bankes Junior School          | 2032               | 0                 | 0                         | 0                                     | ,            | 11,373   | 12,017               | 0            | 14,098         | 0                              |                       | 0                                  |                                   |
|                         |                        | Lady Bankes Infant School          | 2033               | 31,715            | 0                         | 0                                     | 115,377      | 0        | 8,780                | 0            | 14,097         | 0                              | ,                     | 0                                  |                                   |
|                         |                        | Longmead Primary School            | 2034               | 33,264            | 0                         | 0                                     | 115,377      | 3,791    | 32,030               | 14,823       | 12,210         | 0                              | ,                     | 0                                  |                                   |
|                         |                        | Minet Junior School                | 2036               | 0                 | 0                         | 0                                     |              | 3,791    | 50,629               | 0            | 17,206         | 0                              | ,                     | 0                                  |                                   |
|                         |                        | Minet Nursery and Infant School    | 2037               | 26,075            | 0                         | 0                                     | 115,377      | 7,582    | 29,896               | 0            | 17,205         | 0                              | 16,608                | 0                                  |                                   |
|                         |                        | Newnham Junior School              | 2038               | 0                 | 0                         | 0                                     | 115,377      | 3,791    | 1,050                | 0            | 18,427         | 36,380                         | 22,980                | 0                                  |                                   |
|                         |                        | Newnham Infant and Nursery School  | 2039               | 19,251            | 0                         | 0                                     |              | 0        | -,-                  | 0            | 18,426         | 0                              | ,                     | 0                                  |                                   |
|                         |                        | Ryefield Primary School            | 2048               | 19,251            | 0                         | 0                                     |              | 0        | 20,110               | 0            | 21,312         | 0                              | -,                    | 0                                  |                                   |
|                         |                        | West Drayton Primary School        | 2051               | 8,150             | 0                         | 0                                     | 115,377      | 11,373   | 26,864               | 0            | 22,200         | 0                              | 21,454                | 0                                  |                                   |

# SECTION 52 EDUCATION BUDGET STATEMENT

| Year    | 2           | 2007-08 | Local<br>Authority<br>Name |
|---------|-------------|---------|----------------------------|
| Contact | Bradley Soo |         | TEL.                       |

|                           |                     | Table 3a                                   |                    | School-spec       | cific factors             |                                       |              |          |                      |              |                |                                |                       |                                    |                                   |
|---------------------------|---------------------|--|--------------------|-------------------|---------------------------|---------------------------------------|--------------|----------|----------------------|--------------|----------------|--------------------------------|-----------------------|------------------------------------|-----------------------------------|
|                           |                     | Nursery / Primary / Secondary scho         | ols                | Nursery<br>factor | Foundation /<br>VA factor | Ex-GM<br>School<br>Library<br>Service | Fixed Factor | NQTs     | Free School<br>Meals | Small School | Rent and rates | Expanding<br>Schools<br>factor | Teachers<br>Pay Grant | Teachers<br>Pay Grant<br>(post 16) | Brand new<br>school factor<br>(a) |
|                           |                     | Unit valu                                  | ue Nursery (£)     |                   |                           |                                       |              |          |                      |              |                |                                |                       |                                    |                                   |
|                           | Sorting             | Unit valu                                  | ue Primary (£)     |                   | 7.54                      | 8.13                                  | 115,377.33   | 3,791.00 | 1.81                 | 529.39       |                | 2,398.16                       |                       |                                    |                                   |
| Place-Led<br>or Pupil-Led | column for          | Unit value                                 | Secondary (£)      |                   | 6.73                      |                                       | 139,930.31   | 3,792.40 | 343.90               | 398.18       |                | 3,275.82                       |                       |                                    | 87,000.00                         |
| Funding                   | Authorities own use | (1) School name                            | (2) DfES<br>number | £                 | £                         | £                                     | £            | £        | £                    | £            | £              | £                              | £                     | £                                  | £                                 |
|                           |                     | Whitehall Junior School                    | 2052               | 0                 | 0                         | 0                                     | 115,377      | 3,791    | 8,518                | 0            | 13,431         | 0                              | 14,106                | 0                                  |                                   |
|                           |                     | Whiteheath Junior School                   | 2054               | 0                 | 0                         | 0                                     | 115,377      | 0        | 4,232                | 0            | 14,653         | 0                              | 19,184                | 0                                  |                                   |
|                           |                     | William Byrd School                        | 2055               | 19,251            | 0                         | 0                                     | 115,377      | 7,582    | 16,279               | 0            | 19,869         | 0                              | 23,502                | 0                                  |                                   |
|                           |                     | Yeading Junior School                      | 2059               | 0                 | 0                         | 0                                     | 115,377      | 3,791    | 52,680               | 0            | 20,039         | 0                              | 21,684                | 0                                  |                                   |
|                           |                     | Yeading Infant and Nursery School          | 2060               | 26,075            | 0                         | 0                                     | 115,377      | 7,582    | 31,565               | 0            | 20,039         | 0                              | 17,019                | 0                                  |                                   |
|                           |                     | Hermitage Primary School                   | 2061               | 33,264            | 0                         | 0                                     | 115,377      | 0        | 521                  | 0            | 10,323         | 0                              | 14,379                | 0                                  |                                   |
|                           |                     | Brookside Primary School                   | 2062               | 19,251            | 0                         | 0                                     | 115,377      | 15,164   | 45,049               | 0            | 17,955         | 0                              | 19,811                | 0                                  |                                   |
|                           |                     | Highfield Primary School                   | 2063               | 24,893            | 0                         | 0                                     | 115,377      | 3,791    | 20,632               | 0            | 11,655         | 0                              | 13,115                | 0                                  |                                   |
|                           |                     | Rabbsfarm Primary School                   | 2064               | 16,521            | 0                         | 0                                     | 115,377      | 11,373   | 9,772                | 0            | 12,713         | 0                              | 14,371                | 0                                  |                                   |
|                           |                     | Warrender Primary School                   | 2065               | 24,893            | 0                         | 0                                     | 115,377      | 3,791    | 724                  |              | 9,990          | 0                              | 14,749                | 0                                  |                                   |
|                           |                     | Breakspear Infant and Nursery School       | 2068               | 31,715            | 0                         | 0                                     | 115,377      | 0        | ( ,                  | 0            | 14,208         |                                | 17,628                | 0                                  |                                   |
|                           |                     | Whitehall Infant School                    | 2069               | 31,715            | 0                         | 0                                     | 115,377      | 0        | 10,100               | 0            | 13,431         | 0                              | 15,644                | 0                                  |                                   |
|                           |                     | Whiteheath Infant and Nursery School       | 2074               | 31,715            | 0                         | 0                                     | 115,377      | 3,791    | 5,426                |              | 14,652         | 0                              | 20,362                | 0                                  |                                   |
|                           |                     | Frithwood Primary School                   | 2076               | 16,521            | 0                         | 0                                     | 115,377      | 7,582    | 5,014                | 0            | 18,867         | 0                              | 17,953                | 0                                  |                                   |
|                           |                     | Cranford Park Primary School               | 2078               | 26,075            | 0                         | 0                                     | 115,377      | 11,373   | 35,547               | 0            | 32,190         | 0                              | 39,537                | 0                                  |                                   |
|                           |                     | Ruislip Gardens Primary School             | 2080               | 19,251            | 0                         | 0                                     | 115,377      | 3,791    | 14,514               | 0            | 20,424         | 0                              | 24,077                | 0                                  |                                   |
|                           |                     | Hillingdon Primary School                  | 2081               | 8,150             | 0                         | 0                                     | 115,377      | 0        | 20,2.0               |              | 19,092         | 0                              | 27,023                | 0                                  |                                   |
|                           |                     | Wood End Park Community School             | 2082               | 0                 | 0                         | 0                                     | 115,377      | 22,746   | 94,116               |              | 33,078         | 0                              | 39,001                | 0                                  |                                   |
|                           |                     | Pinkwell Primary School                    | 2083               | 31,715            | 0                         | 0                                     | 115,377      | 12,889   | 50,030               | 0            | 31,968         | 0                              | 35,999                | 0                                  |                                   |
|                           |                     | Cherry Lane Primary School                 | 2084               | 19,251            | 0                         | 0                                     | 115,377      | 7,582    | 29,659               | 0            | 20,646         | 0                              | 24,286                | 0                                  |                                   |
|                           |                     | Bishop Winnington-Ingram CofE Primary Scho | 3300               | 16,521            | 3,016                     | 0                                     | 115,377      | 0        | -,                   |              | 3,241          | 0                              | 20,057                | 0                                  |                                   |
|                           |                     | Holy Trinity CofE Primary School           | 3302               | 24,893            | 1,666                     | 0                                     | 115,377      | 7,582    | 4,492                |              | 7,305          | 0                              | 9,347                 | 0                                  |                                   |
|                           |                     | St Matthew's CofE Primary School           | 3306               | 16,521            | 3,084                     | 0                                     | 115,377      | 18,955   | 25,322               | 0            | 3,685          | 0                              | 19,448                | 0                                  |                                   |
|                           |                     | Dr Triplett's CofE Primary School          | 3307               | 8,150             | 3,340                     | 0                                     | 115,377      | 7,582    | 3,872                | 0            | 3,463          | 0                              | 35,443                | 0                                  |                                   |
|                           |                     | St Swithun Wells Catholic Primary School   | 3400               | 24,893            | 1,757                     | 0                                     | 115,377      | 11,373   | (105)                | 0            | 2,309          |                                | 15,871                | 0                                  |                                   |
|                           |                     | Botwell House Catholic Primary School      | 3401               | 31,715            | 4,584                     | 0                                     | 115,377      | 15,164   | 14,154               | 0            | 11,924         | 0                              | 33,592                | 0                                  |                                   |
|                           |                     | St Bernadette Catholic Primary School      | 3402               | 16,521            | 3,257                     | 0                                     | 115,377      | 3,791    | 8,407                | 0            | 9,098          |                                | 24,539                | 0                                  |                                   |
|                           |                     | St Catherine Catholic Primary School       | 3403               | 24,893            | 1,704                     | 0                                     | 115,377      | 7,582    | 1,729                |              | 2,220          | 0                              | 13,509                | 0                                  |                                   |
|                           |                     | St Mary's Catholic Primary School          | 3404               | 24,893            | 1,561                     | 0                                     | 115,377      | 11,373   | 5,017                | 6,882        | 1,865          | 0                              | 9,659                 | 0                                  |                                   |
|                           |                     | Sacred Heart Catholic Primary School       | 3405               | 31,715            | 3,544                     | 0                                     | 115,377      | 7,582    | (147)                | 0            | 5,239          | 41,968                         | 29,226                | 0                                  |                                   |
|                           |                     | Guru Nanak Sikh Primary School             | 3409               | 8,150             | 2,074                     | 0                                     | 115,377      | 3,791    | 2,688                | 0            | 15,726         | 37,771                         | 12,129                | 0                                  |                                   |

# SECTION 52 EDUCATION BUDGET STATEMENT

| Year    | 2007-08     | Local<br>Authority<br>Name |
|---------|-------------|----------------------------|
|         |             |                            |
| Contact | Bradley Soo | TEL.                       |

|                         |                     | I <del></del>   | 1                  | School-specific factors |                           |                                       |              |          |                      |              |                |                                |                       |                                    |                                   |
|-------------------------|---------------------|---|--------------------|-------------------------|---------------------------|---------------------------------------|--------------|----------|----------------------|--------------|----------------|--------------------------------|-----------------------|------------------------------------|-----------------------------------|
|                         |                     | Table 3a  |                    | School-spec             | cific factors             |                                       |              |          | I                    |              |                | <u> </u>                       |                       |                                    |                                   |
|                         |                     | Nursery / Primary / Secondary scho  | pols               | Nursery<br>factor       | Foundation /<br>VA factor | Ex-GM<br>School<br>Library<br>Service | Fixed Factor | NQTs     | Free School<br>Meals | Small School | Rent and rates | Expanding<br>Schools<br>factor | Teachers<br>Pay Grant | Teachers<br>Pay Grant<br>(post 16) | Brand new<br>school factor<br>(a) |
|                         |                     | Unit val  | ue Nursery (£)     |                         |                           |                                       |              |          |                      |              |                |                                |                       |                                    |                                   |
|                         | Sorting             | Unit val  | ue Primary (£)     |                         | 7.54                      | 8.13                                  | 115,377.33   | 3,791.00 | 1.81                 | 529.39       |                | 2,398.16                       |                       |                                    |                                   |
| Place-Led               | column for          |   | Secondary (£)      |                         | 6.73                      |                                       | 139,930.31   | 3,792.40 | 343.90               | 398.18       |                | 3,275.82                       |                       |                                    | 87,000.00                         |
| or Pupil-Led<br>Funding | Authorities own use | (1) School name   | (2) DfES<br>number | £                       | £                         | £                                     | £            | £        | £                    | £            | £              | £                              | £                     | £                                  | £                                 |
|                         |                     | Cowley St Laurence CE Primary School  | 3410               | 19,251                  | 2,579                     | 0                                     | 201,910      | 7,582    | 33,986               | 0            | 42,027         | 0                              | 15,161                | 0                                  |                                   |
|                         |                     | Oak Farm Infant School  | 5200               | 33,042                  | 2,322                     | 2,472                                 | 115,377      | 0        | 4,330                | 0            | 3,574          | 0                              | 20,334                | 0                                  |                                   |
|                         |                     | Oak Farm Junior School  | 5201               | 0                       | 2,692                     | 2,902                                 | 115,377      | 0        | (7,897)              | 0            | 3,575          | 0                              | 23,440                | 0                                  |                                   |
|                         |                     | Grange Park Junior School   | 5202               | 0                       | 2,300                     | 2,480                                 | 115,377      | 0        | 24,509               | 0            | 3,596          | 0                              | 20,393                | 0                                  |                                   |
|                         |                     | Grange Park Infant School   | 5203               | 10,882                  | 2,179                     | 2,346                                 | 115,377      | 0        | 17,009               | 0            | 3,596          | 0                              | 14,256                | 0                                  |                                   |
|                         |                     | Hillside Infant School  | 5204               | 10,882                  | 1,516                     | 1,557                                 | 115,377      | 3,791    | 2,596                | 20,646       | 2,065          | 0                              | 12,122                | 0                                  |                                   |
|                         |                     | Hillside Junior School  | 5205               | 0                       | 1,779                     | 1,919                                 | 115,377      | 7,582    | 10,310               | 0            | 2,064          | 0                              | 20,095                | 0                                  |                                   |
|                         |                     | Charville Primary School  | 5206               | 10,882                  | 3,333                     | 3,545                                 | 115,377      | 11,373   | 28,455               | 0            | 7,104          | 0                              | 22,473                | 0                                  |                                   |
|                         |                     | St Andrew's CofE Primary School   | 5208               | 33,264                  | 1,644                     | 1,760                                 | 115,377      | 0        | 3,928                | 0            | 2,220          | 0                              | 10,377                | 0                                  |                                   |
|                         |                     | Hayes Park School   | 5211               | 31,715                  | 5,120                     | 5,504                                 | 115,377      | 11,373   | 7,591                | 0            | 7,415          | 0                              | 39,440                | 0                                  |                                   |
|                         |                     | Primary Total  Middle Deemed Primary  |                    | 1,147,634               | 55,051                    | 24,485                                | 7,586,038    | 376,825  | 989,613              | 111,702      | 941,414        | 116,119                        | 1,319,731             | 0                                  | 0                                 |
|                         |                     |   |                    |                         |                           |                                       |              |          |                      |              |                |                                |                       |                                    |                                   |
|                         |                     | Middle Deemed Primary Total   | [                  | 0                       |                           |                                       |              |          |                      |              |                |                                |                       |                                    |                                   |
|                         |                     | All Primary Total   |                    | 1,147,634               |                           |                                       |              |          |                      |              |                |                                |                       |                                    |                                   |
|                         |                     | runung ioi oen primary pupilo with oen of individually assigned resources in Acad |                    |                         |                           |                                       |              |          |                      |              |                |                                |                       |                                    |                                   |
|                         | r                   | Secondary   | , ,                |                         | 1                         |                                       | 1 1          |          | 1                    | 1            |                | 1                              |                       | 1                                  | 1                                 |
|                         |                     | Ruislip High School   | 4023               | 0                       | -                         | 0                                     | ,            | 0        | -,                   |              | 1,371          | 0                              | -,                    | 0                                  | 87,000                            |
|                         |                     | Bishop Ramsey CofE Voluntary Aided Second   | 4600               | 0                       | 6,199                     | 0                                     | ,            | 30,339   | 11,005               |              | 0              | 0                              | 107,845               | 36,586                             | 0                                 |
|                         |                     | Guru Nanak Sikh Voluntary Aided Secondary   | 4654               | 0                       | 2,888                     | 0                                     | ,            | 18,962   | 17,195               | ,            | 0              | 114,654                        | 44,072                | 8,463                              | 0                                 |
|                         |                     | Bishopshalt School  | 5400               | 0                       | -,                        | 0                                     | ,            | 26,547   | 54,336               |              | 0              | 0                              | 105,516               | 37,758                             | 0                                 |
|                         |                     | Haydon School   | 5401               | 0                       | -,                        | 0                                     | ,            | 60,678   | 56,056               |              | 0              | 103,188                        | 127,958               | 54,281                             | 0                                 |
|                         |                     | Vyners School   | 5402               | 0                       | -,                        | 0                                     | ,            | 37,165   | 7,566                |              | 0              | 0                              | 106,786               | 26,112                             | 0                                 |
|                         |                     | Queensmead School   | 5403               | 0                       | -,                        | 0                                     | ,            | 53,094   |                      |              | 0              | 0                              | 100,703               | 21,591                             | 0                                 |
|                         |                     | Uxbridge High School  | 5404               | 0                       | 6,186                     | 0                                     | 139,930      | 34,132   | 117,614              | 0            | 0              | 0                              | 90,955                | 17,185                             | 0                                 |

# SECTION 52 EDUCATION BUDGET STATEMENT

|         |             | Local     |
|---------|-------------|-----------|
| Year    | 2007-08     | Authority |
|         |             | Name      |
| Contact | Bradley Soo | TEL.      |

|                           |                     | Table 3a                                   |                    | School-spec       | cific factors             |                                       |              |          |                      |              |                |                                |                       |                                    |                                   |
|---------------------------|---------------------|--|--------------------|-------------------|---------------------------|---------------------------------------|--------------|----------|----------------------|--------------|----------------|--------------------------------|-----------------------|------------------------------------|-----------------------------------|
|                           |                     |  |                    | Nursery<br>factor | Foundation /<br>VA factor | Ex-GM<br>School<br>Library<br>Service | Fixed Factor | NQTs     | Free School<br>Meals | Small School | Rent and rates | Expanding<br>Schools<br>factor | Teachers<br>Pay Grant | Teachers<br>Pay Grant<br>(post 16) | Brand new<br>school factor<br>(a) |
|                           |                     | Unit valu                                  | ue Nursery (£)     |                   |                           |                                       |              |          |                      |              |                |                                |                       |                                    |                                   |
| D                         | Sorting             | Unit val                                   | ue Primary (£)     |                   | 7.54                      | 8.13                                  | 115,377.33   | 3,791.00 | 1.81                 | 529.39       |                | 2,398.16                       |                       |                                    |                                   |
| Place-Led<br>or Pupil-Led | column for          | Unit value                                 | Secondary (£)      |                   | 6.73                      |                                       | 139,930.31   | 3,792.40 | 343.90               | 398.18       |                | 3,275.82                       |                       |                                    | 87,000.00                         |
| Funding                   | Authorities own use | (1) School name                            | (2) DfES<br>number | £                 | £                         | £                                     | £            | £        | £                    | £            | £              | £                              | £                     | £                                  | £                                 |
|                           |                     | Northwood School                           | 5405               | 0                 | 5,425                     | 0                                     | 139,930      | 40,199   | 25,793               | 0            | 0              | 0                              | 96,673                | 27,969                             | 0                                 |
|                           |                     | Rosedale College                           | 5406               | 0                 | 3,500                     | 0                                     | 139,930      | 41,716   | 62,934               | 31,854       | 0              | 0                              | 48,712                | 14,083                             | 0                                 |
|                           |                     | Mellow Lane School                         | 5407               | 0                 | 6,926                     | 0                                     | 139,930      | 28,064   | 71,187               | 0            | 0              | 0                              | 128,471               | 28,813                             | 0                                 |
|                           |                     | The Douay Martyrs Catholic School          | 5408               | 0                 | 7,653                     | 0                                     | 139,930      | 36,407   | 45,739               | 0            | 0              | 0                              | 115,755               | 25,500                             | 0                                 |
|                           |                     | Abbotsfield School                         | 5409               | 0                 | 3,446                     | 0                                     | 139,930      | 7,585    | 29,575               | 35,040       | 0              | 0                              | 48,479                | 6,887                              | 0                                 |
|                           |                     | Swakeleys School                           | 5410               | 0                 | 6,024                     | 0                                     | 139,930      | 20,479   | 37,829               | 0            | 0              | 0                              | 104,117               | 18,935                             | 0                                 |
|                           |                     | Harlington Community School                | 5411               | 0                 | 7,384                     | 0                                     | 139,930      | 22,754   | 138,936              | 0            | 0              | 0                              | 99,413                | 18,177                             | 0                                 |
|                           |                     | Barnhill Community High School             | 5412               | 0                 | 7,963                     | 0                                     | 139,930      | 33,373   | 127,243              | 0            | 0              | 0                              | 100,664               | 14,020                             | 0                                 |
|                           |                     |  |                    | •                 |                           |                                       |              |          | •                    |              |                |                                |                       |                                    |                                   |
|                           |                     | Secondary Total                            |                    | 0                 | 92,627                    | 0                                     | 2,238,885    | 491,495  | 856,311              | 314,161      | 1,371          | 217,842                        | 1,432,152             | 356,360                            | 87,000                            |
|                           |                     | Middle Deemed Secondary                    |                    |                   |                           |                                       |              |          |                      |              |                |                                |                       |                                    |                                   |
|                           |                     |  |                    |                   |                           |                                       |              |          |                      |              |                |                                |                       |                                    |                                   |
|                           |                     | Middle Deemed Secondary Total              |                    | 0                 |                           |                                       |              |          |                      |              |                |                                |                       |                                    |                                   |
|                           |                     | All Secondary Total                        | [                  | 0                 | 92,627                    | 0                                     | 2,238,885    | 491,495  | 856,311              | 314,161      | 1,371          | 217,842                        | 1,432,152             | 356,360                            | 87,000                            |
|                           |                     | receint of individually assigned resources |                    |                   |                           |                                       |              |          |                      |              |                |                                |                       |                                    |                                   |

# SECTION 52 EDUCATION BUDGET STATEMENT

|         |             | Local     |
|---------|-------------|-----------|
| Year    | 2007-08     | Authority |
|         |             | Name      |
| Contact | Bradley Soo | TEL.      |

|                         |                     | <b>t</b>                              |                    |                                   |            |  |                               |                          |               |                        |                                      |              |           |           |
|-------------------------|---------------------|---------------------------------------|--------------------|-----------------------------------|------------|--|-------------------------------|--------------------------|---------------|------------------------|--------------------------------------|--------------|-----------|-----------|
|                         |                     | Table 3a                              |                    |                                   |            |  |                               |                          | Budget adju   | <u>istments</u>        |                                      |              |           |           |
|                         |                     | Nursery / Primary / Secondary schools |                    | Brand new<br>school factor<br>(b) | PFI Factor | SRP -<br>Physical<br>Disabilities<br>Primary | SRP -<br>Hydrotherapy<br>pool | Nursery<br>School factor | (10)<br>Total | Transitional provision | Abatement of<br>Secondary<br>Funding |              | (12)      | (13)      |
|                         |                     | Unit valu                             | ue Nursery (£)     | )                                 |            |  |                               |                          | School-       |                        |                                      | (11)         | Minimum   | TOTAL     |
|                         | Sorting             |                                       | ue Primary (£)     | )                                 |            |  |                               |                          | specific      |                        |                                      | Total budget | Funding   | BUDGET    |
| Place-Led               | column for          |                                       | Secondary (£)      | 2,877.70                          | 326,500.00 |  |                               |                          | factors       |                        |                                      | adjustments  | Guarantee | SHARE     |
| or Pupil-Led<br>Funding | Authorities own use | (1) School name                       | (2) DfES<br>number | £                                 | £          | £  | £                             | £                        | £             | £                      | £                                    | £            | £         | £         |
|                         |                     | Nursery                               |                    | •                                 |            |  |                               |                          |               |                        | l .                                  |              |           |           |
| Place-Led               |                     | McMillan Nursery School               | 1000               |                                   |            |  |                               | 90,912                   | 124,321       |                        |                                      | 0            | 0         | 311,080   |
| . Idoo Lou              |                     |                                       | 1000               | 1                                 |            |  | 1                             | 50,512                   | .27,021       | l .                    | l .                                  | <u> </u>     |           | 311,000   |
|                         |                     | Nursery Total                         |                    | 0                                 | 0          | 0  | 0                             | 90,912                   | 124,321       | 0                      | 0                                    | 0            | 0         | 311,080   |
|                         |                     | Training Fordi                        |                    | <u> </u>                          |            |  | ,                             | 00,012                   | 121,021       |                        |                                      |              |           | 0.1,000   |
| -                       |                     | Primary                               |                    |                                   |            |  |                               |                          |               |                        |                                      |              |           |           |
|                         |                     | Belmore Primary School                | 2000               |                                   |            |  |                               |                          | 239,829       |                        |                                      | 0            | 0         | 1,746,920 |
|                         |                     | Bourne Primary School                 | 2003               |                                   |            |  |                               |                          | 172,456       |                        |                                      | 0            | 0         | 780,198   |
|                         |                     | Breakspear Junior School              | 2004               |                                   |            |  |                               |                          | 156,867       |                        |                                      | 0            | 0         | 1,039,224 |
|                         |                     | Colham Manor Primary School           | 2010               |                                   |            |  |                               |                          | 223,921       |                        |                                      | 0            | 0         | 1,633,253 |
|                         |                     | Coteford Junior School                | 2011               |                                   |            | 11,875                                       | 30,461                        |                          | 208,878       | 5,292                  |                                      | 5,292        | 0         | 1,081,541 |
|                         |                     | Coteford Infant School                | 2012               |                                   |            | 11,875                                       |                               |                          | 202,932       |                        |                                      | 0            | 0         | 862,415   |
|                         |                     | Deanesfield Primary School            | 2016               |                                   |            |  |                               |                          | 232,440       |                        |                                      | 0            | 0         | 1,872,559 |
|                         |                     | Field End Junior School               | 2018               |                                   |            |  |                               |                          | 176,213       |                        |                                      | 0            | 0         | 1,080,905 |
|                         |                     | Field End Infant School               | 2019               |                                   |            |  |                               |                          | 189,081       |                        |                                      | 0            | 0         | 1,070,727 |
|                         |                     | Glebe Primary School                  | 2020               |                                   |            |  |                               |                          | 184,345       |                        |                                      | 0            | 0         | 1,086,47  |
|                         |                     | Harefield Junior School               | 2023               |                                   |            |  |                               |                          | 171,955       |                        |                                      | 0            | 798       | 822,006   |
|                         |                     | Harefield Infant School               | 2024               |                                   |            |  |                               |                          | 198,944       |                        |                                      | 0            | 0         | 729,254   |
|                         |                     | Harlyn Primary School                 | 2025               |                                   |            |  |                               |                          | 184,079       |                        |                                      | 0            | 0         | 1,143,845 |
|                         |                     | Harmondsworth Primary School          | 2026               |                                   |            |  |                               |                          | 170,586       |                        |                                      | 0            | 234       | 737,895   |
|                         |                     | Heathrow Primary School               | 2029               |                                   |            |  |                               |                          | 178,380       |                        |                                      | 0            | 0         | 995,370   |
|                         |                     | Lady Bankes Junior School             | 2032               |                                   |            |  |                               |                          | 168,470       |                        |                                      | 0            | 0         | 893,903   |
|                         |                     | Lady Bankes Infant School             | 2033               |                                   |            |  |                               |                          | 184,032       |                        |                                      | 0            | 8,158     | 956,914   |
|                         |                     | Longmead Primary School               | 2034               |                                   |            |  |                               |                          | 221,437       |                        |                                      | 0            | 0         | 828,155   |
|                         |                     | Minet Junior School                   | 2036               |                                   |            |  |                               |                          | 214,872       |                        |                                      | 0            | 0         | 1,444,428 |
|                         |                     | Minet Nursery and Infant School       | 2037               |                                   |            |  |                               |                          | 212,743       |                        |                                      | 0            | 0         | 1,367,55  |
|                         |                     | Newnham Junior School                 | 2038               |                                   |            |  |                               |                          | 198,005       |                        |                                      | 0            | 0         | 978,48    |
|                         |                     | Newnham Infant and Nursery School     | 2039               |                                   |            |  |                               |                          | 169,821       |                        |                                      | 0            | 0         | 973,569   |
|                         |                     | Ryefield Primary School               | 2048               |                                   |            |  |                               |                          | 207,956       |                        |                                      | 0            | 0         | 1,321,286 |
|                         |                     | West Drayton Primary School           | 2051               |                                   |            |  |                               |                          | 205,418       |                        |                                      | 0            | 29,754    | 1,491,719 |

# TABLE 3a: FUNDING PERIOD 2 2007-08

# SECTION 52 EDUCATION BUDGET STATEMENT

|         |             | Local     |
|---------|-------------|-----------|
| Year    | 2007-08     | Authority |
|         |             | Name      |
| Contact | Bradley Soo | TEL.      |

|                           |                     | Table 3a                                   |                    |                                   |            |  |                               |                          |               | Budget adju            | stments                              |              |           |           |
|---------------------------|---------------------|--|--------------------|-----------------------------------|------------|--|-------------------------------|--------------------------|---------------|------------------------|--------------------------------------|--------------|-----------|-----------|
|                           |                     | Nursery / Primary / Secondary scho         | ols                | Brand new<br>school factor<br>(b) | PFI Factor | SRP -<br>Physical<br>Disabilities<br>Primary | SRP -<br>Hydrotherapy<br>pool | Nursery<br>School factor | (10)<br>Total | Transitional provision | Abatement of<br>Secondary<br>Funding |              | (12)      | (13)      |
|                           |                     | Unit valu                                  | ue Nursery (£)     |                                   |            |  |                               |                          | School-       |                        |                                      | (11)         | Minimum   | TOTAL     |
|                           | Sorting             | Unit valu                                  | ue Primary (£)     |                                   |            |  |                               |                          | specific      |                        |                                      | Total budget | Funding   | BUDGET    |
| Place-Led<br>or Pupil-Led | column for          | Unit value S                               | Secondary (£)      | 2,877.70                          | 326,500.00 |  |                               |                          | factors       |                        |                                      | adjustments  | Guarantee | SHARE     |
| Funding                   | Authorities own use | (1) School name                            | (2) DfES<br>number | £                                 | £          | £  | £                             | £                        | £             | £                      | £                                    | £            | £         | £         |
|                           |                     | Whitehall Junior School                    | 2052               |                                   |            |  |                               |                          | 155,223       |                        |                                      | 0            | 0         | 1,032,341 |
|                           |                     | Whiteheath Junior School                   | 2054               |                                   |            |  |                               |                          | 153,446       |                        |                                      | 0            | 7,497     | 1,006,047 |
|                           |                     | William Byrd School                        | 2055               |                                   |            |  |                               |                          | 201,860       |                        |                                      | 0            | 0         | 1,423,006 |
|                           |                     | Yeading Junior School                      | 2059               |                                   |            |  |                               |                          | 213,571       |                        |                                      | 0            | 0         | 1,501,406 |
|                           |                     | Yeading Infant and Nursery School          | 2060               |                                   |            |  |                               |                          | 217,657       |                        |                                      | 0            | 0         | 1,377,281 |
|                           |                     | Hermitage Primary School                   | 2061               |                                   |            |  |                               |                          | 173,864       |                        |                                      | 0            | 0         | 739,677   |
|                           |                     | Brookside Primary School                   | 2062               |                                   |            |  |                               |                          | 232,607       |                        |                                      | 0            | 0         | 1,401,098 |
|                           |                     | Highfield Primary School                   | 2063               |                                   |            |  |                               |                          | 189,463       |                        |                                      | 0            | 0         | 828,103   |
|                           |                     | Rabbsfarm Primary School                   | 2064               |                                   |            |  |                               |                          | 180,127       |                        |                                      | 0            | 0         | 1,120,207 |
|                           |                     | Warrender Primary School                   | 2065               |                                   |            |  |                               |                          | 169,524       |                        |                                      | 0            | 0         | 749,101   |
|                           |                     | Breakspear Infant and Nursery School       | 2068               |                                   |            |  |                               |                          | 178,481       |                        |                                      | 0            | 0         | 983,810   |
|                           |                     | Whitehall Infant School                    | 2069               |                                   |            |  |                               |                          | 189,270       |                        |                                      | 0            | 0         | 1,008,839 |
|                           |                     | Whiteheath Infant and Nursery School       | 2074               |                                   |            |  |                               |                          | 191,323       |                        |                                      | 0            | 0         | 1,038,835 |
|                           |                     | Frithwood Primary School                   | 2076               |                                   |            |  |                               |                          | 181,314       |                        |                                      | 0            | 22,163    | 1,220,514 |
|                           |                     | Cranford Park Primary School               | 2078               |                                   |            |  |                               |                          | 260,099       |                        |                                      | 0            | 0         | 2,163,235 |
|                           |                     | Ruislip Gardens Primary School             | 2080               |                                   |            |  |                               |                          | 197,434       |                        |                                      | 0            | 4,732     | 1,194,205 |
|                           |                     | Hillingdon Primary School                  | 2081               |                                   |            |  |                               |                          | 195,921       |                        |                                      | 0            | 0         | 1,407,795 |
|                           |                     | Wood End Park Community School             | 2082               |                                   |            |  |                               |                          | 304,318       |                        |                                      | 0            | 0         | 2,540,139 |
|                           |                     | Pinkwell Primary School                    | 2083               |                                   |            |  |                               |                          | 277,978       |                        |                                      | 0            | 0         | 2,436,754 |
|                           |                     | Cherry Lane Primary School                 | 2084               |                                   |            |  |                               |                          | 216,801       |                        |                                      | 0            | 0         | 1,453,559 |
|                           |                     | Bishop Winnington-Ingram CofE Primary Scho | 3300               |                                   |            |  |                               |                          | 161,115       |                        |                                      | 0            | 0         | 1,242,201 |
|                           |                     | Holy Trinity CofE Primary School           | 3302               |                                   |            |  |                               |                          | 170,662       |                        |                                      | 0            | 0         | 753,749   |
|                           |                     | St Matthew's CofE Primary School           | 3306               |                                   |            |  |                               |                          | 202,392       |                        |                                      | 0            | 0         | 1,334,123 |
|                           |                     | Dr Triplett's CofE Primary School          | 3307               |                                   |            |  |                               |                          | 177,227       |                        |                                      | 0            | 3,394     | 1,341,911 |
|                           |                     | St Swithun Wells Catholic Primary School   | 3400               |                                   |            |  |                               |                          | 171,475       |                        |                                      | 0            | 0         | 767,051   |
|                           |                     | Botwell House Catholic Primary School      | 3401               |                                   |            |  |                               |                          | 226,510       |                        |                                      | 0            | 0         | 1,866,281 |
|                           |                     | St Bernadette Catholic Primary School      | 3402               |                                   |            |  |                               |                          | 180,990       |                        |                                      | 0            | 0         | 1,287,757 |
|                           |                     | St Catherine Catholic Primary School       | 3403               |                                   |            |  |                               |                          | 167,014       |                        |                                      | 0            | 8,232     | 785,731   |
|                           |                     | St Mary's Catholic Primary School          | 3404               |                                   |            |  |                               |                          | 176,627       |                        |                                      | 0            | 75,518    | 808,616   |
|                           |                     | Sacred Heart Catholic Primary School       | 3405               |                                   |            |  |                               |                          | 234,504       |                        |                                      | 0            | 0         | 1,490,799 |
|                           |                     | Guru Nanak Sikh Primary School             | 3409               |                                   |            |  |                               |                          | 197,706       |                        |                                      | 0            | 56,721    | 979,820   |

36 Table 3a

# TABLE 3a: FUNDING PERIOD 2 2007-08

# SECTION 52 EDUCATION BUDGET STATEMENT

|         |             | Local     |
|---------|-------------|-----------|
| Year    | 2007-08     | Authority |
|         |             | Name      |
| Contact | Bradley Soo | TEL.      |

|                         |                        | <b>I</b>   |                    | T.                                |            |  |                               |                          |                    |                        |                                      |                          |                    |                 |
|-------------------------|------------------------|--|--------------------|-----------------------------------|------------|--|-------------------------------|--------------------------|--------------------|------------------------|--------------------------------------|--------------------------|--------------------|-----------------|
|                         |                        | Table 3a   |                    |                                   |            |  |                               |                          |                    | Budget adju            | <u>stments</u>                       | ,                        |                    |                 |
|                         |                        | Nursery / Primary / Secondary scho   | ols                | Brand new<br>school factor<br>(b) | PFI Factor | SRP -<br>Physical<br>Disabilities<br>Primary | SRP -<br>Hydrotherapy<br>pool | Nursery<br>School factor | (10)               | Transitional provision | Abatement of<br>Secondary<br>Funding |                          | 410                | (40)            |
|                         |                        | Unit valu  | ie Nursery (£)     |                                   |            |  |                               |                          | Total              |                        |                                      | (4.4)                    | (12)               | (13)            |
|                         |                        |  | ue Primary (£)     |                                   |            |  |                               |                          | School-            |                        |                                      | (11)                     | Minimum<br>Funding | TOTAL<br>BUDGET |
| Place-Led               | Sorting column for     |  | Secondary (£)      | 2,877.70                          | 326,500.00 |  |                               |                          | specific factors   |                        |                                      | Total budget adjustments | Guarantee          | SHARE           |
| or Pupil-Led<br>Funding | Authorities<br>own use | (1) School name  | (2) DfES<br>number | £                                 | £          | £  | £                             | £                        | £                  | £                      | £                                    | £                        | £                  | £               |
|                         |                        | Cowley St Laurence CE Primary School   | 3410               |                                   |            |  |                               |                          | 322,496            |                        |                                      | 0                        | 23,229             | 1,339,084       |
|                         |                        | Oak Farm Infant School   | 5200               |                                   |            |  |                               |                          | 181,451            |                        |                                      | 0                        | 7,842              | 1,070,368       |
|                         |                        | Oak Farm Junior School   | 5201               |                                   |            |  |                               |                          | 140,089            |                        |                                      | 0                        | 5,113              | 1,079,161       |
|                         |                        | Grange Park Junior School  | 5202               |                                   |            |  |                               |                          | 168,655            |                        |                                      | 0                        | 9,861              | 1,027,644       |
|                         |                        | Grange Park Infant School  | 5203               |                                   |            |  |                               |                          | 165,645            |                        |                                      | 0                        | 0                  | 1,109,895       |
|                         |                        | Hillside Infant School   | 5204               |                                   |            |  |                               |                          | 170,552            |                        |                                      | 0                        | 0                  | 726,665         |
|                         |                        | Hillside Junior School   | 5205               |                                   |            |  |                               |                          | 159,126            |                        |                                      | 0                        | 0                  | 764,338         |
|                         |                        | Charville Primary School   | 5206               |                                   |            |  |                               |                          | 202,542            |                        |                                      | 0                        | 0                  | 1,494,271       |
|                         |                        | St Andrew's CofE Primary School  | 5208               |                                   |            |  |                               |                          | 168,570            |                        |                                      | 0                        | 0                  | 730,577         |
|                         |                        | Hayes Park School  | 5211               |                                   |            |  |                               |                          | 223,535            |                        |                                      | 0                        | 0                  | 2,201,855       |
|                         |                        | Primary Total  Middle Deemed Primary   |                    | 0                                 | 0          | 23,750                                       | 30,461                        | 0                        | 12,722,823         | 5,292                  | 0                                    | 5,292                    | 263,246            | 77,766,438      |
|                         |                        |  |                    |                                   |            |  |                               |                          | 0                  |                        |                                      | 0                        |                    | 0               |
|                         |                        | Middle Deemed Primary Total  |                    |                                   |            | С  | 0                             | o                        | 0                  | 0                      | 0                                    | 0                        | 0                  | 0               |
|                         |                        | ,  |                    |                                   |            |  |                               |                          |                    |                        |                                      |                          |                    |                 |
|                         |                        | All Primary Total  |                    |                                   |            | 23,750                                       | 30,461                        | 0                        | 12,722,823         | 5,292                  | 0                                    | 5,292                    | 263,246            | 77,766,438      |
|                         |                        | runung ioi oen primary pupilo willi oen of individually assigned resources in Acad |                    |                                   |            |  |                               |                          |                    |                        |                                      |                          |                    |                 |
|                         | l                      | Secondary  |                    |                                   | 1          | 1  | 1                             | 1                        |                    |                        | <u> </u>                             | Т                        |                    |                 |
|                         |                        | Ruislip High School  | 4023               |                                   |            |  |                               |                          | 670,471            |                        |                                      | 0                        | 0                  | 1,207,865       |
|                         |                        | Bishop Ramsey CofE Voluntary Aided Second  | 4600               |                                   |            |  |                               |                          | 331,905            |                        |                                      | 0                        | 0                  | 5,198,965       |
|                         |                        | Guru Nanak Sikh Voluntary Aided Secondary \$                                       | 4654               | 0                                 |            |  |                               |                          | 414,252            |                        |                                      | 0                        | 0                  | 2,365,267       |
|                         |                        | Bishopshalt School   | 5400               |                                   |            |  |                               |                          | 370,307            |                        |                                      | 0                        | 0                  | 5,645,255       |
|                         |                        | Haydon School  | 5401<br>5402       | 0                                 |            |  |                               |                          | 551,852            |                        |                                      | 0                        | 159,949            | 8,934,102       |
|                         |                        | Vyners School  | 5402               |                                   |            |  |                               |                          | 323,712<br>370,363 |                        |                                      | 0                        | 0                  | 4,853,912       |
|                         |                        | Queensmead School  |                    |                                   |            |  |                               |                          |                    |                        |                                      | 0                        | 0                  | 5,314,468       |
|                         | <u> </u>               | Uxbridge High School   | 5404               | 0                                 | <u> </u>   | l  | <u> </u>                      | l                        | 406,002            |                        |                                      | 0                        | 0                  | 4,906,114       |

37 Table 3a

# TABLE 3a: FUNDING PERIOD 2 2007-08

# SECTION 52 EDUCATION BUDGET STATEMENT

| Year    | 2007-08     | Local<br>Authority |
|---------|-------------|--------------------|
|         |             | Name               |
| Contact | Bradley Soo | TEL.               |

|                           |                     | Table 3a                                |                    |                                   |            |  |                               |                          |           | Budget adju            | etments                              |              |                 |            |
|---------------------------|---------------------|---|--------------------|-----------------------------------|------------|--|-------------------------------|--------------------------|-----------|------------------------|--------------------------------------|--------------|-----------------|------------|
|                           |                     | Nursery / Primary / Secondary scho      | ols                | Brand new<br>school factor<br>(b) | PFI Factor | SRP -<br>Physical<br>Disabilities<br>Primary | SRP -<br>Hydrotherapy<br>pool | Nursery<br>School factor |           | Transitional provision | Abatement of<br>Secondary<br>Funding |              | (12)<br>Minimum | (13)       |
|                           |                     | Unit val                                | ue Nursery (£)     |                                   |            |  |                               |                          | School-   |                        |                                      | (11)         |                 | TOTAL      |
| B                         | Sorting             | Unit val                                | ue Primary (£)     |                                   |            |  |                               |                          | specific  |                        |                                      | Total budget | Funding         | BUDGET     |
| Place-Led<br>or Pupil-Led | column for          | Unit value                              | Secondary (£)      | 2,877.70                          | 326,500.00 |  |                               |                          | factors   |                        |                                      | adjustments  | Guarantee       | SHARE      |
| Funding                   | Authorities own use | (1) School name                         | (2) DfES<br>number | £                                 | £          | £  | £                             | £                        | £         | £                      | £                                    | £            | £               | £          |
|                           |                     | Northwood School                        | 5405               | 0                                 | 0          |  |                               |                          | 335,990   |                        |                                      | 0            | 0               | 4,612,095  |
|                           |                     | Rosedale College                        | 5406               | 0                                 | 0          |  |                               |                          | 342,730   |                        |                                      | 0            | 0               | 3,357,779  |
|                           |                     | Mellow Lane School                      | 5407               | 0                                 | 0          |  |                               |                          | 403,392   |                        |                                      | 0            | 0               | 6,072,380  |
|                           |                     | The Douay Martyrs Catholic School       | 5408               | 0                                 | 0          |  |                               |                          | 370,984   |                        |                                      | 0            | 0               | 5,933,952  |
|                           |                     | Abbotsfield School                      | 5409               | 0                                 | 0          |  |                               |                          | 270,942   |                        |                                      | 0            | 0               | 2,565,046  |
|                           |                     | Swakeleys School                        | 5410               | 0                                 | 0          |  |                               |                          | 327,315   |                        |                                      | 0            | 0               | 4,415,759  |
|                           |                     | Harlington Community School             | 5411               | 0                                 | 0          |  |                               |                          | 426,594   |                        |                                      | 0            | 0               | 5,701,986  |
|                           |                     | Barnhill Community High School          | 5412               | 0                                 | 326,500    |  |                               |                          | 749,693   |                        |                                      | 0            | 104,058         | 6,336,238  |
|                           |                     | Secondary Total                         |                    | 251,799                           | 326,500    | 0  | 0                             | 0                        | 6,666,503 | 0                      | 0                                    | 0            | 264,006         | 77,421,183 |
|                           |                     | Middle Deemed Secondary                 |                    |                                   |            |  | 1                             | <u> </u>                 | 0         |                        | <u> </u>                             | 0            | <u> </u>        | 0          |
|                           |                     |   |                    |                                   |            |  | 1                             | <u> </u>                 | U         |                        | <u> </u>                             | 0            |                 | 0          |
|                           |                     | Middle Deemed Secondary Total           |                    |                                   |            | 0  | 0                             | 0                        | 0         | 0                      | 0                                    | 0            | 0               | 0          |
|                           |                     | All Secondary Total                     |                    | 251,799                           | 326,500    | 0  | 0                             | 0                        | 6,666,503 | 0                      | 0                                    | 0            | 264,006         | 77,421,183 |
|                           |                     | runumy for orin secondary pupils with o |                    |                                   |            |  |                               |                          |           |                        |                                      |              |                 |            |

38 Table 3a

#### **TABLE 3b: FUNDING PERIOD 2 2007-08**

# SECTION 52 EDUCATION BUDGET STATEMENT

#### Table 3b - School level information

| Year                | 2007-08            | Local<br>Authority<br>Name | Hillingdon       | Hillingdon I   |               |               | 312              | Email Addr     | ess    | bsoo@hillin   | gdon.gov.uk   |               |                |                      |
|---------------------|--------------------|----------------------------|------------------|----------------|---------------|---------------|------------------|----------------|--------|---------------|---------------|---------------|----------------|----------------------|
| Contact             | Bradley Soo        | TEL.                       | 01895 277 7      | '25            |               | Version No.   | 1                | Completion     | Date   | 26/03/07      |               |               |                |                      |
|                     | Table 3b           |                            | Place-led fu     | e-led funding  |               |               |                  |                |        |               |               |               |                |                      |
| Sorting             | Special schools    |                            | BES<br>Secondary | SLD<br>Primary | MLD Primary   | MLD Secondary | SLD<br>Secondary | BES<br>Primary |        |               |               |               | (13a)<br>Total | (3a)<br>Total place- |
| column for          |                    | Unit value (£)             | 12,466.45        | 17,350.00      | 11,378.58     | 10,245.82     | 17,357.41        | 14,164.08      |        |               |               |               | places         | led funding          |
| Authorities own use | (1) School name    | (2) DfES<br>number         | <u>Places</u>    | <u>Places</u>  | <u>Places</u> | <u>Places</u> | <u>Places</u>    | <u>Places</u>  | Places | <u>Places</u> | <u>Places</u> | <u>Places</u> |                | £                    |
|                     |                    |                            |                  |                |               |               |                  |                |        |               |               |               |                |                      |
|                     | Chantry School     | 5950                       | 66               |                |               |               |                  |                |        |               |               |               | 66             | 822,786              |
|                     | The Willows School | 7002                       |                  |                |               |               |                  | 38             |        |               |               |               | 38             | 538,235              |
|                     | Meadow High School | 7004                       |                  |                |               | 160           |                  |                |        |               |               |               | 160            | 1,639,332            |
|                     | Hedgewood School   | 7009                       |                  |                | 91            |               |                  |                |        |               |               |               | 91             | 1,035,451            |
|                     | Moorcroft School   | 7010                       |                  |                |               |               | 70               |                |        |               |               |               | 70             | 1,220,226            |
|                     | Grangewood School  | 7012                       |                  | 80             |               |               |                  |                |        |               |               |               | 80             | 1,388,000            |
|                     | Special Total      |                            | 66               | 80             | 91            | 160           | 70               | 38             | 0      | 0             | 0             | 0             | 505            | 6,644,029            |

39 Table 3b

TABLE 3b: FUNDING PERIOD 2 2007-08

# SECTION 52 EDUCATION BUDGET STATEMENT

| Year    | 2007-08     | Local<br>Authority<br>Name |
|---------|-------------|----------------------------|
| Contact | Bradley Soo | TEL.                       |

|                     | Table 3b           |                    | Pupil-led Fu     | <u>nding</u>   |             |                  |                  |                |                      |               | Site-specific    | factors | ,                              |
|---------------------|--------------------|--------------------|------------------|----------------|-------------|------------------|------------------|----------------|----------------------|---------------|------------------|---------|--------------------------------|
| Sorting             | Special schools    |                    | BES<br>Secondary | SLD<br>Primary | MLD Primary | MLD<br>Secondary | SLD<br>Secondary | BES<br>Primary | (4a)<br>Total Pupil- | (7)<br>Social | Hydrotherap<br>y |         | (9)<br>Total Site-<br>specific |
| column for          |                    | Unit value (£)     | 289.61           | 535.78         | 289.61      | 289.61           | 535.78           | 289.61         | led Funding          |               |                  |         | factors                        |
| Authorities own use | (1) School name    | (2) DfES<br>number | £                | £              | £           | £                | £                | £              | £                    | £             | £                | £       | £                              |
|                     |                    |                    |                  |                |             |                  |                  |                |                      |               |                  |         |                                |
|                     | Chantry School     | 5950               | 18,825           |                |             |                  |                  |                | 18,825               | 0             |                  |         | 0                              |
|                     | The Willows School | 7002               |                  |                |             |                  |                  | 8,399          | 8,399                | 0             |                  |         | 0                              |
|                     | Meadow High School | 7004               |                  |                |             | 44,600           |                  |                | 44,600               | 0             |                  |         | 0                              |
|                     | Hedgewood School   | 7009               |                  |                | 26,355      |                  |                  |                | 26,355               | 0             |                  |         | 0                              |
|                     | Moorcroft School   | 7010               |                  |                |             |                  | 34,290           |                | 34,290               | 0             | 13,277           |         | 13,277                         |
|                     | Grangewood School  | 7012               |                  | 35,629         |             |                  |                  |                | 35,629               | 0             |                  |         | 0                              |
|                     | ·                  | -                  |                  |                |             |                  |                  |                |                      |               |                  |         |                                |
|                     | Special Total      |                    | 18,825           | 35,629         | 26,355      | 44,600           | 34,290           | 8,399          | 168,097              | 0             | 13,277           | 0       | 13,277                         |

40 Table 3b

TABLE 3b: FUNDING PERIOD 2 2007-08

# SECTION 52 EDUCATION BUDGET STATEMENT

| Year    | 2007-08     | Local<br>Authority<br>Name |
|---------|-------------|----------------------------|
| Contact | Bradley Soo | TEL.                       |

|                     | Table 3b           |                    | School-spec | ific factors |        | I                     |           |              |         |                       |                                      | Budget adju            | stments                               |                            |                         |
|---------------------|--------------------|--------------------|-------------|--------------|--------|-----------------------|-----------|--------------|---------|-----------------------|--------------------------------------|------------------------|---------------------------------------|----------------------------|-------------------------|
| Sorting             | Special schools    |                    | Therapists  | Fixed        | FSM    | Work related learning | Outreach  | Home Tuition | Ex - GM | Teachers<br>Pay Grant | (10)<br>Total<br>School-<br>specific | Transitional provision | (11)<br>Total<br>budget<br>adjustment | (12)<br>Minimum<br>Funding | (13)<br>TOTAL<br>BUDGET |
| column for          |                    | Unit value (£)     | 28,487.46   | 139,913.96   | 1.81   | 387.51                | 20,000.00 | 20,000.00    | 22.91   |                       | factors                              |                        | S                                     | Guarantee                  | SHARE                   |
| Authorities own use | (1) School name    | (2) DfES<br>number | £           | £            | £      | £                     | £         | £            | £       | £                     | £                                    | £                      | £                                     | £                          | £                       |
|                     |                    |                    |             |              |        |                       |           |              |         |                       |                                      |                        |                                       |                            |                         |
|                     | Chantry School     | 5950               |             | 139,914      | 17,521 | 10,075                | 20,000    |              | 1,512   | 17,177                | 206,199                              |                        | 0                                     | 0                          | 1,047,809               |
|                     | The Willows School | 7002               |             | 139,914      | 2,646  |                       |           |              |         | 9,215                 | 151,775                              |                        | 0                                     | 385                        | 698,794                 |
|                     | Meadow High School | 7004               |             | 139,914      | 5,198  | 20,926                |           |              |         | 34,631                | 200,669                              |                        | 0                                     | 11,584                     | 1,896,185               |
|                     | Hedgewood School   | 7009               |             | 139,914      | 6,033  |                       | 20,000    |              |         | 21,732                | 187,678                              |                        | 0                                     | 0                          | 1,249,484               |
|                     | Moorcroft School   | 7010               | 28,487      | 139,914      | 9,765  | 6,588                 |           |              |         | 22,497                | 207,251                              |                        | 0                                     | 0                          | 1,475,043               |
|                     | Grangewood School  | 7012               | 56,975      | 139,914      | 5,761  |                       | 20,000    | 20,000       |         | 29,255                | 271,905                              |                        | 0                                     | 1,527                      | 1,697,062               |
|                     |                    |                    |             | •            |        | •                     |           | •            |         |                       | •                                    | •                      |                                       |                            |                         |
|                     | Special Total      |                    | 85,462      | 839,484      | 46,924 | 37,588                | 60,000    | 20,000       | 1,512   | 134,506               | 1,225,477                            | 0                      | 0                                     | 13,497                     | 8,064,377               |

41 Table 3b

# S52 EDUCATION BUDGET STATEMENT

Table 4: Funding Factors

| Year    | 2007-08     | Local Authority<br>Name | Hillingdon    | LEA No      | 312 | Email Address   | bsoo@hillingdon.gov.uk |
|---------|-------------|-------------------------|---------------|-------------|-----|-----------------|------------------------|
| Contact | Bradley Soo | Tel.                    | 01895 277 725 | Version No. | 1   | Completion Date | 27/03/2007             |

#### Nursery, Primary and Secondary Schools (1)

Supply Method of pupil count, count dates and worked example(s) where appropriate:

% of Nursery,

PRE-SCHOOL PLACE-LED FUNDING TREATED AS PUPIL-LED (NUF

Nursery 3 year olds Nursery 4 year olds

5.039.658

Method and worked example(s) where appropriate

Based on planned places for the financial year. If there is a change in September, it would be based on 5/12ths planned for April and 7/12ths planned for September.

KS 1 ALTERNATIVE FUNDING ROUTES FROM 1/9/03 (i.e. not by AWPU) (8)

Class-based

Ghost funding

Method and worked example(s) where appropriate:

Based on number of points, where an average class size for a yeargroup of less than 27 would attract 0.5 points and less than 23 would attract 1 point. Pupil numbers are taken as September 2006 (1/3rd) for Reception and January 2007 (2/3rds) for Reception plus Years 1 and 2. Example:

| (2/6/46) for recognist place reare raine 2: Example: |        |            |        |  |
|--|--------|------------|--------|--|
| Yeargroup  | Pupils | Proportion | Points |  |
| Reception (Sept)                                     | 26     | 0.33       | 0.17   |  |
| Reception (Jan)                                      | 60     | 0.67       | 0.00   |  |
| Year 1 (Jan)   | 44     | 1.00       | 1.00   |  |
| Year 2 (Jan)   | 53     | 1.00       | 0.50   |  |
| Total  |        |            | 1.67   |  |
|  |        |            |        |  |

AGE-WEIGHTED FUNDING (9) Age group (pupils' ages as at 31st August 2007) Key Stage School Year

| - | Nursery   |    |      |          |
|---|-----------|----|------|----------|
| - | Reception | 4  | 1.07 | 2,567.79 |
| 1 | 1         | 5  | 1.01 | 2,422.14 |
|   | 2         | 6  | 1.01 | 2,422.14 |
| 2 | 3         | 7  | 1    | 2,398.16 |
|   | 4         | 8  | 1    | 2,398.16 |
|   | 5         | 9  | 1    | 2,398.16 |
|   | 6         | 10 | 1    | 2,398.16 |
| 3 | 7         | 11 | 1.37 | 3,275.82 |
|   | 8         | 12 | 1.37 | 3,275.82 |
|   | 9         | 13 | 1.37 | 3,275.82 |
| 4 | 10        | 14 | 1.6  | 3,832.71 |
|   | 11        | 15 | 1.6  | 3,832.71 |

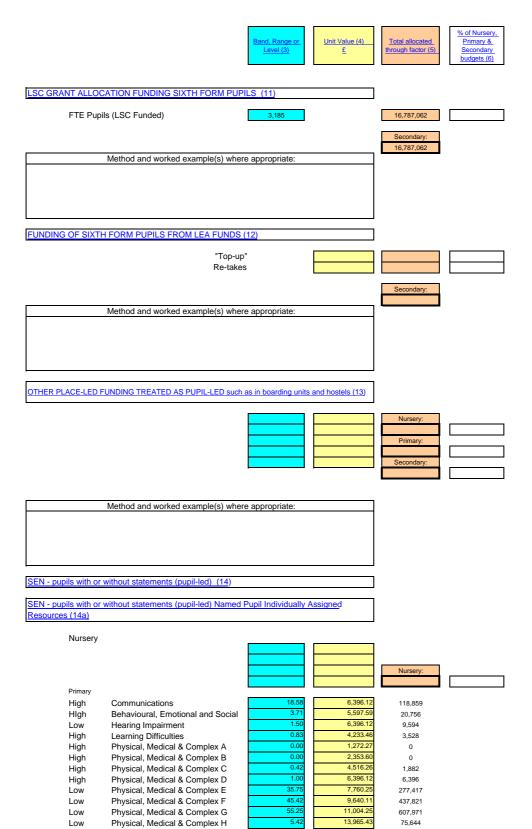
|--|

51.539.987.78

Pupil numbers (10a)

Method and worked example(s) where appropriate

All pupils from Reception - Yr 11 are FTE pupils taken from the January pupil count preceeding the start of the financial year in accordance with the new school funding arrangements, with no more in year adjustments.



Specific Learning Difficulties

Visual Impairment

Nil resources

SRP pupils

High

Low

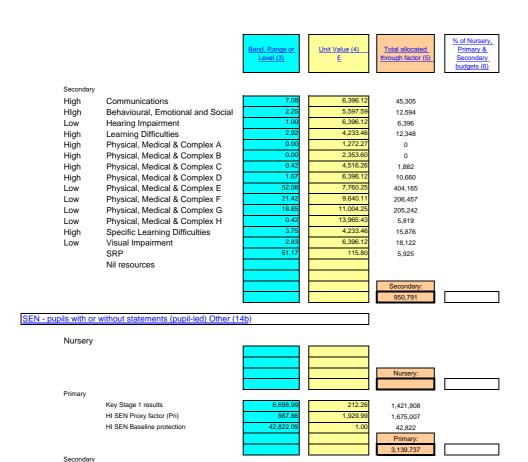
0

6,396

7,479

6,396.12

115.80



793,653

1.428.215

569

3,858.4

#### Method and worked example(s) where appropriate:

 a) KS1 results based on the number of pupils attaining level 2C or less for reading in the last 4 years. Primary only.

NFER Reading Test

HI SEN Proxy factor (Sec)

HI SEN Baseline protection

- NFER reading test based on a fixed amount per point: 1 point for scores 78-85,
   2 points for 71-77; and 3 points for 70 or less. Secondary only.
- c) Hi SEN Proxy (Pri): A weighted points score based on whether Hillingdon resident pupils have English as a Foreign Language, are in a low social deprivation category and if they achieved level 1 or lower at Key Stage 1 Maths. Nursery and infant score extrapolated from junior score.
- Hi SEN Proxy (Sec): A weighted points score based on whether Hillingdon resident pupils have English as a Foreign Language, are in a low social deprivation category and if they achieved level 2 or lower at Key Stage 2 English.
- Baseline adjustment. If primary allocations are less than a 5% increase or if secondary allocations are less than a 4% increase (or lower than half the value of actual numbers of otherwise unfunded high incidence statements at Jan 06 multiplied by 1.4286.

SEN - pupils with or without statements (place-led treated as pupil-led) Named Pupil Individually Assigned Resources (15a) Nursery Physically Disabled infant (A) 144,800 Physically Disabled junior (B) 10,843.18 173,491 Hearing impaired (D) 12,186.32 109,677 Learning difficulties infant (F) 12,147.8 97,183 Language (K) 15.038.8 360,932 14.153.6 Autistic Spectrum Disorders (L) 169.844 8.806.6 Nursery assessment (N) 26,420 Physical Disabled (C) 84,983 Specific Learning Diffs >12 (J) 80,987 Hearing impared (H) 10,831.75 173,308 Language (M) 13,098.5 314,365 Autistic Spectrum Disorders (O) 13,631.4 163,577 SEN - pupils with or without statements (place-led treated as pupil-led) Other (15b) Nursery Primary Method and worked example(s) where appropriate: An equal amount per place in each SRP SOCIAL DEPRIVATION FACTORS (16) Nursery Primary Turnover 360,332 Free School 1,590,510 Secondary Unauthorised absence 157,733 Free School Meal eligibility 733.3 451,027 1.180.9 Looked After Children 112,667 Method and worked example(s) where appropriate Turnover based on non-standard admissions in excess of 7% for primary schools. a) b) Free school meals eligibility distributed on the basis of 10% threshold for primary schools and 18.9% for secondary schools. Unauthorised absence based on the proportion without any threshold. c) Looked after children based on an equal amount per child.

% of Nursery, Primary &

Unit Value (4)

Total allocated through factor (5)



Unit Value (4)

Total allocated through factor (5)

% of Nursery,
Primary &
Secondary

# SEN - NON-STATEMENTED (non pupil-led) SPECIAL EDUCATIONAL NEEDS (17) Nursery Secondary Method and worked example(s) where appropriate SITE SPECIFIC FORMULA FACTORS (18) Nursery Air conditioning 35,500 Secondary Split site 289,051 Method and worked example(s) where appropriate Air conditioning. An equal amount per square metre for schools south of the M4 motorway where air conditioning has been installed to reduce aircraft noise and to schools where it has been installed as an original design feature because of the absence of adequate alternative means of ventilation. Square metres only include those covered by air conditioning. Primary only. Split site. An equal amount per point. 1 point for a split site where one third of the accommodation is separated from the school by a public road. 2 points if the distance between the two sites is greater than 1 km. Secondary only

Band, Range or Level (3) Unit Value (4) £ Total allocated through factor (5)

% of Nursery,
Primary &
Secondary
budgets (6)

#### SCHOOL SPECIFIC FORMULA FACTORS (19)

| Nursery   |                              |            |            |            |
|-----------|------------------------------|------------|------------|------------|
|           | 60 place nursery             | 1.00       | 26,075.00  | 26,075     |
|           | Nursery school factor        | 1.00       | 90,912.00  | 90,912     |
|           | Teachers Pay Grant           | 66.00      | 111.12     | 7,334      |
|           |                              |            |            | Nursery:   |
|           |                              |            |            | 124,321    |
| Primary   |                              |            |            |            |
|           | Nursery                      |            |            |            |
|           | No nursery                   | 14.00      | 0.00       | 0          |
|           | 15 place                     | 4.00       | 33,263.65  | 133,055    |
|           | 20 place                     | 9.00       | 24,893.14  | 224,038    |
|           | 25 place                     | 6.00       | 16,520.54  | 99,123     |
|           | 30 place                     | 4.00       | 8,150.03   | 32,600     |
|           | 35 place                     | 10.00      | 19,251.43  | 192,514    |
|           | 40 place                     | 4.00       | 10,881.95  | 43,528     |
|           | 2x20 place                   | 0.00       | 49,786.27  | 0          |
|           | 45 place                     | 9.00       | 31,714.64  | 285,432    |
|           | 50 place                     | 1.00       | 33,042.12  | 33,042     |
|           | 60 place                     | 4.00       | 26,075.01  | 104,300    |
|           | 65 place                     | 0.00       | 27,400.42  | 0          |
|           | Foundation / VA Factor       | 7,301.19   | 7.54       | 55,051     |
|           |                              | 3,011.69   | 8.13       | 24.485     |
|           | Ex-GM School Library Service | 65.75      | 115,377.33 | ,          |
|           | Fixed factor                 | 99.40      | 3,791.00   | 7,586,038  |
|           | NQTs                         |            | 3,791.00   | 376,825    |
|           | Free School Meals            | 546,747.51 |            | 989,613    |
|           | Small School                 | 211.00     | 529.39     | 111,702    |
|           | Rent and Rates               | 941,413.73 | 1.00       | 941,414    |
|           | Expanding schools factor     | 48.42      | 2,398.16   | 116,119    |
|           | Teachers Pay Grant SRP       | 22,716.00  | 58.10      | 1,319,731  |
|           | PD Primary                   | 2.00       | 11,875.00  | 23,750     |
|           | Hydrotherapy pool            | 1.00       | 30,461.00  | 30,461     |
|           |                              |            |            | Primary:   |
|           |                              |            |            | 12,722,821 |
| Secondary |                              |            |            | •          |
|           | Rates payable (Community)    | 1,371.00   | 1.00       | 1,371      |
|           | Fixed factor                 | 16.00      | 139,930.31 | 2,238,885  |
|           | Small school                 | 789.00     | 398.18     | 314,161    |
|           | Brand new school (a)         | 1.00       | 87,000.00  | 87,000     |
|           | Brand new school (b)         | 87.50      | 2,877.70   | 251,799    |
|           | PFI Factor                   | 1.00       | 326,500.00 | 326,500    |
|           | Free School Meals            | 2,490.00   | 343.90     | 856,311    |
|           | Foundation / VA Factor       | 13,761.00  | 6.73       | 92,627     |
|           | NQTs                         | 129.60     | 3,792.40   | 491,495    |
|           | Expanding schools factor     | 66.50      | 3,275.82   | 217,842    |
|           | Teachers Pay Grant           | 13,911.00  | 102.95     | 1,432,152  |
|           | Teachers Pay Grant (post-16) | 3,185.00   | 111.89     | 356,360    |
|           |                              |            |            | 0          |
|           |                              |            |            | Secondary: |
|           |                              |            |            | 6,666,503  |

| Method and worked | example(s) | where | appropriate: |
|-------------------|------------|-------|--------------|
|                   |            |       |              |

- A lump sum per school for each primary school, dependent on their designated size of nursery.
- Foundation / VA factor. An equal amount per pupil at such schools.
- Ex-GM School Library Service. An equal amount per pupil at such schools (Primary)
- Lump sums. An equal amount per primary school and a different equal amount per secondary school.
- NQTs. An equal amount per full-time equivalent NQT employed by each school on School Census day January 2007.
- Free School Meals. For primary schools only, estimated FSM take-up for 2007/08, based on actual numbers taken on School Census day January 2007, adjusted for over or under estimates for 2005. An equal amount per estimated FSM.
- g) An equal amount per place short of the threshold for primary (200 non-nursery places) and for secondary (600 places). Different amounts for each sector.
- n) Rent and rates (primary). Estimated rates payable, adjusted for over or under estimates for 2006/07. This will include rents for schoolkeeper houses where the property belongs to the Housing Services Group and is used as a service tenancy.
- Rates payable (community) (secondary). For county and community schools only. Based on 80% of the rateable value prevailing on the School Census day January 2007. Any element covered by third party contributions (eg dual use) will not be included.
- Expanding Schools Factor. To take account of circumstances where schools are obliged to expand (where published statutory proposals to expand have been agreed) Funding to be based on the KS2 unit value (primary) and KS3 unit value (secondary) multiplied by the lowest of:

Band, Range or Level (3)

Unit Value (4)

Total allocated through factor (5)

% of Nursery,
Primary &
Secondary
budgets (6)

| <ol> <li>The number of extra pupils planned for the admission year, multiplied by the</li> </ol> | ١E |
|--|----|
| proportion of the year.  |    |

- 2) The new admission number less the number on roll in the January count preceding the financial year in last statutory yeargroup for pupils in the school.
- 3) In a second or subsequent year of an expansion, the number of pupils admitted for the admission year (as at the January count immediately preceding the financial year (and September in the case of reception pupils)) compared to the previous admission number, multiplied by the proportion of the year.
- k) Brand new school factor (a). To recognise the need for a start up grant for books & materials that new schools will have. Based on a 45% increase since Barnhill opened in 1999. Applicable for 5 years with effect from 2006/07.
- Brand new school factor (b). To recognise the diseconomies of scale for schools that have fewer than 600 pupils. Funding rate to be based on the difference between the KS3 unit value and the secondary small schools unit value.
- m) SRP PD Primary: an equal amount per school
- Hydrotherapy pool: an amount for each school with a hydrotherapy pool agreed by the LA as part of the design of the school.
- Teachers Pay Grant. Transitional factor to mainstream teachers pay grant.
   Funding based on:

2006/07 - 1/3rd AWPU + 2/3rd 2005/06 Levels

2007/08 - 2/3rd AWPU + 1/3rd 2005/06 Levels

2008/09 - 100% AWPU.

p) Teachers Pay Grant (post-16). Transitional factor to mainstream teachers pay grant. Funding based on:

2006/07 - 1/3rd post-16 pupils + 2/3rd 2005/06 Levels

2007/08 - 2/3rd post-16 pupils + 1/3rd 2005/06 Levels

2008/09 - 100% post-16 pupils

 PFI Factor. Charges relating to the service element and school fund element of the PFI contract. Approx. £337k per year until 2024.

# BUDGET ADJUSTMENTS (20)

TRANSITIONAL PROVISION (21)

Nursery:
Primary:
5,292
Secondary:

#### Method and worked example(s) where appropriate

SRP funding was excluded from the MFG calculations on the proviso that schools were still protected and 4% increases were guaranteed. These allocations reflect that.

ABATEMENT OF Secondary (11-16) FUNDING arising from operation of the LEA's formula

Secondary:

Method and worked example(s) where appropriate:

MINIMUM FUNDING GUARANTEE (23)

Primary:
263,246
Secondary:
264,006

Method and worked example(s) where appropriate:

In accordance with DFES requirements / regulations.


#### TOTAL FUNDS AVAILABLE TO MAINSTREAM SCHOOLS (24)

Nursery: 311,080 Primary: 77,766,436 Secondary: 77,500,619

311,081

77,766,438

77,500,621



Method and worked example(s) where appropriate:

Unit Value (4)

through factor (5

Primary &

#### SCHOOL SPECIFIC FORMULA FACTORS (30)

Therapists Fixed Free school meals Work related learning Outreach Home Tuition Ex - GM Teachers Pay Grant

39,913.9 20,000.0 20,000.0 1,677.76

85,462 839,484 46.924 37,588 60,000 20,000 1,512 134,506

#### Method and worked example(s) where appropriate:

- a) Therapists: An equal amount per point: 2 points for primary SLD, 1 point for secondary SLD
- b) Fixed: An equal amount per school.
  c) Free School Meals: An amount per meal, based on an estimate of the numbers for 2007/08, adjusted for over- or under-estimates from 2006.
- d) Work Related Learning: An amount per KS4 pupil.
- e) Outreach: An allocation dependent on actual agreed provision by the school. Based on a points score: 1 point to each participating school.
- f) Home tuition: An allocation dependent on actual agreed provision by the school. Based on a points score: 1 point to each participating school.
- g) Foundation: An amount per pupil for Foundation special schools.
  h) Teachers Pay Grant. Transitional factor to mainstream teachers pay grant.

Funding based on:

2006/07 - 1/3rd Weighted Teacher Banding + 2/3rd 2005/06 Levels 2007/08 - 2/3rd Weighted Teacher Banding + 1/3rd 2005/06 Levels

2008/09 - 100% Weighted Teacher Banding.

BUDGET ADJUSTMENTS e.g. transitional provision (31)

Method and worked example(s) where appropriate:

MINIMUM FUNDING GUARANTEE (32)

Method and worked example(s) where appropriate:

In accordance with DFES requirements / regulations.

TOTAL FUNDS AVAILABLE TO SPECIAL SCHOOLS (33)

TOTAL FUNDS AVAILABLE TO ALL SCHOOLS (34)

163,642,514